

NATIONAL AERONAUTICS AND SPACE ADMINISTRATION

# D2-117017-7

.

# FLIGHT EVALUATION REPORT - APOLLO 10 MISSION

### CONTENTS

١

THE A CONTRACTORING PARTY TO A THE A THE A THE A THE ADDA THE BASES IN

SECTION		PAGE NO.
-	ILLUSTRATIONS	ii
	ABSTRACT	iv
1.0	INTRODUCTION	
	1.1 CARRY-OVER ANOMALIES FOR SUBSEQUENT FLIGHT READINESS REVIEWS	1
	1.2 MISSION SUMMARY	2
	1.3 APOLLO PROGRAM IMPACT	7
	1.4 SUMMARY OF MISSION ACCOMPLISHMENT	8
2.0	ANOMALY LISTING	15
	2.1 LAUNCH VEHICLE (MSFC) ANOMALIES	17
	2.2 SPACECRAFT (MSC) ANOMALIES	31
	2.3 GROUND SUPPORT (KSC) ANOMALIES	120
3.0	REFERENCES	121

i

-3-4

### ILLUSTRATIONS

FIGURE		PAGES
2.1.1-1	RTG COOLING DUCT/NOZZLE INSTALLATION	18
2.1.1-2	IU AIR/GN <sub>2</sub> PURGE DUCT DETAILS	19
2.1.2-1	S-IVB SECOND BURN LONGITUDINAL AND LATERAL OSCIL-	
	LATIONS	21
2.1.2-2	APOLLO 10 (AS-505) AND APOLLO 8 (AS-503) SECOND	
	BURN VIBRATION COMPARISON	22
2.1.3-2	PRESSURE COMPENSATOR ASSEMBLY	25
2.1.3-1	S-IVB HYDRAULIC SYSTEM	26
2.1.4-1	S-IVB APS HELIUM BOTTLE MASS	30
2.2.1-1	CM RCS SCHEMATIC	32
2.2.2-1	CM RCS OXIDIZER SUPPLY	34
2.2.3-1	PRIMARY WATER GLYCOL EVAPORATOR CONTROL	36
2.2.3-2	WATER CONTROL CIRCUIT	37
2.2.4-1	WATER/GAS SEPARATION BAG	39
2.2.4-2	WATER/GAS SEPARATION MEMBRANE	40
2.2.5-1	WATER GUN	42
2.2.6-1	FORWARD HATCH THERMAL COATING	44
2.2.7-1	TUNNEL VENT SYSTEM	46
2.2.9-1	RENDEZVOUS RADAR TRANSPONDER CONTROL CIRCUITRY	49
2.2.10-1	MAGAZINE INTERLOCK SWITCH	51
2.2.11-1	POWER VARIATIONS AT PUMP FAILURE	54
2.2.12-1	TYPICAL FUEL CELL 2 BEHAVIOR AFTER FUEL CELL	
	1 REMOVED	56
2.2.13-1	HYDROGEN PRESSURED DURING APPARENT FAILURE OF	
	AUTOMATIC PRESSURE CONTROL	58
2.2.13-2	HYDROGEN TANK PRESSURE CONTROL	59
2.2.14-1	FLOW RATE AND PRESSURE AFTER PURGE	61
2.2.14-2	FUEL CELL HYDROGEN SYSTEM	62
2.2.15-1	LAMP ASSEMBLY	64
2.2.17-1	VHF RECOVERY BEACON ANTENNA DEPLOYED	67
2.2.18-1	CHARGE HOLDER RETENTION	70

١

٠.

ii

٠

and and a second and a second manager of an address of the second developed analysis and the second developed and the second d

, **~** 

### ILLUSTRATIONS (CONT'D)

.

### FIGURE

- .

-

-

.

~

2.2.20-1	STABILIZER USAGE	73
2.2.21-1	STABILIZATION AND CONTROL SYSTEM	76
2.2.23-1	DIGITAL EVENT TIMER	79
2.2.25-1	WATER/GAS SEPARATION MEMBRANE	82
2.2.28-1		
	CHAMBER SWITCH	88
2.2.28-2	CASK TEMPERATURE	89
2.2.30-1	SIGNAL STRENGTH FROM STEERABLE ANTENNA	92
2.2.31-1	GIMBAL DRIVE ACTUATOR OPERATION	94
2.2.31-2	DESCENT ENGINE TRIM CONTROL	95
2.2.33-1	ATTITUDE EXCURSIONS	100
2.2.33-2	MODE CONTROL SWITCH OPERATION	. 101
2.2.33-3	LUNAR MODULE GUIDANCE SWITCH LOCATIONS	102
2.2.34-1	OFTICS RETICLE DIMMER	105
2.2.34-2	ALIGNMENT OPTICAL TELESCOPE	106
2.2.36-1	MEASURED CABIN PRESSURE DURING JETTISON	110
2.2.36-2	PRESSURES AND VENT AREAS DURING SEPARATION	
	SEQUENCE	111
2.2.36-3	LUNAR MODULE HATCH LATCH	112
2.2.37-1	FAILURE OF 70-MM CAMERA	114
2.2.37-2	MAGAZINE INSTALLATION IN 16-MM CAMERAS	115

- - - - - - - -

`

iii

#### ABSTRACT

.

4

•,

THIS DOCUMENT IS THE FINAL FLIGHT EVALUATION REPORT FOR THE APOLLO 10 MISSION. IT INCLUDES DATA FROM THE NASA CENTER 5-DAY, 30-DAY AND 60-DAY REPORTS, AND THE APOLLO 11 FLIGHT READINESS REVIEW. THE REPORT INCLUDES A SUMMARY OF THE MISSION, A SUMMARY OF MISSION ACCOMPLISHMENTS, AND THE ANOMALIES ENCOUNTERED DURING THE MISSION. THE ANOMALIES ARE LISTED IN A SEPARATE SEC-TION ACCORDING TO LAUNCH VEHICLE SPACECRAFT, AND GROUND SYSTEMS.

THIS DOCUMENT HAS BEEN PREPARED BY THE BOEING COMPANY WDC/TIE UNDER NASA/APO MAT-1 TECHNICAL DIRECTION; CONTRACT NASW-1650, TASK NO. 10.0.

KEY WORDS

ANOMALY

APOLLO 10

FLIGHT EVALUATION

MISSION REPORT

iv

1.0 INTRODUCTION

Mail . . . .

APOLLO 10 WAS THE THIRD MANNED SATURN V FLIGHT, THE SECOND FLIGHT OF A MANNED LUNAR MODULE, AND THE FIRST MISSION TO OPERATE THE COMPLETE APOLLO SPACECRAFT AROUND THE MOON. THIS MISSION PROVIDED ADDITIONAL OPERATIONAL EXPERIENCE FOR THE CREW, SPACE VEHICLE, AND MISSION-ORIENTED FACILITIES DURING A SIMULATED LUNAR LANDING MISSION.

APOLLO 10 (SA-505/CS-106/LM-4) WAS AN "F" TYPE MISSION DESIGNED TO DUPLICATE CONDITIONS OF THE LUNAR LANDING MISSION (APOLLO 11) AS CLOSELY AS POSSIBLE WITHOUT ACTUALLY LANDING.

1.1 CARRY-OVER ANOMALIES FOR SUBSEQUENT FLIGHT READINESS REVIEWS

FAILURE OF IU AIR/GN, PURGE DUCT (PG 17)

TWO RETAINING SPRINGS ON TUNNEL CHARGE (PG 68) HOLDER RING DID NOT CAPTURE

DROP IN SIGNAL STRENGTH ON S-BAND STEERABLE ANTENNA (PG 91)

LARGE LM ATTITUDE EXCURSIONS DURING STAGING (PG 97)

#### 1.2 MISSION SUMMARY

#### FIRST PERIOD

-----

THE APOLLO 10 WAS SUCCESSFULLY LAUNCHED FROM LAUNCH COMPLEX 39A AT KENNEDY SPACE CENTER, FLORIDA ON MAY 18, 1969 AT 12:49 P.M. EDT, WITH NO UNSCHEDULED HOLDS. THE CREW WAS COM-POSED OF LT. COL. THOMAS STAFFORD, CDMR. JOHN YOUNG AND CDMR. EUGENE CERNAN. THE LAUNCH VEHICLE PERFORMED SATISFACTORILY, ACHIEVING AN EARTH PARKING ORBIT OF 102.6 x 99.6 NAUTICAL MILES (NM) AT 00:11:52.8 (HRS:MIN:SEC) GET (GROUND ELAPSED TIME). TRANSLUNAR INJECTION (PRE-TLI) CHECKOUT WAS CONDUCTED AS PLANNED. THE TLI BURN LASTED 5 MINUTES 43 SECONDS WITH ALL SYSTEMS OPERATING SATISFACTORILY AND ALL END CONDITIONS BEING NOMINAL FOR THE TRANSLUNAR COAST, FREE RETURN CIRCUMLUNAR TRAJECTORY.

AFTER CSM SEPARATION FROM THE LM/SLA/IU/S-IVB AT 3:02:51 (HRS:MIN:SEC) GET, CSM TRANSPOSITION AND DOCKING WERE COMPLETED BY 3:17 GET. EXCELLENT QUALITY COLOR TELEVISION COVERAGE OF THE DOCKING SEQUENCES WAS TRANSMITTED TO THE GOLDSTONE TRACKING STATION AND WAS SEEN ON WORLD-WIDE COMMERCIAL TELEVISION. EJECTION OF THE CSM/LM FROM THE S-IVB WAS SUCCESSFULLY ACCOMPLISHED AT 3:56:24 GET, AND A 2.5-SECOND SERVICE PROPULSION SYSTEM (SPS) EVASIVE MANEUVER WAS PERFORMED AS PLANNED AT 4:39:09.8 GET.

ALL LAUNCH VEHICLE SAFING ACTIVITIES AND THE S-IVB LIQUID OXYGEN AND LIQUID HYDROGEN LEAD TEMPERATURE MEASUREMENT EXPERIMENTS WERE PERFORMED SUCCESSFULLY AS SCHEDULED. THE SUBSEQUENT PROPELLANT DUMP WAS SUCCESSFUL AND SUFFICIENT IMPULSE WAS PROVIDED TO THE S-IVB FOR A "SLINGSHOT" MANEUVER TO EARTH ESCAPE VELOCITY. AUGMENTATION OF THIS IMPULSE BY THE S-IVB AUXILIARY PROPULSION SYSTEM ULLAGE ENGINE BURN WAS TERMINATED BY GROUND COMMAND IMMEDIATELY AFTER IGNITION. THE CLOSEST APPROACH OF THE S-IVB TO THE MOON WAS 1752 NM AT 78:54 GET.

#### SECOND PERIOD

MIDCOURSE CORRECTION BURN NUMBER 1 (MCC-1), ORIGINALLY PLANNED AT 11:30 GET AS A 47 FOOT-PER-SECOND (FPS) SPS MANEUVER, WAS NOT CONDUCTED. MIDCOURSE CORRECTION MANEUVER NUMBER 2 (MCC-2) WAS PERFORMED AT 26:32:56.8 GET BY A 6.7-SECOND FIRING OF THE SPS RESULTING IN A VELOCITY CHANGE OF 48.9 FPS (48.7 FPS PLANNED). ALL PARAMETERS APPEARED NOMINAL AND THE RESULTING PERICYNTHION WAS 60.9 NM. CONSEQUENTLY, MIDCOURSE CORRECTION MANEUVERS NUMBERS 3 AND 4 WERE NOT REQUIRED. BECAUSE OF THE CHANGE IN PLANNED MIDCOURSE EVENTS, ALL LUNAR EVENTS WERE ACCOMPLISHED APPROXIMATELY TWELVE MINUTES AHEAD OF SCHEDULE. FIVE COLOR TV TRANSMISSIONS TOTALING 72 MINUTES WERE MADE DURING TRANSLUNAR COAST. THE LUNAR ORBIT INSERTION MANEUVER (LOI-1) WAS PLANNED IN REAL TIME FOR 75:55:54 GET AND WAS ACCOMPLISHED ON SCHEDULE. THE SPS ENGINE BURNED FOR 356 SECONDS RESULTING IN AN INITIAL OFBIT OF 170.6 BY 60.2 NM. THIS COMPARES VERY WELL WITH THE PRELAUNCH-PLANNED ORBIT OF 170 BY 60 NM, AND THE REAL-TIME-PLANNED ORBIT OF 170.7 BY 59.7 NM. THE SPS BURN DATA APPEARED TO BE NOMINAL, WITH FUEL TANK PRESSURE AND OXIDIZER INTERFACE PRESSURE SLIGHTLY ON THE HIGH SIDE OF NOMINAL, BUT WELL WITHIN EXPECTED TOLERANCE.

THE LUNAR ORBIT CIRCULARIZATION MANEUVER, LOI-2, WAS PLANNED IN REAL TIME FOR 80:25:07 GET AND WAS ALSO ACCOMPLISHED ON SCHEDULE. THE SPS ENGINE BURNED FOR 14 SECONDS RESULT-ING IN AN INITIAL OFBIT OF 61.9 BY 59.2 NM. THIS COMPARES WELL WITH THE PRELAUNCH-PLANNED ORBIT OF 60 BY 60 NM AND THE REAL-TIME-PLANNED ORBIT OF 60.1 BY 60.1 NM. ALL SPS PARAMETERS WERE NOMINAL.

A 29-MINUTE SCHEDULED COLOR TELEVISION TRANSMISSION OF THE LUNAR SURFACE WAS CONDUCTED AT 80:45 GET (21:34 EDT, 21 MAY). LUNAR LANDMARK TRACKING ON TWO TARGETS WAS ACCOMPLISHED AND INDICATIONS ARE THAT THESE LANDMARKS WERE WELL SPACED AND OF GOOD QUALITY.

THE LUNAR MODULE PILOT TRANSFERRED TO THE LM AT 81:55 GET FOR ABOUT TWO HOURS OF SCHEDULED "HOUSEKEEPING" ACTIVITIES AND SOME LM COMMUNICATIONS TESTS. THE TESTS WERE TERMINATED AFTER THE LM RELAY COMMUNICATIONS TESTS BECAUSE OF TIME LIMITATIONS. RESULTS OF THE COMPLETED TESTS WERE EXCELLENT AND THOSE TESTS REMAINING WERE CONDUCTED AT A LATER TIME IN THE MISSION.

#### THIRD PERIOD

THE COMMANDER AND LUNAR MODULE PILOT ENTERED THE LM AT 95:02 GET AND PERFORMED THE PRE-PLANNED CHECKS OF ALL SYSTEMS. THE RENDEZVOUS EXERCISE WAS BEGUN ON TIME WITH UNDOCKING AT 98:22 GET. THE SERVICE MODULE REACTION CONTROL SYSTEM (SM RCS) WAS USED TO SEPARATE THE CSM ABOUT 30 FEET FROM THE LM. SUBSEQUENTLY THE LM LANDING GEAR WAS DEPLOYED. STATIONKEEPING WAS INITIATED AT THIS POINT WHILE THE COMMAND MODULE PILOT IN THE CSM VISUALLY INSPECTED THE LM. THE SM RCS WAS THEN USED TO PERFORM THE SEPARATION MANEUVER DIRECTED RADIALLY DOWNWARD TOWARD THE MOON'S CENTER. THIS MANEUVER PROVIDED AN LM/CSM SEPARATION AT DESCENT ORBIT INSERTION (DOI) OF ABGUT 2 NAUTICAL MILES. THE DOI WAS PERFORMED BY AN LM DESCENT PROPULSION SYSTEM (DPS) BURN (HORIZONTAL, RETROGRADE), SUCH THAT THE RESULTING PERICYNTHION (LOWEST POINT IN ORBIT) OCCURRED ABOUT 15° PRIOR TO LUNAR LANDING SITE NUMBER 2. THE LOWEST ALTITUDE ABOVE THE MOON'S SURFACE ACHIEVED BY THE LM WAS 8.4 NM. NUMEROUS PHOTOGRAPHS OF THE LUNAR SURFACE WERE TAKEN; HOWEVER, SOME CAMERA MALFUNCTIONS WERE REPORTED. ALTHOUGH SOME COMMUNICATIONS DIFFICULTIES WERE

EXPERIENCED, THE CREW PROVIDED A CONTINUOUS COMMENTARY ON THEIR OBSERVATIONS. THE LM LANDING RADAR TEST WAS EXECUTED DURING THE LOW ALTITUDE PASS OVER THE SURFACE. EARLY DATA INDICATES INITIAL ACQUISITION OCCURRED AT A HEIGHT OF 65,000 FEET. INDICATED PERICYNTHION ALTITUDE AS MEASURED BY THE LANDING RADAR DURING THE FLY-BY WAS 47,000 FEET.

THE SECOND LM MANEUVER, THE DPS PHASING BURN, ESTABLISHED AT THE RESULTING LM PERICYNTHION, A CSM LEAD ANGLE EQUIVALENT TO THAT WHICH WOULD OCCUR DURING THE LUNAR LANDING MISSION. THE APOCYNTHION ALTITUDE OF THE PHASING ORBIT WAS 190.1 NM.

ABOUT TEN MINUTES PRIOR TO PERICYNTHION, THE LM DESCENT STAGE WAS JETTISONED. THE LM REACTION CONTROL SYSTEM (LM RCS) SEPARATION MANEUVER AT STAGING WAS ACCOMFLISHED USING THE ABORT GUIDANCE SYSTEM (AGS) AS PRESCRIBED IN PREMISSION PLANS. INADVERTENTLY, THE MODE CONTROL SWITCH WAS LEFT IN "AUTO" RATHER THAN THE REQUIRED "ATTITUDE HOLD" MODE. IN AUTO, THE AGS ATTEMPTED TO POINT THE LM Z AXIS TOWARD THE CM. THE COMMANDER TOOK OVER MANUAL CONTROL TO REESTABLISH THE PROPER LM ATTITUDE. THEN, AT PERICYNTHION, THE INSERTION MANEUVER WAS PERFORMED ON TIME USING THE LM ASCENT PROPULSION SYSTEM (APS). THIS BURN ESTABLISHED THE EQUIVALENT OF THE STANDARD LM INSERTION ORBIT (45 BY 11.2 NM) OF A LUNAR LANDING MISSION.

THE LM COASTED FROM INSERTION IN THE 45.3 NM BY 11.2 NM ORBIT FOR ABOUT AN HOUR. CON-CENTRIC SEQUENCE INITIATION (CSI) WAS ACCOMPLISHED AT APOCYNTHION. A SMALL CONSTANT DELTA HEIGHT (CDH) MANEUVER WAS REQUIRED (AS EXPECTED) TO NULL OUT MINOR DISPERSIONS. THE TERMINAL MANEUVER OCCURRED AT ABOUT THE MIDPOINT OF DARKNESS. BRAKING DURING THE TERMINAL PHASE FINALIZATION (TPF) WAS PERFORMED MANUALLY AS PLANNED.

THE RENDEZVOUS WAS HIGHLY SUCCESSFUL AND ALL PARAMETERS WERE VERY CLOSE TO NOMINAL. CSM-ACTIVE DOCKING WAS ACCOMPLISHED SMOOTHLY AND EXPEDITIOUSLY AT 106:22:08 GET.

ONCE DOCKED TO THE CSM, THE TWO LM CRUWMEN TRANSFERRED WITH THE EXPOSED FILM PACKETS AND THE LM HASSELBLAD CAMERA TO THE CSM. THE LM MAURER SEQUENCE CAMERA AND PRIMARY LITHIUM HYDROXIDE CANNISTER (BOTH OF WHICH JNCURRED INFLIGHT PROBLEMS) WERE AND TRANSFERRED TO THE CSM SO THESE ITEMS COULD BE INSPECTED POSTFLIGHT. THE CSM WAS SEPARATED FROM THE LM AT 108:43:30 GET USING THE SM RCS.

#### FOURTH PERIOD

ABOUT ONE REVOLUTION AFTER DOCKING, THE LM APS BURN TO DEPLETION WAS COMMANDED BY THE MANNED SPACE FLIGHT NETWORK (MSFN), UTILIZING THE LM ASCENT ENGINE ARMING ASSEMBLY. THIS BURN PLACED THE LM IN A SOLAR ORBIT. LM/MSFN COMMUNICATIONS WERE MAINTAINED UNTIL LM ASCENT STAGE BATTERY DEPLETION AT ABOUT 12 HOURS AFTER CSM/LM SEPARATION.

DURING THE REMAINING LUNAR ORBITAL PERIOD OF OPERATION, 18 LANDMARK SIGHTINGS AND EXTENSIVE STEREO STRIP AND OBLIQUE PHOTOGRAPHS WERE TAKEN. TWO SCHEDULED TV PERIODS WERE DELETED BECAUSE OF CREW FATIGUE. THE CREW SIGHTED THE LM DESCENT STAGE ON SEVERAL OCCASIONS. AT 137:36:28 GET, THE SPS INJECTED THE CSM INTO A TRANSEARTH TRAJECTORY AFTER A TOTAL TIME IN LUNAR ORBIT OF 61.5 HOURS (31 ORBITS). THE TEI BURN WAS TARGETED FOR A TRANSEARTH RETURN TIME OF 53 HOURS.

#### FIFTH PERIOD

THIS PERIOD COMMENCED WITH A LIVE TELEVISION TRANSMISSION THROUGH THE HONEYSUCKLE TRACK-ING STATION AND INTELSAT III COMMUNICATIONS SATELLITE, SHORTLY AFTER TEL AT 137:51 GET. FOCUS AT ALL ZOOM LENS SETTINGS WAS EXCELLENT. ANOTHER COLOR TELEVISION TRANSMISSION WAS RECEIVED AT 139:27 GET.

FOLLOWING A SLEEP PERIOD, STAR LUNAR LANDMARK NAVIGATION SIGHTINGS WERE TAKEN AT 151:00 GET.

THE ACCURACY OF THE TRANSEARTH INJECTION (TEI) MANEUVER WAS SUCH THAT THE FIRST TRANS-FARTH MIDCOURSE CORRECTION (MCC-5) ORIGINALLY SCHEDULED FOR 152:00 GET WAS NOT NECESSARY. THE WASTE WATER DUMP CONDUCTED AT 153:50 GET WAS ORIENTED TO REDUCE THE PROBABILITY OF MIDCOURSE CORRECTIONS. CHECKCUT OF THE ENTRY MONITOR SYSTEM WAS ACCOMPLISHED AT 154:35 GET TO ENSURE ITS READINFUL DOT THE ENTRY PHASE.

A TEN-MINUTE COLOR TELEVISION BROADCASE WAS ENDER AT APPROXIMATELY 147:23 GET. A TWENTY-NINE-MINUTE BROADCAST OF THE MOON, EARTH, AND SPACECRAFT INTERIOR WAS RECEIVED AT 152: 3 GET. A NUMBER OF STAR-EARTH HORIZON NAVIGATION SIGHTINGS WERE TAKEN. THE CSM S-BAND HIGH-GAIN REFLECTIVITY TEST WAS CONDUCTED AT 168:00 GET. AN UNSCHEDULED LIVE COLOR TELEVISION TRANSMISSION OF THE EARTH AND THE COMMAND MODULE INTERIOR WAS RECEIVED AT 137:27 GET. THE SECOND TRANSEARTH MIDCOURSE CORRECTION (MCC-6) ORIGINALLY SCHEDULED FOR 176:50 GET WAS NOT NECESSARY.

#### SIXTH PERIOD

-

THE CREW WAS AWAKENED AT 185:00 GET AND INITIATED ENTRY PREPARATIONS. THE FINAL LIVE COLOR TELEVISION TRANSMISSION WAS RECEIVED AT 186:50 GET. MCC-7 WAS PERFORMED AT 188:49:57 GET. ENTRY INTERFACE WAS REACHED AT 191:48:54 GET WITH SPLASHDOWN IN THE MID-PACIFIC. AT APPROXIMATELY 15°S AND 165°W. FLIGHT CREW PERFORMANCE WAS OUTSTANDING. ALL THREE CREW MEMBERS REMAINED IN EXCELLENT HEALTH THROUGHOUT THE MISSION.

.

#### 1.3 APOLLO PROGRAM IMPACT

SINCE THE FIRST SATURN FLIGHT, THE APOLLO PROGRAM HAS BEEN BUILDING FOR A LUNAR LANDING AND EXPLORATION OF THE LUNAR SURFACE. EACH SUCCESSIVE FLIGHT HAS EVALUATED THE PERFORMANCE AND OPERATIONAL CAPACITY OF SPECIFIC PIECES OF HARDWARE AND OPERATING PROCEDURES. THE FIRST APOLLO FLIGHTS, AS-201 THROUGH APOLLO 6, WERE LAUNCH VEHICLE AND SPACECRAFT DEVELOPMENT FLIGHTS. APOLLO 7, THE FIRST MANNED APOLLO FLIGHT, DEMONSTRATED CSM/CREW PERFORMANCE AND CSM RENDEZVOUS CAPABILITY. THE APOLLO 8 MISSION PROVIDED THE NEXT PHASE IN THE APOLLO PROGRAM BY SUCCESSFULLY DEMONSTRATING CSM OPERATIONS AND SELECTED BACKUP LUNAR LANDING MISSION ACTIV-IT.ES IN LUNAR ORBIT. APOLLO 9 WAS AN EARTH-ORBITAL MISSION WHICH DEMONSTRATED CSM/LM OPERA-TIONS AND LM/CREW PERFORMANCE CF SELECTED LUNAR LANDING MISSION ACTIVITIES IN EARTH ORBIT. THE PURPOSE OF THE APOLLO 10 MISSION, A LUNAR-ORBITAL MISSION, WAS TO EVALUATE LM PERFORM-ANCE IN THE CISLUNAR AND LUNAR ENVIRONMENT AND TO DUPLICATE THE LUNAR LANDING PROFILE AS CLOSELY AS FOSSIBLE WITHOUT ACTUALLY LANDING.

SUFFICIENT DATA WERE OBTAINED TO VERIFY THAT ALL PRIMARY OBJECTIVES WERE MET. NO MAJOR ANOMA-LIES WERE ENCOUNTERED WHICH WOULD IMPOSE A CONSTRAINT ON FUTURE MISSIONS.

THE SUCCESS OF THE APOLLO 10 MISSION VERIFIED THE PERFORMANCE OF THE SPACE VEHICLE AND SUPPORT SYSTEMS ENABLING THE PROGRAM TO PROCEED WITH THE ACTUAL LUNAR LANDING MISSION, APOLLO 11.

#### 1.4 SUMMARY OF MISSION ACCOMPLISHMENT

PRIMARY MISSION OBJECTIVES

- O DEMONSTRATE CREW/SPACE VEHICLE/MISSION SUPPORT FACILITIES PERFORMANCE DURING A MANNED LUNAR MISSION WITH CSM AND LM.
- O EVALUATE LM PERFORMANCE IN THE CISLUNAR AND LUNAR ENVIRONMENT.

ALL OF THE APOLLO 10 MISSION PRIMARY OBJECTIVES WERE OBTAINED. ONE OF THE SECONDARY DETAIL TEST OBJECTIVES (6.9) WAS CANCELLED AND ANOTHER (20.80) EXPERIENCED SOME COMMUNICATION PROBLEM, BUT DID NOT IMPACT THE MISSION.

TABLE I IS A LIST OF EVENT TIMES COMPARING THE DIFFERENCE BETWEEN PRE-MISSION PLANNED EVENT TIMES AND ACTUAL MISSION TIMES. A DELAY OF THE FIRST MIDCOURSE CORRECTION TO THE MCC-2 OPTION CAUSED THE TRANSLUNAR TRAJECTORY TO BE LONGER THAN PLANNED THUS DELAYING LUNAR ORBIT EVENTS APPROXIMATELY 12 MINUTES. A LISTING OF LAUNCH VEHICLE AND SPACECRAFT DETAILED TEST OBJECTIVES, ALONG WITH THE RESPECTIVE DEGREE OF ACCOMPLISHMENT FOLLOWS:

#### LAUNCH VEHICLE

#### OBJECTIVE

- 1. (C) VERIFY J-2 ENGINE MODIFICATIONS.
- 2. (S) CONFIRM J-2 ENGINE ENVIRONMENT IN S-II AND S-IVB STAGES.
- 3. (S) CONFIRM LAUNCH VEHICLE LONGITUDINAL OSCILLATIONS ENVIRONMENT DURING S-IC STAGE BURN PERIOD.
- 4. (S) VERIFY THAT MODIFICATION INCORPORATED IN THE S-IC STAGE SUPPRESS LOW FREQUENCY LONGITUDINAL OSCILLA-TIONS.
- 5. (S) CONFIRM LAUNCH VEHICLE LONGITUDINAL OSCILLATION ENVIRONMENT DURING S-II STAGE BURN PERIOD.

#### ACCOMPLISHMENT

- NO PROBLEMS WERE ENCOUNTERED
- NO PROBLEMS WERE ENCOUNTERED

THIS OBJECTIVE WAS SUCCESSFULLY DEMONSTRATED.

THIS OBJECTIVE WAS SUCCESSFULLY DEMONSTRATED.

THIS OBJECTIVE WAS SUCCESSFULLY DEMONSTRATED.

#### OBJECTIVE

6. (S) DEMONSTRATE THAT EARLY CENTER ENGINE CUTOFF FOR S-II STAGE SUPPRESSES LOW FREQUENCY LONGITUDINAL OSCILLATIONS.

#### SPACECRAFT

#### OBJECTIVE

- P(20.78) DEMONSTRATE CSM/LM RENDEZVOUS CAPABILITY FOR A LUNAR LANDING MISSION.
- P(16.10) PERFORM MANUAL AND AUTOMATIC ACQUISITION, TRACKING, AND COMMUNICATIONS WITH MSFN USING THE STEERABLE S-BAND ANTENNA AT LUNAR DISTANCE.
- P(20.121) PERFORM LUNAR LANDMARK TRACKING FROM THE CSM WHILE IN LUNAR ORBIT.
- P(20.91) PERFORM LUNAR LANDMARK TRACKING IN LUNAR ORBIT FROM THE CSM WITH THE LM ATTACHED.
- P(16.14) OPERATE THE LANDING RADAR AT THE CLOSEST APPROACH TO THE MOON AND DURING DPS BURNS.
- P(20.66) OBTAIN DATA ON THE CM AND LM CREW PROCE-DURES AND TIMELINE FOR THE LUNAR ORBIT PHASE OF A LUNAR LANDING MISSION.
- P(11.15) PERFORM PGNCS/DPS UNDOCKED DESCENT ORBIT INSERTION (DOI) AND A HIGH THRUST MANEUVER.

الأحسمان بمعاهد والمراجع المتراجع المتراجع

#### ACCOMPLISHMENT

SATISFACTORILY DEMONSTRATED. EARLY SHUTDOWN SUCCESSFULLY ELIMINATED THE PROBLEM.

#### ACCOMPLISHMENT

THIS OBJECTIVE WAS SATISFACTORILY DEMONSTRATED.

COMPLETED SATISFACTORILY, SOME DIFFICULTIES DURING REV. 13.

THIS OBJECTIVE WAS SATISFACTORILY PERFORMED.

THIS OBJECTIVE WAS SATISFACTORILY PERFORMED.

THIS OBJECTIVE WAS COMPLETED SATISFACTORILY.

THIS DATA WAS OBTAINED.

THIS OBJECTIVE WAS PERFORMED.

#### OBJECTIVES

#### ACCOMPLISHMENTS

3(16.17 DEMONSTRATE LM/CSM/MSFN COMMUNICATIONS AT LUNAR DISTANCE.

Internet of an annual second

- COMMUNICATE WITH MSFN USING THE LM S(16.12) S-BAND OMNIANTENNAS AT LUNAR DISTANCE
- S(16.15) OBTAIN DATA ON THE RENDEZVOUS RADAR PER-FORMANCE AND CAPABILITY NEAR MAXIMUM RANGE.
- S(13.14) OBTAIN SUPERCRITICAL HELJUM SYSTEM PRESSURE DATA WHILE IN STANDBY CONDITIONS AND DURING ALL DPS ENGINE FIRINGS.
- S(12.9) PERFORM AN UNMANNED AGS-CONTROLLED APS BURN.
- S(20.77) OBTAIN DATA ON THE OPERATIONAL CAPABILITY OF VHF RANGING DURING A LM-ACTIVE RENDEZVOUS.
- S(20.86) OBTAIN DATA ON THE EFFECTS OF LUNAR ILLUMINA- DATA OBTAINED. TION AND CONTRAST CONDITIONS ON CREW VISUAL PERCEPTION WHILE IN LUNAR ORBIT.
- S7.26) OBTAIN DATA ON THE PASSIVE THERMAL CONTROL DATA OBTAINED. (PTC) SYSTEM DURING A LUNAR ORBIT MISSION.
- S(20.79) DEMONSTRATE CSM/LM PASSIVE THERMAL CONTROL MODES DURING A LUNAR ORBIT MISSION.
- S(12.8) DEMONSTRATE RCS TRANSLATION AND ATTITUDE THIS OBJECTIVE WAS SATISFACTORILY CONTROL OF THE STAGED LM USING AUTOMATIC DEMONSTRATED. AND MANUAL AGS/CES CONTROL.

DATA OBTAINED SOME PROBLEMS DUE TO PROCEEDUAL ERRORS.

DATA OBTAINED, SOME PROBLEMS DURING REV. 13.

DATA OBTAINED.

DATA OBTAINED.

THIS OBJECTIVE WAS PERFORMED SATIS-FACTORILY.

DATA OBTAINED SATISFACTORILY.

DATA OBTAINED.

#### OBJECTIVES

#### ACCOMPLISHMENTS

- S(12.10) EVALUATE THE ABILITY OF THE AGS TO PERFORM A LM-ACTIVE RENDEZVOUS.
- MONITOR PGNCS/AGS PERFORMANCE DURING S(20.82) LUNAR ORBIT OPERATIONS.
- S(20.80) DEMONSTRATE OPERATIONAL SUPPORT FOR A CSM/LM LUNAR ORBIT MISSION.
- S(13.13) PERFORM A LONG DURATION UNMANNED APS BURN.

S(20.117) PERFORM LUNAR ORBIT INSERTION USING SPS GNCS-CONTROLLED BURNS WITH A DOCKED CSM/ LM

- S(11.17) OBTAIN DATA TO VERIFY IMU PERFORMANCE IN THE FLIGHT ENVIRONMENT.
- S(6.9)PERFORM A REFLECTIVITY TEST USING THE CSM S-BAND HIGH-GAIN ANTENNA WHILE DOCKED.
- S(20.46) PERFORM CSM TRANSPOSITION, DOCKING, AND CSM/LM EJECTION AFTER THE S-IVB TLI BURN.
- S(20.95) PERFORM TRANSLUNAR MIDCOURSE CORRECTIONS.
- S(12.6) OBTAIN AGS PERFORMANCE DATA IN THE FLIGHT ENVIRONMENT.
- S(1.39) PERFORM STAR-LUNAR LANDMARK SIGHTINGS DURING THE TRANSEARTH PHASE.
- S(20.83) OBTAIN DATA ON LM CONSUMABLES FOR A SIMULATED DATA OBTAINED. LUNAR LANDING MISSION, IN LUNAR ORBIT, TO DETERMINE LUNAR LANDING MISSION CONSUMABLES.

COMPLET'D.

DATA OBTAINED.

SOME COMMUNICATION PROBLEMS.

THIS OBJECTIVE WAS PERFORMED SATIS-FACTORILY.

THIS OBJECTIVE WAS PERFORMED SATIS-FACTORILY.

DATA OBTAINED.

CANCELLED WHILE DOCKED.

COMPLETED.

COMPLETED-ONLY ONE OF FOUR MIDCOURSE CORRECTIONS REQUIRED.

DATA OBTAINED.

DATA OBTAINED.

TABLE I APOLLO 10 SEQUENCE OF EVENTS

-

2VENT	ACTUAL TIME (HR:MIN:SEC)	PLANNED TIME (HR:MIN:SEC)	DIFF (MIN:SEC)
Liftoff	0:00:00	0:00:00	0:00
Pitch and Roll Start	0:00:13	0:00:12	+ 0:01
Roll Complete	0:00:32	0:00:30	+ 0:02
S-IC IBECO	0:02:15	0:02:15	0:00
Begin Tilt Arrest	0:02:37	0:02:37	0:00
S-IC OBECO	0:02:42	0:02:40	+ 0:02
S-IC/S-II Separation	0:02:42	0:02:41	+ 0:01
S-II Engine Start	0:02:43	0:02:42	+0:01
S-II Second Plane Separation	0:03:12	0:03:11	+ 0:01
LET Jettison	0:03:18	0:03:16	+0:02
S-II Cutoff	0:09:13	0:09:14	-0:01
S-II/S-IVB Separation	0:09:13	0:09:15	-0:01
S-IVB Engine Start	0:09:14	0:09:15	-0:01
S-IVB Cutof	0:11:44	0:11:44	0:00
Insertion	0:11:54	0:11:54	0:00
TLI (S-IVB)	2:39:21	2:39:17	+0:04

.

### TABLE I APOLLO 10 SEQUENCE OF EVENTS

م. به

ي معرف محمد و

-

-

.

EVENT	ACTUAL TIME (HR:MIN:SEC)	PLANNED TIME (HR:MIN:SEC)	DIFF (MIN:SEC)
<b>Evasive Ma</b> neu <b>ve</b> r (SPS)	4:39:10	4:28:48	+0:22
MCC-1 (SPS)	Not Required	9:38:46	
MCC-2 (SPS)	26:32:57	26:39:17	-7:40
MCC-3 (SM RCS)	Not Required	53:45:43	
MCC-4	Not Required	70:45:43	
LOI-1 (SPS)	75:55:54	75:45:43	+10:11*
LOI-2 (SPS)	80:25:07	80:10:46	+14:21
Undock (SM RCS)	98:22:00	98:05:16	+16:44
CSM/LM Separation Maneuver (SM RCS)	98:47:16	98:35:15	+12:00
DOI (LM DPS)	99:46:01	99:33:57	+12:04
Phasing (LM DPS)	100:58:25	100:46:21	+12:04
Staging (LM RCS)	102:45:00	102:33:18	+11:42
Insertion (LM APS)	102:55:01	102:43:13	+11:43
CSI (LM RCS)	103:45:55	103:33:46	+12:09
CDH (LM RCS)	104:43:52	104:31:42	+12:09

\* Omission of MCC-1 delayed lunar orbit event times.

•

.

### TABLE I APOLLO 10 SEQUENCE OF EVENTS

A Description of the local data

.

ANTER CONTRACTOR ANTER ANTER AND ANTER ANTER

16 4 i

.

-

1.

event	ACTUAL TIME (HR:MIN:SEC)	PLANNED TIME (HR:MIN:SEC)	DIFF (MIN:SEC)
TPI (LM RCS)	105:22:55	105:08:57	+13:58
Docking (SM RCS)	106:22:08	106:15:00	+ 7:08
APS Depletion (LM APS)	108:51:01	108:38:57	+12:04
TEI (SPS)	137:36:28	137:20:22	+16:06
MCC-5	Not Required	152:20:22	
MCC-6	Not Required	176:50:32	
MCC-7	188:49:57	188:50:32	-00:35
Entry Interface (400,000 feet)	191:48:54	191:50:32	-01:38
Splashdown	192:03:23	192:04:27	-01:04

nterfeleteteren gestressen anter in Bernetten von er en son et an einen einen einen einen einen einen einen ein Be .

#### 2.0 ANOMALY LISTING

THIS SECTION CONTAINS A LISTING OF ANOMALIES OR PROBLEMS RESULTING FROM THE MISSION. THEY ARE LISTED ACCORDING TO LAUNCH VEHICLE AND SPACECRAFT (COMMAND/SERVICE MODULE AND LUNAR MODULE). THE GROUND SYSTEM SUPPORTING THE APOLLO 10 COUNTDOWN AND LAUNCH PERFORMED SATIS-FACTORILY AND THERE WERE NO SIGNIFICANT ANOMALIES.

LAUNCH VEHICLE (MSFC)

- 2.1.1 FAILURE OF IU AIR/GN, PURGE DUCT
- 2.1.2 S-IVB OSCILLATIONS
- 2.1.3 S-IVB AUXILIARY HYDRAULIC PUMP ABNORMAL OPERATION
- 2.1.4 S-IVB APS MODULE HELIUM LEAK

**SPACECRAFT - COMMAND/SERVICE MODULE (MSC)** 

- 2.2.1 CM RCS HELIUM LEAK
- 2.2.2 CM RCS OXIDIZER LINE BURST DIAPHRAGM FAILURE

× , - -

- 2.2.3 PRIMARY ECS EVAPORATOR DRIED OUT
- 2.2.4 WATER PROBLEM
- 2.2.5 LOW PRESSURE FROM WATER GUN
- 2.2.6 THERMAL COATING ON FORWARD HATCH FLAKED OFF
- 2.2.7 TUNNEL WOULD NOT VENT
- 2.2.8 SIMPLEX-A NOT OPERATING
- 2.2.9 CM RENDEZVOUS RADAR TRANSPONDER FAILED TO OPERATE
- 2.2.10 CM SEQUENCE CAMERA
- 2.2.11 FUEL CELL 1 AC CIRCUIT BREAKER OPEN
- 2.2.12 CONDENSER EXIT TEMPERATURE FLUCTUATIONS FUEL CELL 2
- 2.2.13 CRYOGENIC HYDROGEN AUTOMATIC HEATER CONTROL FAILURE TO TURN OFF
- 2.2.14 OVERPRESSURE OF REACTANTS IN FUEL CELL 1 WHEN PURGE VALVE CLOSED
- 2.2.15 EDS MODULE LIGHT BULBS FAILED INTERMITTENTLY
- 2.2.16 ENTRY MONITOR SYSTEM STOPPED SCRIBING WHEN INITIALIZED
- 2.2.17 VHF BEACON ANTENNA DID NOT DEPLOY
- 2.2.18 TWO RETAINING SPRINGS ON TUNNEL CHARGE HOLDER RING DID NOT CAPTURE
- 2.2.19 SLOW-DOWN OF ONBOARD TAPE RECORDER DURING ENTRY

- 2.2.20 EVA STRUT BRACE NOT IN STOWED POSITION FOR LAUNCH
- 2.2.21 GYRO DISPLAY COUPLER PERFORMANCE
- 2.2.22 CHLORINE AMPULE LEAKAGE
- 2.2.23 DIGITAL EVENT TIMER MISCOUNTS
- 2.2.24 SUIF HEAT EXCHANGER WICK DIFFICULT TO SERVICE

### LUNAR MODULE

/- \*\* · · · ·

- 2.2.25 CREW REPORTED LM WATER CONTAINED AIR
- 2.2.26 HIGH NOISE LEVEL IN LM CABIN
- 2.2.27 YAW RATE GYRO OUTPUT ERROR
- 2.2.28 INSTRUMENTATION DISCREPANCIES
- 2.2.29 BACKUP VOICE NOISE ON OMNI IN REVOLUTION 13
- 2.2.30 DROP IN SIGNAL STRENGTH ON S-BAND STEERABLE ANTENNA
- 2.2.31 DPS GIMBAL DRIVE PITCH ACTUATOR FAILED
- 2.2.32 COMMANDERS OXYGEN PURGE SYSTEM HEATER LIGHT DID NOT COME ON
- 2.2.33 LARGE LM ATTITUDE EXCURSIONS DURING STAGING
- 2.2.34 OPTICAL SYSTEM PROBLEMS
- 2.2.35 ABNORMAL RISE IN CO, INDICATIONS ON PRIMARY LIGH CARTRIDGE
- 2, 2.36 LM CABIN DEPRESSURIZED AT FINAL SEPARATION
- 2.2.37 CAMERA FAILURES
- 2.2.38 FAILURE TO GET ADEQUATE DATA DUMPS
- 2.2.39 APS LOW LEVEL INDICATIONS
- 2.2.40 LEFT-HAND HEAD STRUT LOCKOUT HANDLE

.

2.2.41 FLASHING LIGHT FAILURE

GROUND SYSTEMS

NONE

ANOMALY REPORT

NO. 2.1.1	TITLE: FAILURE OF IU A	IR/GN <sub>2</sub> PURGE DUCT	
SYSTEM:	IU	MISSION:	APOLLO 10
SUBSYSTEM:	ECS	EVENT TIME:	T-8:57
PROBLEM:	PURGE GASES. THE PRESSURE TRANSD 0.37 PSIG AT T-9:00 TO ALMOST ZER SUPPORT EQUIPMENT (GSE) FLOWRATE SCALE VALUE OF MORE THAN 225 LB/M TO 1.66 PSIG. THE LOW PRESSURE A THROUGH THE NOZZLE. THE INCREASE IN INLET PRESSURE INDICATED THAT A THE ECS PURGE SYSTEM CONTINUED TO	A REDUCTION WAS OBSERVED IN PRESSURE IN VICER READING ON THE RTG COOLING NOZZLE D O GAGE PRESSURE AT T-8:30. THE CORRESPO INCREASED FROM AN INITIAL VALUE OF 200 L IN. THE UPSTREAM INLET PRESSURE DECREAS T THE INLET TO THE RTG NOZZLE INDICATED IN FLOWRATE FROM THE GSE WITH A CORRESP AN OPENING HAD OCCURRED SOMEWHERE IN THE FUNCTION ADEQUATELY AS INDICATED BY A S ASSESSED AS NON-CRITICAL FOR THE APOLLO	ECREASED FROM NDING GROUND B/MIN TO AN OFF- ED FROM 2.15 PSIG LOSS OF FLOW ONDING DECREASE PURGE DUCTING. TABLE COMPARTMENT
	MSFC TESTS INDICATE THE ECS AIR/G APPROXIMATELY 4 INCHES INSIDE THE WHICH FIT OVER A SHORT METAL DUCT RETAINED BY A MARMAN CLAMP, WHICH	N. PURGE DUCT HAD A MASSIVE GAS LEAK AT STAGE SKIN. THIS JOINT CONSISTED OF A STUB ATTACHED TO THE IU SKIN. THE FIBE WAS TORQUED TO 7+1 INCH-POUNDS.	THE DUCT JOINT FIBERGLASS DUCT RGLASS DUCT WAS
ACTION:	BE TORQUED TO 20+2INCH-POUNDS. T OPERATING PRESSURE WITH NO FAILUR APOLLO 11, AND IT WILL BE ACCOMPL	SECOND MARMAN CLAMP WILL BE ADDED, AND E HIS CONFIGURATION HAS BEEN TESTED TO 9 T ES. THIS CHANGE (IBM ECP 1905) HAS BEEN ISHED ON ALL SUBSEQUENT LAUNCH VEHICLES.	TIMES THE NORMAL
ORGANIZATION: REFERENCES:	MSFC 5-DAY REPORT, PP. 4,5 APOLLO 11 FRR	RESOLUTION: CLOSED	DATE:
			REV:
			17

# DETAIL SHEET

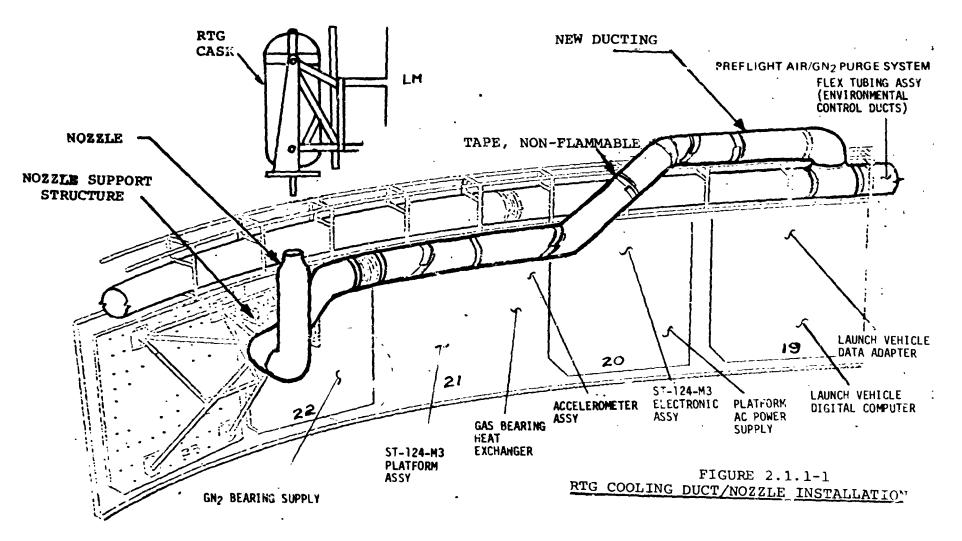
ANOMALY 2.1.1

# TITLE: FAILURE OF IN AIR/GN, PURGE DUCT

1.25

1

a max for the state of the second second

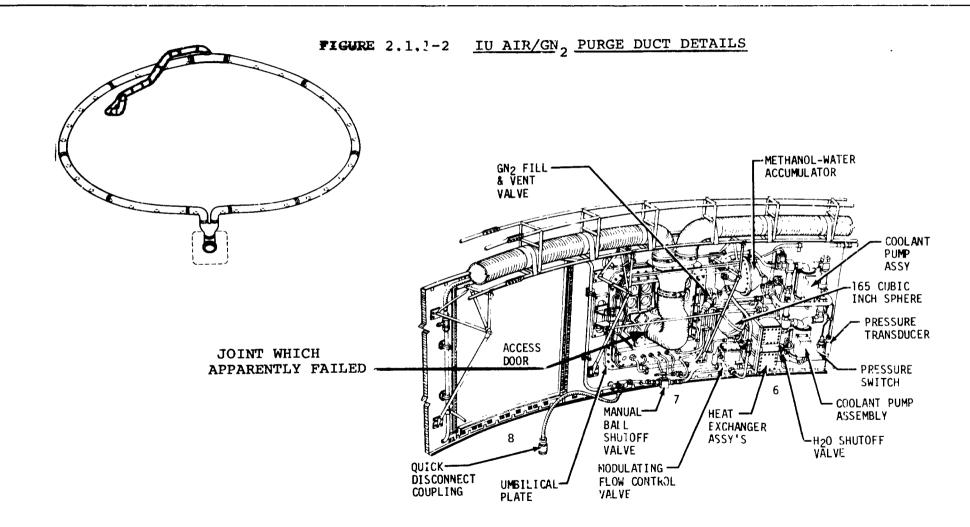


-

## DETAIL SHEET

ANOMALY 2.1.1

TITLE: FAILURE OF IU AIR/GN, PURGE DUCT



بالا د با بالا مالية المالية ال

. . . . . .

ANOMALY REPORT

· · · ·

.

.

٠

-

.

NO. 2.1.2	TITLE: S-IVB OSCILLATIONS		
SYSTEM:	S-IVB	MISSION: APOLLO 10	
SUBSYSTEM:	PROPULSION	EVENT TIME: 0:09 AND 2:39	)
PROBLEM:	+0.25 G WERE OBSERVED AT THE ENGINE ( THRUST, DERIVED FROM CHAMBER PRESSURE A REVIEW OF THE APOLLO 8 FLIGHT DATA APOLLO 10, BUT AT APPROXIMATELY 1/2 7	LONGITUDINAL OSCILLATIONS OF APPROXIMATELY SIMBAL BLOCK. A SLIGHT CHANGE IN OSCILLATORY WAS ALSO EVIDENT DURING THIS TIME PERIOD. SHOWED SIMILAR THRUST OSCILLATIONS AS ON THE G LEVEL. THIS ACTIVITY IS WITHIN THE NORMAL ND IT DOES NOT REPRESENT CONCEPN FOR FUTURE	4
	SHORTLY AFTER STEP PRESSURIZATION, A HERTZ OCCURRED AND REMAINED UNTIL CUT VENTING OF THE DUAL VENT VALVES IN TH FORWARD SKIRT RING MODE. TESTS WERE D	ON WAS ALSO PRESENT THROUGHOUT THE SECOND BURN. PREDOMINANT HIGH FREQUENCY OSCILLATION OF 46 OFF. THE MOST PROBABLE CAUSE WAS SEQUENTIAL THE FORWARD SKIRT AREA, WHICH TENDS TO EXCITE THE EVAN AT AEDC TO ATTEMPT TO DUFLICATE THE FLIGHT DECAUSE THERE WAS NO ADVERSE EFFECT ON EITHER DURING THE APOLLO 10 MISSION.	2
ORGANIZATION: REFERENCES:	5-2490 MSFC 5-DAY REPORT, PP. 5, 6	RESOLUTION: CLOSED DATE:	
	APOLLO 11 FRR	REV:	
			20

.

. .

# DETAIL SHEET

ANOMALY 2.1.2

TITLF: S-IVB OSCILLATIONS

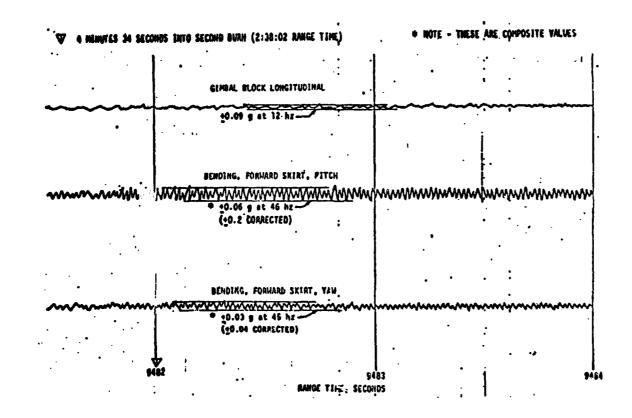


FIGURE 2.1.2-1 S-IVB SECOND BURN LONGITUDINAL AND LATERAL OSCILLATIONS

# DETAIL SHEET

ANOMALY 2.1.2

TITLE: S-IVB OSCILLATIONS

an and the first to see the state of the second second second second second second second second second second

FIGURE 2,1,2-2

APOLLO 10 (AS-505) AND APOLLO 8 (AS-503) SECOND BURN VIBRATION COMPARISON

···	g at 45	HERT7	1 <u>0</u> at	13 - 15 HERTZ	
	277 SEC TO		321 SEC TO CUTOFF	321 SEC	344 SEC
MEASUREMENT	503	505	503	505	505
Spacecraft Longitudinal	* *	+0.05	* '	*	*
Spacecraft Pitch	*	*	* :	<u>+0.04</u>	±0.05
Spacecraft Yaw	* .	*	*	*	<u>+</u> 0.05
IU Longitudinal	*		£	*	*
IU Pitch	*	*	*	* .	<b>*</b>
IU Yaw	*	· <b>*</b> .	*	*	*
Forward Skirt Pitch	* •	+0:2	. +0.24	*	*
Forward Skirt Yaw	*	±0.04	<u>+</u> 0.27	*	*
Gimbal Block Longitudinal	* :	±0.03	+0.07	+0.12	+0.10
Gimbal Block Pitch	*	**	*	** •	**
Gimbal Block Yaw	*	*	*	narimating ⊷ing s At	****

• • •

A -----

\*Data in noise floor.

\*\*Data questionable.

DETAIL SHEET

ANOMALY 2.1.2

TITLE: S-IVB OSCILLATIONS

. JU

#### DESCRIPTION

a the set of the set of

THE CREW REPORTED A LOW FREQUENCY LATERAL AND LONGITUDINAL OSCILLATION DURING BOTH S-IVB BURNS, WITH A HIGHER FREQUENCY VIBRATION SUPERIMPOSED ON IT BEGINNING 4 MINUTES AND 40 SECONDS INTO THE SECOND BURN. LONGITUDINAL 19 HZ OSCILLATIONS WERE EXPERIENCED DURING THE FIRST BURN AT A MAXIMUM AMPLITUDE OF +0.25 G ON THE LONGITUDINAL GIMBAL BLOCK ACCELEROMETER. A FREQUENCY ANALYSIS OF THE CHAMBER PRESSURE (Pc) SHOWS A CHANGE IN THE THREST OSCILLATIONS DURING THE SAME TIME OF FLIGHT. THE AS-503 S-IVB DATA SHOWED 19 HZ LONGITUDINAL OSCIELATIONS SIMILAR TO AS-505 AT ABOUT ONE-HALF THE AMPLITUDE. S-IVB-201 AND S-IVB-204 THRUST DATA SHOWED 18-19 HZ OSCILLATIONS EQUAL IN AMPLITUDE TO AS-505. LONGITUDINAL VIBRATIONS WHICH ARE RESPONSES TO UNCOUPLED THRUST OSCILLATIONS ALSO OCCURRED DURING S-IC AND S-II MAINSTAGE BURNS. THE AMPLITUDE OF THE 19 HZ THRUST OSCILLATIONS CALCULATED FROM Pc IS WITHIN THE NORMAL J-2 UNCOUPLED THRUST LEVELS (NOISE LEVEL THRUST OSCILLATIONS). THE OSCILLATIONS ARE CONSISTENT WITH THE ENGINE NOISE LEVEL THRUST OSCILLATIONS AND THEY ARE OF NO CONCERN FROM STABILITY CONSIDERATIONS. SIMILAR VIBRATION LEVELS WERE ALSO PRESENT THROUGHOUT THE SECOND BURN. AN INCREASE IN THE PITCH & YAW VIBRATION LEVEL OCCURRED DURING THE SECOND BURN 4 SECONDS BEFORE THE ASTRONAUT COMMENT. THE PREDOMINANT FREQUENCY WAS 46 HZ WHICH REMAINED UNTIL ENGINE CUTOFF. THE FUEL STEP PRESSURIZATION AND VENT SEQUENCE OCCURRED 3 SECONDS BEFORE THIS VIBRATION LEVEL INCREASE. THE PROBABLE CAUSE IS THE PROXIMITY (0.1 PSI) OF THE DUAL VENT VALVE SETTINGS.

IT HAS BEEN CONCLUDED THAT THE 19 HZ LONGITUDINAL VIBRATION IS A LOW LEVEL RESPONSE TO ENGINE THRUST OSCILLATIONS, SIMILAR TO THE VIBRATIONS EXPERIENCED BY OTHER SATURN STAGES DURING POWERED FLIGHT. THE 46 HZ OSCILLATION IS OF NO CONCERN WITH REGARD TO THE STRUCTURE OR THE VENTING SYSTEM. TESTS WERE PERFORMED AT AEDO TO ATTEMPT TO DUPLICATE THE 46 HZ RESPONSE. COMPLETION OF THIS TESTING WAS NOT A CONSTRAINT FOR APOLLO 11. ANOMALY REPORT

.

· · ·

....

-

.

-

-

NO. 2.1.3	TITLE: S-IVB AUXILIARY HYDRAULIC PUMP ABNORMAL OPERATION	
SYSTEM:	S-IVB MISSION: APOLLO 10	
SUBSYSTEM:	HYDRAULIC EVENT TIME: 2:37	
PROBLEM:	DURING THE TLI BURN AND THE PROPELLANT DUMP, THE AUXILIARY HYDRAULIC PUMP OPERATED ABNORMALLY. THE PUMP WAS CAVITATING, HEATING UP, PRESSURIZING THE SYSTEM TOO SLOWLY, AND DRAWING 19 AMPS INSTEAD OF THE EXPECTED 40 AMPS. DURING THE PRESSURIZATION CYCLE AFTER SECOND BURN AND DURING THE PROPELLANT DUMP, THE PUMP CURRENT WAS 15 TO 16 AMPERES AND THE SYSTEM PRESSURE WAS LESS THAN THE 1500 PSI LOWER LIMIT OF THE MEASURING SYSTEM. THERE WAS ENOUGH PRESSURE AVAILABLE, HOWEVER, TO CENTER THE J-2 ENGINE DURING THESE PERIODS.	
ACTION:	TESTS WITH A FAILED COMPENSATOR SPRING GUIDE REPRODUCED THE FLIGHT DATA. THE SPRING GUIDES WERE REDESIGNED SOME TIME AGO, BUT IT IS SUSPECTED THE OLD DESIGN FLEW ON AS-505 THE COMPENSATOR SPRING GUIDE ON S-IVB-506 WAS REPLACED BEFORE CDDT TO INSURE ADEQUATE PERFORMANCE DURING THE APOLLO 11 MISSION.	
ORGANIZATION: REFERENCES:	5-2490 MSFC 5-DAY REPORT, PP. 2-4 APOLLO 11 FRR REV:	

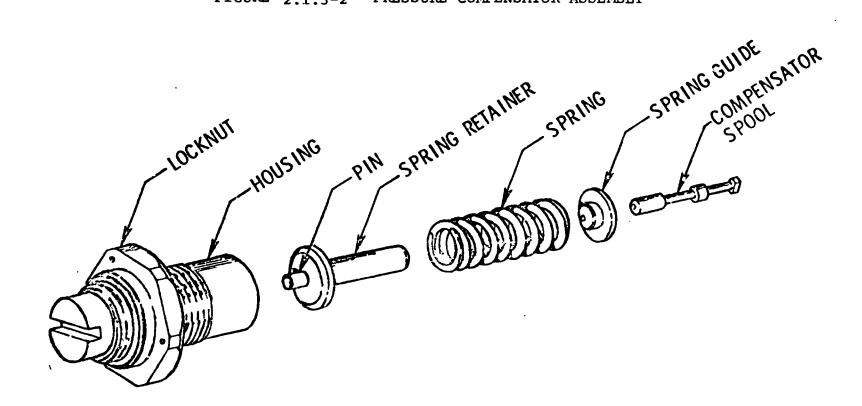
# DETAIL SHEET

i +

ANOMALY 2.1.3

TITLE: S-IVB AUXILIARY HYDRAULIC PUMP ABNORMAL OPERATION

FIGURE 2.1.3-2 PRESSURE COMPENSATOR ASSEMBLY



....

.

### DETAIL SHEET

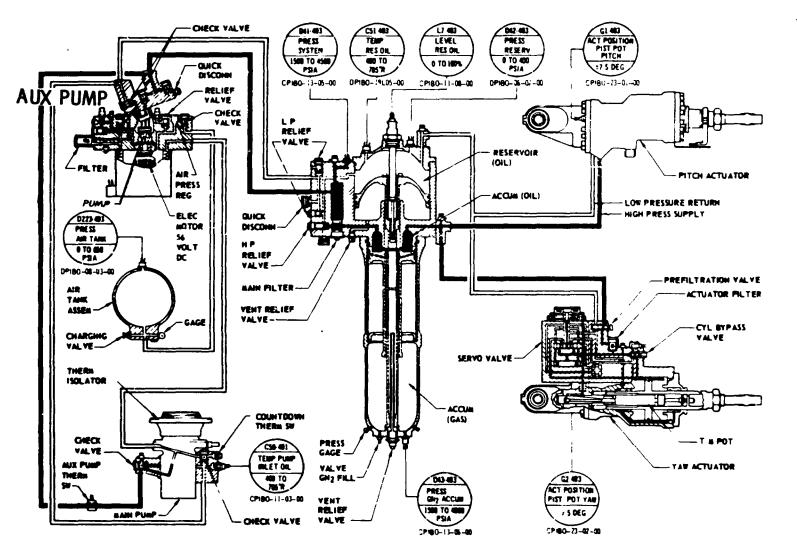
ANOMALY 2.1.3

TITLE: S-IVB AUXILIARY HYDRAULIC PUMP ABNORMAL OPERATION

۰.

and the second second

FIGURE 2.1.3-1. S-IVB HYDRAULIC SYSTEM



3

-----

# DETAIL SHEET ANOMALY<sup>2.1.3</sup>

TITIF: S-IVB AUXILIARY HYDRAULIC PUMP ABNORMAL OPERATION

- BACKGROUND: THE AUXILIARY HYDRAULIC PUMP IS A FIXED ANGLE, VARIABLE DELIVERY PUMP WITH A RATED FLOW OF 1.5 GPM AT A MINIMUM OF 3,500 PSIA. THE PUMP IS DRIVEN BY A 56 VDC MOTOR REQUIRING EITHER A GROUND SERVICE POWER OR STAGE POWER. THE MOTOR CAVITY IS FILLED W.TH DRY AIR. THIS AIR MAINTAINS A POSITIVE PRESSUPE WITHIN THE MOTOR TO PREVENT EXCESSIVE BRUSH WEAR; IT ALSO TRANSFERS MOTOR-GENERATED HEAT TO THE HYDRAULIC FLUID. THE HEAT THERMALLY CONDITIONS THE FLUID DURING PRELAUNCH PROPELLANT LOADING OPERATIONS AND DURING THE ORBITAL COAST PHASE. FOR THE COAST PHASE, THE PUMP TURNS ON AT PRE-PROGRAMMED INTERVALS FOR HEATING AND CIRCULATING THE FLUID.
- DESCRIPTION: HYDRAULIC PUMP OPERATION WAS NORMAL DURING PRELAUNCH ACTIVITIES, BOOST, FIRST BURN, AND THROUGH SECOND BURN RESTART PREPARATIONS.

THE AUXILIARY HYDRAULIC PUMP WAS TURNED ON 6 MINUTES PRIOR TO SECOND BURN. THE ACTUA-TORS CENTERED THE J-2 ENGINE IN RESPONSE TO THE 3635 PSIA SYSTEM PRESSURE. AT ENGINE IGNITION, THE ACTUATORS RESPONDED NORMALLY TO THE APPLIED GUIDANCE SIGNALS. THE AUXILIARY PUMP RESPONDED BRIEFLY WITH HIGH FLOW TO MEET THIS DEMAND WHILE THE ENGINE DRIVEN PUMP WAS BROUGHT UP TO SPEED. SHORTLY AFTER ENGINE IGNITION, THE ENGINE DRIVEN PUMP OUTPUT PRESSURE EXCEEDED THE NORMAL 3635 PSIA BY 3 PERCENT. THE AUXILIARY PUMP RESPONDED TO THIS EXCESS PRESSURE BY FEATHERING TO THE NO-FLOW CONDITION WITH A CORRES-PONDING DROP TO A CONTINUOUS 21 AMPERE DEMAND. AT ABOUT 2:37 GET, THE AUXILIARY PUMP CURRENT DECREASED UNEXPECTEDLY TO 19 AMPERES. THE CURRENT REMAINED AT THIS LEVEL DURING THE 4.1 SECOND INTERVAL FOLLOWING ENGINE CUTOFF INSTEAD OF RISING TO THE NORMAL 40 TO 70 AMPERES.

### DETAIL SHEET

### ANOMALY 2.1.3

### TITLE: S-IVB AUXILIARY HYDRAULIC PUMP ABNORMAL OPERATION

ONE PRESSURIZATION WAS PROGRAMMED BETWEEN SECOND BURN AND THE CHILL DOWN EXPERI-MENT/PASSIVATION EVENT. NO MEASURABLE SYSTEM PRESSURE WAS OBSERVED (TRANSDUCER RANGE AND SYSTEM CHARACTERISTICS DO NOT ALLOW DETECTION BELOW 1500 PSI). HOWEVER, THE ACTUATORS CENTERED THE ENGINE WHICH INDICATES THAT THE AUXILIARY PUMP PRODUCED SOME PRESSURE AND FLOW.

~

THE LOX LEAD EXPERIMENT AND PASSIVATION WERE CONTINUED USING THE AUXILIARY PUMP TO CENTER THE J-2 ENGINE. DURING THIS PERIOD THE ENGINE REMAINED CENTERED, THE ENGINE DRIVEN PUMP INLET TEMPERATURE DECREASED STEADILY, AND RESERVOIR TEMPERATURE INCREASED. THESE EVENTS INDICATE THAT FLUID FLOW WAS BEING PRODUCED. THE AUXILIARY PUMP MOTOR CURRENT DRIFTED IN THE 15 TO 16 AMPERE RANGE DURING OPERATION UNTIL THE PUMP TURNED OFF BY GROUND COMMAND AT ABOUT 4948 SECONDS INTO TIME BASE 8.

AN AUXILIARY PUMP GROUND TEST WAS RUN IN AN ATTEMPT TO DUPLICATE THE FLIGHT DATA BY INTRODUCING KNOWN FAILURES. THE PRIME SUSPECT, STRUCTURAL FAILURE OF THE COMPENSATOR SPRING GUIDE, DID PRODUCE SIMILAR DATA. ADDITIONAL FAILURE TESTS (COMPENSATOR SPRING BREAKAGE, VALVE PLATE TORSION SPRING FRACTURE, AND STOP PIN FAILURE) DID NOT DUPLICATE FLIGHT DATA.

THERE IS NO INDICATION OF ANY MISSION OR PROGRAM IMPACT.

# ANOMALY REPORT

. -

·----

-

~

NO. 2.1.4	TITLE: S-IVB APS MODULE HELIUM	LEAK	
SYSTEM:	S-IVB	MISSION:	APOLLO 10
SUBSYSTEM:	APS	EVENT TIME:	6:30
PROBLEM:	THE OPERATIONS OF THE APS PRESSURIZATION A HELIUM LEAK IN MODULE NO. 1. THE LEAK AND EXTENDED THROUGH LOSS OF DATA (10:54: APPROXIMATELY 3278 SCCM (200 SCIM).	STARTED APPROXIMATELY 6.5 HOUR	S AFTER LIFTOFF
ACTION:	AS A RESULT OF A SIMILAR LEAK WHICH OCCUR THE HIGH-PRESSURE HELIUM PLUMBING WERE CH RATES EXPERIENCED ON APOLLO 9 AND APOLLO S-IVB PORTION OF THE APOLLO 11 MISSION.	ANGED ON APOLLO 10 AND SUBSEQUI	ENT. THE LEAKAGE
ORGANIZATION: REFERENCES:	5-2490 APOLLO 11 FRR FLIGHT EVALUATION REPORT - AS-505 APOLLO 10 MISSION MPR-SAT-FE-69-7	RESOLUTION: CLOSED	DATE: REV:
		······································	29

# DETAIL SHEET

ANOMALY 2.1.4

### TITLE: S-IVB APS MODULE HELIUM LEAK

-----

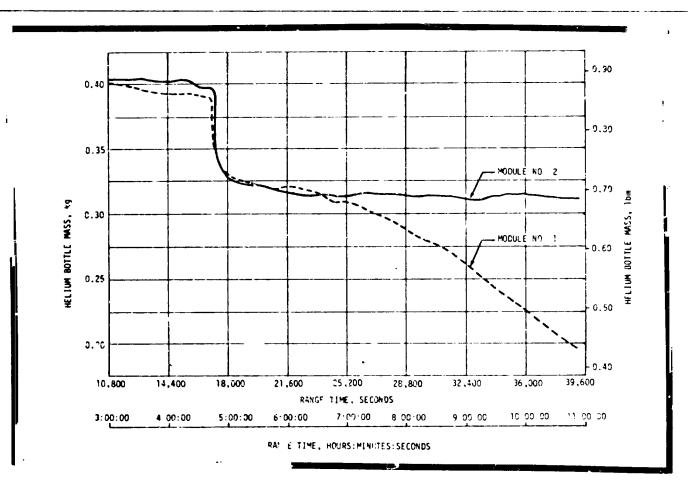


FIG. 2.1.4 - 3-IVB APS HELIUM BOTTLE MASS

-

ANOMALY REPORT 2.2.1 TITLE: CM RCS HELIUM LEAK NC. MISSION: APOLLO 10 SYSTEM: CM EVENT TIME: PRELAUNCH SUBSY" EM: RCS THE HELIUM MANIFOLD PRESSURE IN CM RCS SYSTEM 1 BEGAN TO DECAY AT A PATE OF 0.13 PSIA/HR PROBLE 1: FOILOWING HELIUM SERVICING 3.5 DAYS PRIOR TO LAUNCH. AFTER 2.5 DAYS, THE PRESSURE HAD DROPPED FROM 45 TO 37 PSIA. THE PRESSURE IN THE HELIUM MANIFOLDS BETWEEN THE PROPELLANT TANKS AND THE CHECK VALVES WAS CHECKED; THE OXIDIZER SIDE WAS AT THE INITIAL PRESSURE, BUT THE FUEL SIDE WAS LOW. NEITHER A HELIUM LEAK NOR A FUEL LEAK COULD BE DETECTED; HOWEVER, A FUEL LEAK OF SUFFICIENT MAGNITUDE TO CAUSE THE PRESSURE DROP DEFINITELY WOULD HAVE BEEN DISCOVERED. THE CONCLUSION WAS THAT THE LOW PRESSURE HELIUM MANIFOLD IN THE FUEL LEG WAS LEAKING SLIGHTLY BUT AT A RATE ACCEPTABLE FOR THE MISSION. THE SYSTEM WAS THEN REPRESSURIZED TO 49 PSIA. THE LEAK RATE DECREASED AS THE MISSION PROGRESSED, REACHING 0.04 PSIA/HR BY THE END OF THE MISSION. ONLY PART OF THIS DECREASE RESULTED FROM THE REDUCED SYSTEM PRESSURE; THUS, THE LEAK CORRECTED ITSELF TO SOME EXTENT AND/OR THE CHARACTERISTICS OF THE HELIUM CHANGED AS IT BECAME DILUTED BY PROPELLANT PERMEATING THE BLADDER. POSTFLIGHT TESTING OF THE COMMAND MODUEL INCLUDED A VERY THOROUGH MASS SPECTROMETER LEAK ACTION: CHECK ON SYSTEM 1, AT BOTH 50 AND 285 PSIG. NO LEAKS WERE DETECTED: HOWEVER, DURING THE POSTFLIGHT DECONTAMINATION PROCEDURES, CERTAIN TYPES OF LEAKS COULD BE ELIMINATED. FOR FUTURE MISSIONS, THE SYSTEM WILL BE PRESSURIZED TO 100 PSIA ABOUT 30 DAYS PRIOR TO FLIGHT TO INSURE THAT ANY LEAKS CAN BE DETECTED AND APPROPRIATE CORRECTIVE ACTION TAKEN PRIOR TO START OF THE LAUNCH COUNTDOWN. 5 - 2490ORGANIZATION: RESOLUTION. CLOSED DATE: MSC 5-DAY REPORT, P. 9 **REFERENCES:** MSC FAILURE AND ANOMALY LISTING REV: 31

\* , , \*

State Street Str

CONTRACTOR OF



ANOMALY 2.2.1

TITLE: CM RCS HELIUM LEAK

· + 1+,

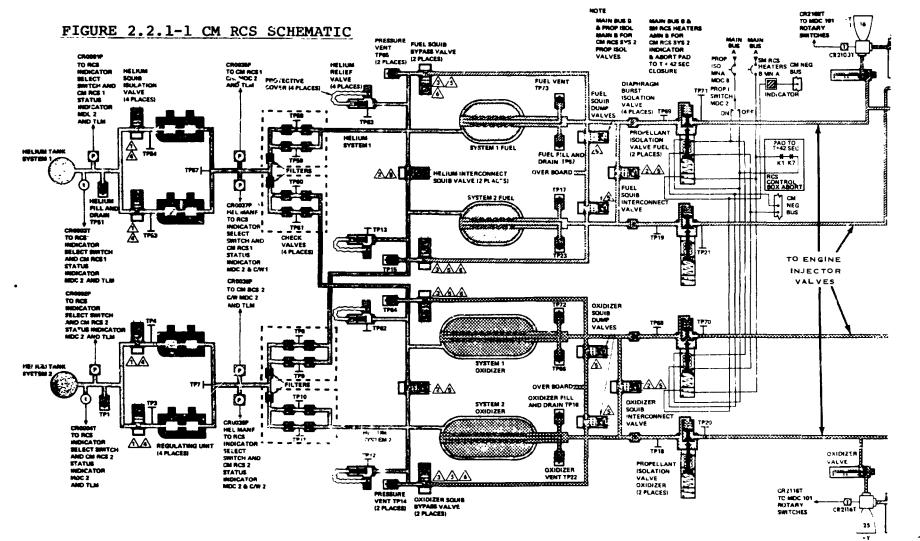
a conseguation con a transfer of the second of the

State and

.

「「「「

1



32

.

<ul> <li>NO. 2.2.2 IITLE: CM RCS GXIDIZER LINE BURST DIAPH SYSTEM: CM</li> <li>SUBSYSTEM: RCS</li> <li>PROBLEM: DURING THE FINAL SWITCH LIST VERIFICATION, WHEN THE F COMMAND MODULE RCS SYSTEM WERE OPENED, THE PRESSURE I FROM 44 PSIA TO 37 PSIA. THIS INDICATED THAT THE OXI RUPTURED, ALLOWING OXIDIZER TO FLOW FROM THE TANK INT WAS OPENED. THE OXIDIZER ISOLATION VALVE BACKED UP F OXIDIZZR, AND THE SYSTEM WAS VISUALLY VERIFIED TO BE THAT THE SYSTEM WAS ACCEPTABLE FOR FLIGHT. THE ISOLA INSERTION. THE ENGINE VALVES WERE THEN OPENED BY MEA CIRCUITS, AND THE OXIDIZER WAS VENTED FROM THE MANIFO OXIDIZER IN SYSTEM 2 WAS LOST, HOWEVER, THE MAXIMUM F MISSION WAS 35% OF ONE SYSTEM. AFTER THE MISSION, TH SIMILAR IN PHYSICAL APPEARANCE, INDICATING THAT THE C OF PRESSURE.</li> <li>ACTION: CAUTION NOTES HAVE BEEN ADDED TO THE PRELAUNCH CHECKO ALLOWABLE LIMITS ON THE BURST DISC (241 +16 PSID IN T REVERSE DIRECTION) COULD BE EXCEEDED. TO ALLOW EARLY THE FUTURE, A LEAK CHECK OF THE BURST DISC HAS BEEN A PROPELLANT SERVICING.</li> </ul>	MISSI EVENT TI PROPELLANT ISOLATION IN THE CM RCS HELIUM DIZER PROPELLANT BU O THE MANIFOLD WHEN BY THE ENGINE VALVES LEAK-TIGHT; THEREFO ATION VALVES WERE CL INS OF THE REACTION DLD FOR 25 MINUTES. PREVIOUS PROPELLANT IE OXIDIZER AND FUEL	SYSTEM 2 DROPPED RST DIAPHRAGM WAS THE ISOLATION VALVE PREVENTED LOSS OF RE, IT WAS DECIDED OSED AFTER ORBITAL CONTROL HEATER FOUR PERCENT OF THE USAGE DURING A BURST DISCS WERE
SUBSYSTEM: RCS PROBLEM: DURING THE FINAL SWITCH LIST VERIFICATION, WHEN THE F COMMAND MODULE RCS SYSTEM WERE OPENED, THE PRESSURE J FROM 44 PSIA TO 37 PSIA. THIS INDICATED THAT THE OXI RUPTURED, ALLOWING OXIDIZER TO FLOW FROM THE TANK INT WAS OPEMED. THE OXIDIZER ISOLATION VALVE BACKED UP F OXIDIZER, AND THE SYSTEM WAS VISUALLY VERIFIED TO BE THAT THE SYSTEM WAS ACCEPTABLE FOR FLIGHT. THE ISOLA INSERTION. THE ENGINE VALVES WERE THEN OPENED BY MEA CIRCUITS, AND THE OXIDIZER WAS VENTED FROM THE MANIFO OXIDIZER IN SYSTEM 2 WAS LOST, HOWEVER, THE MAXIMUM F MISSION WAS 35% OF ONE SYSTEM. AFTER THE MISSION, TH SIMILAR IN PHYSICAL APPEARANCE, INDICATING THAT THE C OF PRESSURE. ACTION: CAUTION NOTES HAVE BEEN ADDED TO THE PRELAUNCH CHECKO ALLOWABLE LIMITS ON THE BURST DISC (241 +16 PSID IN T REVERSE DIRECTION) COULD BE EXCEEDED. TO ALLOW EARLY THE FUTURE, A LEAK CHECK OF THE BURST DISC HAS BEEN A	EVENT THE PROPELLANT ISOLATION IN THE CM RCS HELIUM DIZER PROPELLANT BU O THE MANIFOLD WHEN BY THE ENGINE VALVES LEAK-TIGHT; THEREFO ATION VALVES WERE CL INS OF THE REACTION DLD FOR 25 MINUTES. PREVIOUS PROPELLANT IE OXIDIZER AND FUEL	ME: T-9:26 VALVES OF THE SYSTEM 2 DROPPED RST DIAPHRAGM WAS THE ISOLATION VALVE PREVENTED LOSS OF RE, IT WAS DECIDED OSED AFTER ORBITAL CONTROL HEATER FOUR PERCENT OF THE USAGE DURING A BURST DISCS WERE
<ul> <li>PROBLEM: DURING THE FINAL SWITCH LIST VERIFICATION, WHEN THE FINAL SWITCH LIST VERIFICATION, WHEN THE FROM MODULE RCS SYSTEM WERE OPENED, THE PRESSURE IFROM 44 PSIA TO 37 PSIA. THIS INDICATED THAT THE OXI RUPTURED, ALLOWING OXIDIZER TO FLOW FROM THE TANK INTWAS OPENED. THE OXIDIZER ISOLATION VALVE BACKED UP FOXIDIZER, AND THE SYSTEM WAS VISUALLY VERIFIED TO BE THAT THE SYSTEM WAS ACCEPTABLE FOR FLIGHT. THE ISOLATION. THE ENGINE VALVES WERE THEN OPENED BY MEACIRCUITS, AND THE OXIDIZER WAS VENTED FROM THE MANIFOR OXIDIZER IN SYSTEM 2 WAS LOST, HOWEVER, THE MAXIMUM FOR SYSTEM IN SYSTEM 2 WAS LOST, HOWEVER, THE MAXIMUM FOR SYSTEM IN PHYSICAL APPEARANCE, INDICATING THAT THE OXID OF PRESSURE.</li> <li>ACTION: CAUTION NOTES HAVE BEEN ADDED TO THE PRELAUNCH CHECKOR ALLOWABLE LIMITS ON THE BURST DISC (241 +16 PSID IN TREVERSE DIRECTION) COULD BE EXCEEDED. TO ALLOW EARLY THE FUTURE, A LEAK CHECK OF THE BURST DISC HAS BEEN A BEEN A BEEN A BURST DISC HAS BEEN A BEEN A BEEN A BURST DISC HAS B</li></ul>	PROPELLANT ISOLATION IN THE CM RCS HELIUM DIZER PROPELLANT BU O THE MANIFOLD WHEN BY THE ENGINE VALVES LEAK-TIGHT; THEREFO ATION VALVES WERE CL ANS OF THE REACTION DLD FOR 25 MINUTES. PREVIOUS PROPELLANT IE OXIDIZER AND FUEL	VALVES OF THE SYSTEM 2 DROPPED RST DIAPHRAGM WAS THE ISOLATION VALVE PREVENTED LOSS OF RE, IT WAS DECIDED OSED AFTER ORBITAL CONTROL HEATER FOUR PERCENT OF THE USAGE DURING A BURST DISCS WERE
COMMAND MODULE RCS SYSTEM WERE OPENED, THE PRESSURE I FROM 44 PSIA TO 37 PSIA. THIS INDICATED THAT THE OXI RUPTURED, ALLOWING OXIDIZER TO FLOW FROM THE TANK INT WAS OPENED. THE OXIDIZER ISOLATION VALVE BACKED UP F OXIDIZER, AND THE SYSTEM WAS VISUALLY VERIFIED TO BE THAT THE SYSTEM WAS ACCEPTABLE FOR FLIGHT. THE ISOLA INSERTION. THE ENGINE VALVES WERE THEN OPENED BY MEA CIRCUITS, AND THE OXIDIZER WAS VENTED FROM THE MANIFO OXIDIZER IN SYSTEM 2 WAS LOST, HOWEVER, THE MAXIMUM F MISSION WAS 35% OF ONE SYSTEM. AFTER THE MISSION, TH SIMILAR IN PHYSICAL APPEARANCE, INDICATING THAT THE O OF PRESSURE.	IN THE CM RCS HELIUM DIZER PROPELLANT BU O THE MANIFOLD WHEN BY THE ENGINE VALVES LEAK-TIGHT; THEREFO ATION VALVES WERE CL NS OF THE REACTION DLD FOR 25 MINUTES. PREVIOUS PROPELLANT WE OXIDIZER AND FUEL	SYSTEM 2 DROPPED RST DIAPHRAGM WAS THE ISOLATION VALVE PREVENTED LOSS OF RE, IT WAS DECIDED OSED AFTER ORBITAL CONTROL HEATER FOUR PERCENT OF THE USAGE DURING A BURST DISCS WERE
ALLOWABLE LIMITS ON THE BURST DISC (241 +16 PSID IN T REVERSE DIRECTION) COULD BE EXCEEDED. TO ALLOW EARLY THE FUTURE, A LEAK CHECK OF THE BURST DISC HAS BEEN A		
	THE FLOW DIRECTION A DETECTION OF ANY S	ND 10 PSID IN THE IMILAR PROBLEM IN
ORCANIZATION: 5-2490 REFERENCES: MSC 5-DAY REPORT, PP. 9, 15 APOLLO 11 FRR MSC FAILURE AND ANOMALY LISTING, P. 1	OLUTION: CLOSED	DATE: REV:

.

٠. ٠

water a second a second for a second se

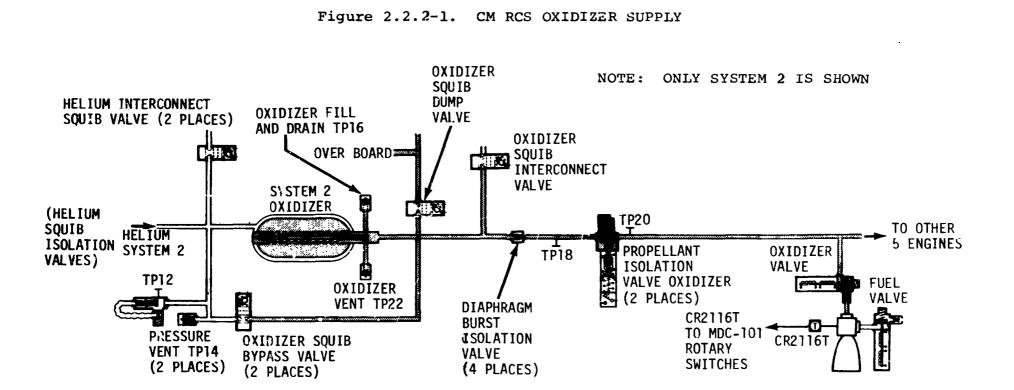
27

国际

ANOMALY 2.2.2

#### TITLE: CM RCS OXIDIZER LINE BURST DIAPHRAGM FAILURE

.



THE BURST DIAPHRAGMS CONFINE THE PROPELLANTS TO AS SMALL AN AREA AS POSSIBLE. THEY ASSURE AGAINST DOWNSTREAM LEAKAGE OF PROPELLANT ISCLATION VALVES, ENGINE INJECTION VALVES OR PLUMBING.

~

.

, a (1 - 5 -

NO. 2.2.3	TITLE: PRIMARY ECS EVAPORATOR	R DRIED OUT	
SYSTEM:	СМ	MISSION:	APOLLO lü
SUBSYSTEM:	ECS	EVENT TIME:	0:08 AND 78:38 GET
PROBLEM:	THE PRIMARY EVAPORATOR IN THE ENVIRONMEN LIFT-OFF BUT DRIED OUT AFTER ONLY A FEW AND FUNCTIONED NOMINALLY. THE PRIMARY E WITH WATER UNTIL JUST PRIOR TO LUNAR ORE SECOND LUNAR ORBIT. JUST PRIOR TO ENTRY ENTRY, IT FUNCTIONED NORMALLY, BUT INFOE NOT ADDITIONAL WATER WAS AUTOMATICALLY E	MINUTES. THE SECONDARY COOLING VAPORATOR WAS DEACTIVATED AND W. SIT INSERTION. IT DRIED OUT AGA , THE EVAPORATOR WAS SERVICED A MATION IS NOT AVAILABLE TO INDI	SYSTEM WAS ACTIVATE AS NOT RESERVICED IN DURING THE GAIN. DURING
ACTION:	A CHECK OF THE SWITCH ASSEMBLY REVEALED BEYOND THE POINT AT WHICH THE SWITCH SHO ACTUATOR TRAVEL WAS AT TIMES NOT SUFFICI DURES WILL BE MODIFIED TO ASSURE PROPER	OULD HAVE OPENED. WITH CHANGES	IN ENVIRONMENT, THE
ORGANIZATION: REFERENCES:		RESOLUTION: CLOSED	DATE: REV: 35

ANOMALY 2.2.3

#### TITLE: PRIMARY ECS EVAPORATOR DRIED OUT

n so was a second for the second s

i,

alitation of

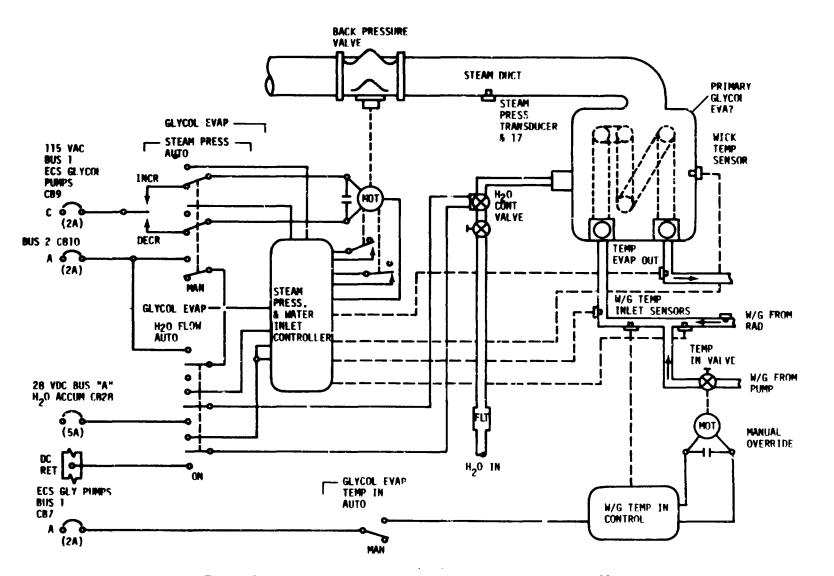


FIG. 2.2.3-1 PRIMARY WATER GLYCOL EVAPORATOR CONTROL

and seal and the second s

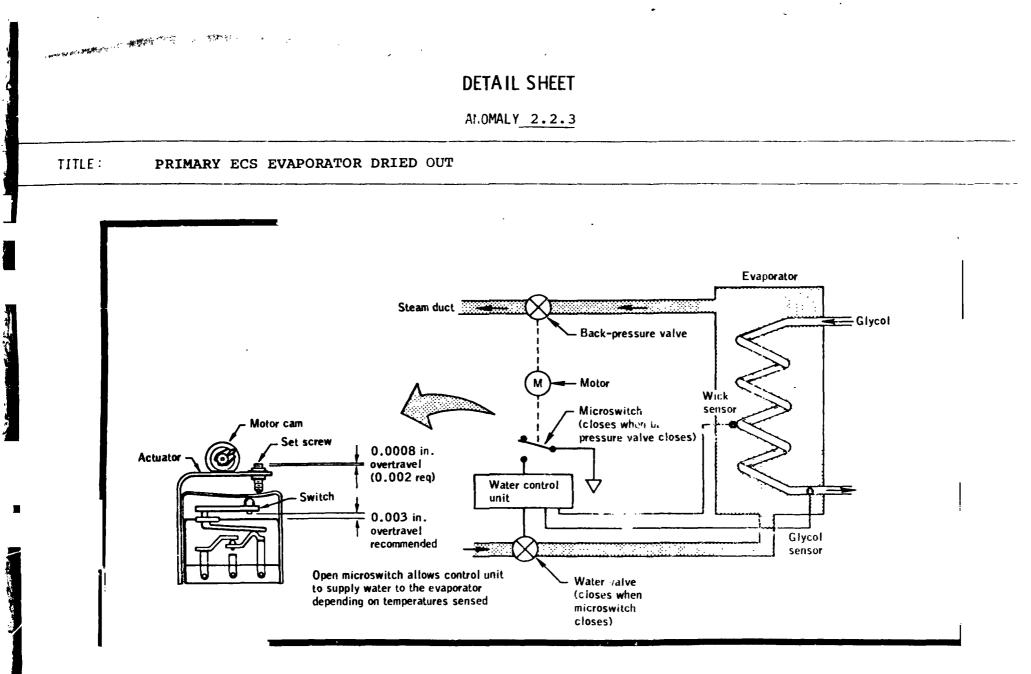


FIG. 2.2.3-2 WATER CONTROL CIRCUIT

.

-

TITLE: WATER PROBLEM	
СМ	MISSION: APOLLO 10
ECS	EVENT TIME:
WATER CONTAINED GAS. THE TANK IS SER THE SYSTEM BY NITROGEN AT APPROXIMATE GAS AT 20 PSIA, IS DRAWN FROM THE TAN FROM SOLUTION BUT REMAINS MIXED WITH MENT BAG WITH A HANDLE FOR WHIRLING T	HT, THE CREW 'TATED THAT THE GROUND-SERVICED POTABLE VICED WITH ALRATED WATER WHICH IS FORCED INTO LY 20 PSIA. WHEN THE WATER, WHICH WAS SATURATED WIT K INTO THE CABIN AT 5 PSIA, SOME GAS IS RELEASED THE WATER. TO ALLEVIATE THE PROBLEMS, A TWO-COMPAR HE BAG IN A CIRCULAR MOTION WAS PROVIDED. THIS BAG FICIENT TIME FOR A COMPLETE TEST PROGRAM. IT DID
ATTACHES TO THE EXIT PORT OF THE WATE	MUCH IMPROVEMENT IN TESTS. A MEMBRANE DEVICE; WHIC R GUN AND ALLOWS THE GAS TO PASS INTO THE CABIN SHO BEING PREPARED FOR POSSIBLE USE ON APOLLO 11.
5-2490 MSC 5-DAY REPORT PP. 10, 14 MSC FAILURE AND ANOMALY LISTING JUNE 1969	RESOLUTION: CLOSED DATE: REV:
	CM ECS DURING THE INITIAL PHASES OF THE FLIGH WATER CONTAINED GAS. THE TANK IS SERV THE SYSTEM BY NITROGEN AT APPROXIMATED GAS AT 20 PSIA, IS DRAWN FROM THE TANK FROM SOLUTION BUT REMAINS MIXED WITH T MENT BAG WITH A HANDLE FOR WHIRLING TH HAD BEEN DEVELOPED RAPIDLY WITH INSUFF NOT FUNCTION AS INTENDED IN FLIGHT. NEW BAG DESIGNS BEING DEVELOPED SHOW M ATTACHES TO THE EXIT PORT OF THE WATEH PROMISE. OPERATIONAL PROCEDURES ARE F

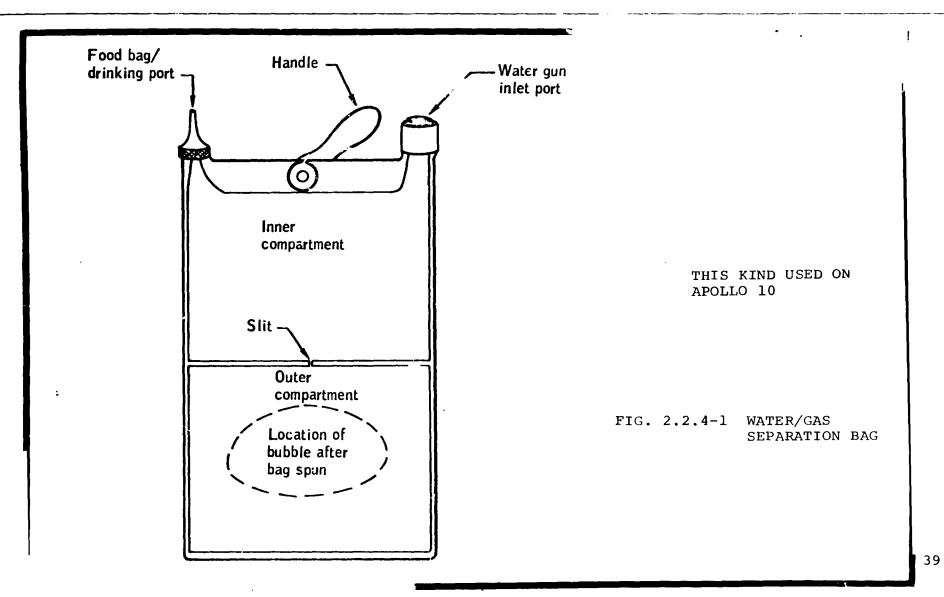
-

ANOMALY\_\_\_2.2.4

TITLE: WATER PROBLEMS

.

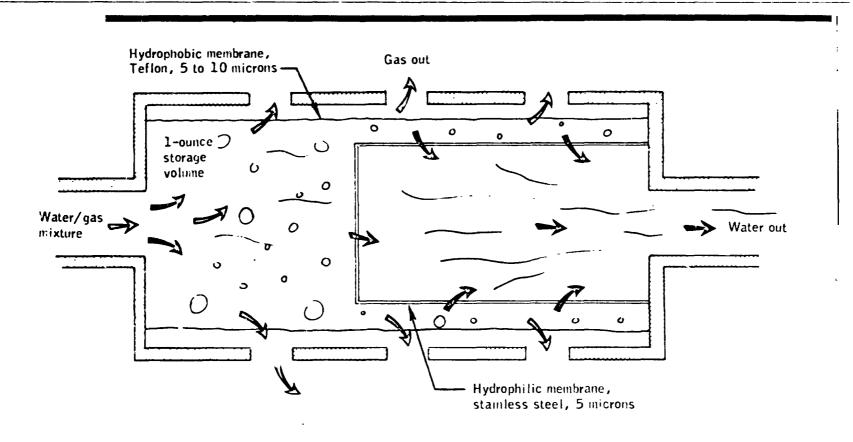
HAM IN THE AND A STATE OF A STATE



1

ANOMALY 2.2.4

TITLE: WATER PROBLEM



FOR USE ON APOLLO 11 AND SUBS.

FIG. 2.2.4-2 WATER/GAS SEPARATION MEMBRANE.

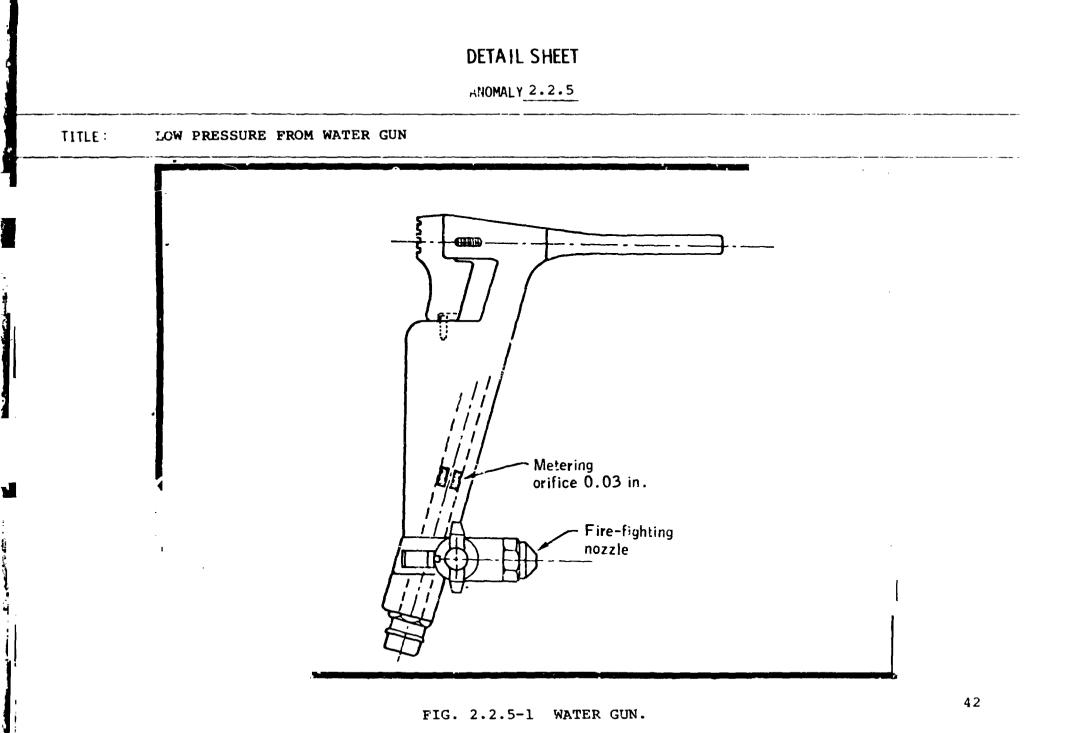
NO. 2.2.5	TITLE: LOW PRESSURE FROM	4 WATER GUN	
SYSTEM:	CSM	MISSION	: APOLLO 10
SUBSYSTEM:	CREW SYSTEM	EVENT TIME	:
PROBLEM:	WATER DISPENSER APPEARED TO BE LESS DISPENSER NORMALLY LIMITS FLOW TO A IN FLOW AT "THE FOOD PREPARATION PAN	AY OF THE FLIGHT, THE FLOW FROM THE 5 THAN NORMAL. AN 0.03-INCH ORIFICE APPROXIMATELY 6 CC/SEC (SEE FIG. 2.2 NEL COULD NOT BE VERIFIED. THE DRIV D THIS PRESSURE WAS NORMAL. THE LUB NG.	WITHIN THF .5-1). A REDUCTIO ING FORCE FOR
ACTION:	SHOULD THE GUN BECOME CLOGGED IN FI WATER. TWO GUNS ARE CARRIED ABOARD AVAILABLE AT THE FOOD PREPARATION D	G REVIEWED TO ASSURF THAT EXCESS LUB LIGHT, SEVERAL ALTE. ATIVES ARE AVAI O THE LUNAR MODULE OF COULD BE USED PANEL OF THE COMMA MODULE, AS WELL ZZLE IS UPSTREAM OF THE METERING ORI	LABLE FOR DRINKING • ALSO, WATER IS AS AT THE FIRE-

10

Ŋ

. HARRET'L

-



-

.

------

• ·

## ANOMALY REPORT

• •

SYSTEM:       CM       MISSION: APOLLO 10         SUBSYSTEM:       STRUCTURE       EVENT TIME: 3:54         PROBLEM:       WHEN THE LUNAR MODULE CABIN WAS FIRST PRESSURIZED THE THERMAL COATING ON THE COMM MODULE HATCH CAME OFF IN PIECES. THE INSULATION BLANKET VENT POLES WERE PLUGGED, DUCING THE DAMAGE. ONE POSSIBILITY IS THAT THE PREFLIGHT BAKING OF THE HATCH AT FOR 15 HOURS WEAKENED THE INSULATION TO THE EXTENT THAT INTERNAL PIECES OF INSULA BROKE LOOSE AND PLUGGED THE HOLES DURING TUNNEL DEPRESURIZATION. ANOTHER POSSIBI IS THAT THE VENT HOLES WERE INADVERTENTLY SEALED WHEN THE 'NSULATION BLANKET WAS WITH RTV OR WHEN THE H-FILM TAPE WAS INSTALLED ON THE HATCH _'TRFACE.         ACTION:       ON THE APOLLO 11 COMMAND MODULE, THE INSULATION HAS BEEN DELETED BECAUSE OF THE E NOTED AND BECAUSE A REEVALUATION OF THERMAL CONDITIONS HAS SHOWN THAT THE INSULAT NOT NECESSARY. HOWEVER, TO MINIMIZE CONDENSATION, A SINGLE LAYER OF H-FILM TAPE	
PROBLEM:       WHEN THE LUNAR MODULE CABIN WAS FIRST PRESSURIZED THE THERMAL COATING ON THE COMM MODULE HATCH CAME OFF IN PIECES. THE INSULATION BLANKET VENT FOLES WERE PLUGGED, DUCING THE DAMAGE. ONE POSSIBILITY IS THAT THE PREFLIGHT BAKING OF THE HATCH AT FOR 15 HOURS WEAKENED THE INSULATION TO THE EXTENT THAT INTERNAL PIECES OF INSULA BROKE LOOSE AND PLUGGED THE HOLES DURING TUNNEL DEPRESURIZATION. ANOTHER POSSIBI IS THAT THE VENT HOLES WERE INADVERTENTLY SEALED WHEN THE TNSULATION BLANKET WAS WITH RTV OR WHEN THE H-FILM TAPE WAS INSTALLED ON THE HATCH _TRFACE.         ACTION:       ON THE APOLLO 11 COMMAND MODULE, THE INSULATION HAS BEEN DELETED BECAUSE OF THE E NOTED AND BECAUSE A REEVALUATION OF THERMAL CONDITIONS HAS SHOWN THAT THE INSULAT	
MODULE HATCH CAME OFF IN PIECES. THE INSULATION BLANKET VENT FOLES WERE PLUGGED, DUCING THE DAMAGE. ONE POSSIBILITY IS THAT THE PREFLIGHT BAKING OF THE HATCH AT FOR 15 HOURS WEAKENED THE INSULATION TO THE EXTENT THAT INTERNAL PIECES OF INSULA BROKE LOOSE AND PLUGGED THE HOLES DURING TUNNEL DEPRESURIZATION. ANOTHER POSSIBI IS THAT THE VENT HOLES WERE INADVERTENTLY SEALED WHEN THE TNSULATION BLANKET WAS WITH RTV OR WHEN THE H-FILM TAPE WAS INSTALLED ON THE HATCH TRFACE.	
NOTED AND BECAUSE A REEVALUATION OF THERMAL CONDITIONS HAS SHOWN THAT THE INSULAT	PRO- 900°F FION LITY
APPLIED OVER THE EXTERIOR SURFACE OF THE HATCH ABLATOR. SOME WATER AND ICE CAN E ON APOLLO 11 BUT TO A LESSER DEGREE THAN OBSERVED ON APOLLO 10.	ION IS HAS BEEN
ORGANIZATION: 5-2490 REFERENCES: MSC 5-DAY REPORT, P. 6 FRR-APOLLO 11 JUNE 17, 1969 MSC FAILURE AND ANOMALY LISTING JUNE 19:09	
	43

#### ANOMALY 2.2.6

#### TITLE: THERMAL COATING ON FORWARD HATCH FLAKED OFF

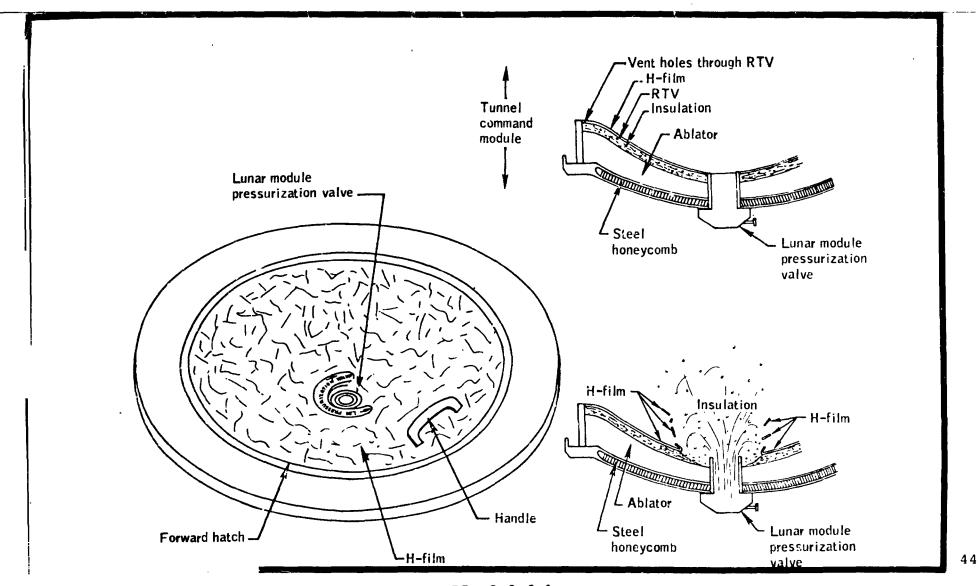


FIG. 2.2.6-1 FORWARD HATCH THERMAL COATING.

-

NQ. 2.2.7		TITLE: TUNNEL WOULD NO	OT VENT		
SYSTEM:	CSM/LM STRUCTURE		MI	SSION: APOLLO 10	
SUBSYSTEM:	STRUCTURE		EVENT	TIME: 96:27	
PROBLEM:	BE LOWERED T THE VENT SYS	TO AMBIENT' PRESSURE ' STEM REVEALED THAT A	EEN THE COMMAND MODULE AND THE LUNA THROUGH THE TUNNEL VENT SYSTEM. PO N INCORRECT FITTING HAD BEEN INSTAL E INSTALLATION PROCEDURES.	STFLIGHT INSPECTION	
ACTION:			IGHTS, AN END-TO-END TEST WILL BE P TEST HAD BEEN WAIVED.	ERFORMED TC VERIFY	
ORGANIZATION: REFERENCES:	5-2490 MSC FAILURE LIS1ING	AND ANOMALY JUNE 1969	RESOLUTION: CLOSED	DATE: REV:	
					45

· · · ·

1 4

-

-

man to for the state of the second of the second

ANOMALY 2.2.7

TITLE : TUNNEL WOULD NOT VENT Tunnel pressurization port 7 Installed Should have been install- $\mathbf{ed}$ To tunnel pressurization port Tunnel vent Lunar module/ command module port differential pressure Off Tunnel vent Tunnel selector valve vent Command module pressure

FIG. 2.2,7-1 TUNNEL VENT SYSTEM.

----

-

and the second state of the se

ν. .

.

NO. 2.2.8	TITLE: SIMPLEX-A NOT OPERATING		
SYSTEM:	CK/LM	MISSION:	APOLLO 10
SUBSYSTEM:	COMMUNICATIONS	EVENT TIME:	94:46 AND 95:16
PROBLEM:	AT 94 HOURS 46 MINUTES, THE COMMANDER ATT THE CIRCUIT BREAKER SUPPLYING POWER FOR T SIMPLEX-A INOPERATIVE. TRANSMISSION ON S MINUTES. A CHECK OF SWITCH POSITIONS FOR MODULE CREWMEN ATTEMPTED UNSUCCESSFULLY T TRIED SIMPLEX-B WITH NO SUCCESS; HOWEVER, "RECEIVE" POSITION FROM THE PREVIOUS CHEC THE COMMANDER THEN SWITCHED TO "TRANSMIT/ WITH THE PRESS OF TIME, THE CREW DECIDED PASS OF REVOLUTION 11, VHF SIMPLEX-A WAS THE "A" TRANSMITTER WAS USED FOR BOTH VOI	HE KEYING RELAY WAS OPEN, RENDEN IMPLEX-A WAS ATTEMPTED AGAIN AT BOTH SPACECRAFT WAS PERFORMED. O TRANSMIT ON SIMPLEX-A. THE CO HIS SIMPLEX-B SWITCH HAD BEEN D K, AND HE COULD NOT TRANSMIT AT RECEIVE" AND SIMPLEX-B PERFORMEN TO USE SIMPLEX-B. HOWEVER, DUR TRIED AGAIN, AND IT PERFORMED SA	RING VHF 95 HOURS 16 BOTH LUNAR DMMANDER THEN LEFT IN THE THAT TIME. D SATISFACTORILY. ING THE BACKSIDE ATISFACTORILY.
ACTION:	THE MOST PROBABLE CAUSE FOR THE APPARENT CONFIGURATION CHANGES IN BOTH VEHICLES. EOUSLY FOR COMMUNICATIONS ON SIMPLEX-A.		
ORGANIZATION: REFERENCES:	5-2490 MSC 5-DAY REPORT, PP. 4,11 MSC FAILURE AND ANOMALY LISTING JUNE 1969	RESOLUTION: CLOSED	DATE: REV:
			47

.

ANOMALY REPORT

.

~

---- ·

NO. 2.2.9	TITLE: CM RENDEZVOUS RADAR TRAN	SPONDER FAILED TO OPERATE	
SYSTEM:	CSM	MISSION: A	POLLC 10
SUBSYSTEM:	RENDEZVOUS RADAR	EVENT TIME: 9	8:51
PROBIEM:	FOLLOWING UNDOCKING, THE RENDEZVOUS RADAR OPERATE. AN EARLIER SELF-TEST HAD BEEN CO PILOT CHECKED THE CIRCUIT BREAKER AND INIT THE THREE-POSITION PWR-OFF-HEATER SWITCH W TRANSPONDER THEN WORKED PROPERLY FOR THE D	NDUCTED SUCCESSFULLY. THE COMMA TIATED THE SELF-TEST; ALL READING WAS CYCLED TO OFF AND BACK TO PWR	S WERE ZERO.
ACTION:	DURING POSTFLIGHT TESTS OF THE SWITCH AND ANOMALY CANNOT BE ATTRIBUTED TO ANY CM HAI		ND THE
ORGANIZATION: REFERENCES:	5-2490 MSC 5-DAY REPORT, P. 14 MSC FAILURE AND ANOMALY LISTING, P. 2	RESOLUTION: CLOSED	DATE: REV:
			4

. ..

بر الرابية المرد المرد والمطابقة عن الموق والا الم

er t

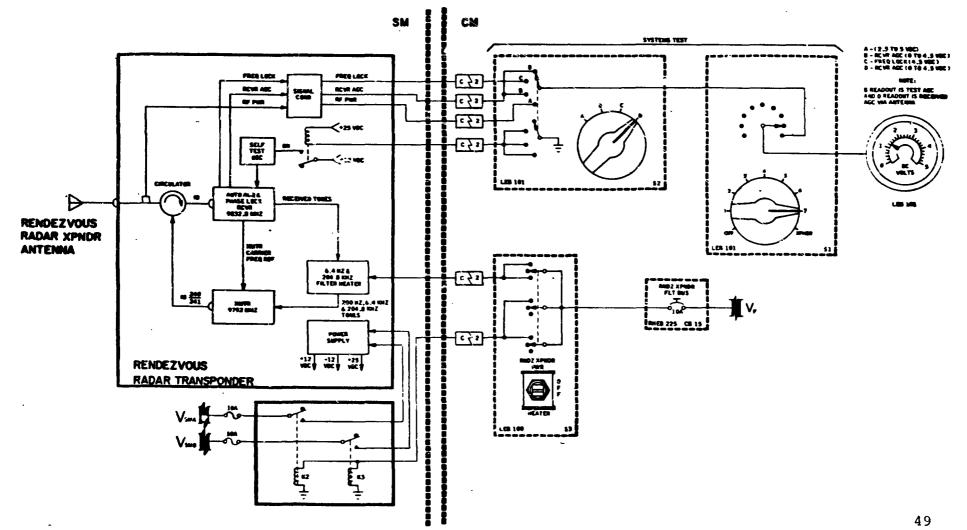
÷ \*

ANOMALY 2.2.9

TITLE: CM RENDEZVOUS RADAR TRANSPONDER FAILED TO OPERATE

.

FIGURE 2.2.9-1 RENDEZVOUS RADAR TRANSPONDER CONTROL CIRCUITRY



With the second with the second s

معادهم بتوسي

	A	NOMALY REPORT	
NO. 2.2.10	TITLE: CM SEQUENCE CAM	ERA	
SYSTEM:	СМ	MISSION:	APOLLO 10
SUBSYSTEM:	CAMERA	EVENT TIME:	173
PROBLEM:	CEASED TO OPERATE IN THE PULSE M	NG TRANSEARTH COAST, THE COMMAND MODULE DDE BECAUSE THE MAGAZINE INTERLOCK MICR ILITY ITEM AND FAILED BECAUSE OF INTEPN	OSWITCH FAILED.
ACTION:	HIGH RELIABILITY MICROSWITCHES H SUBSEQUENT.	AVE BEEN INSTALLED IN THE CAMERAS FOR A	POLLO 11 AND
ORGANIZATION: REFERENCES:	5-2490 MSC FAILURE AND ANOMALY LISTING JUNE 1969	RESOLUTION: CLOSED	DATE: REV:
			50

, -

-

ANOMALY 2.2.10

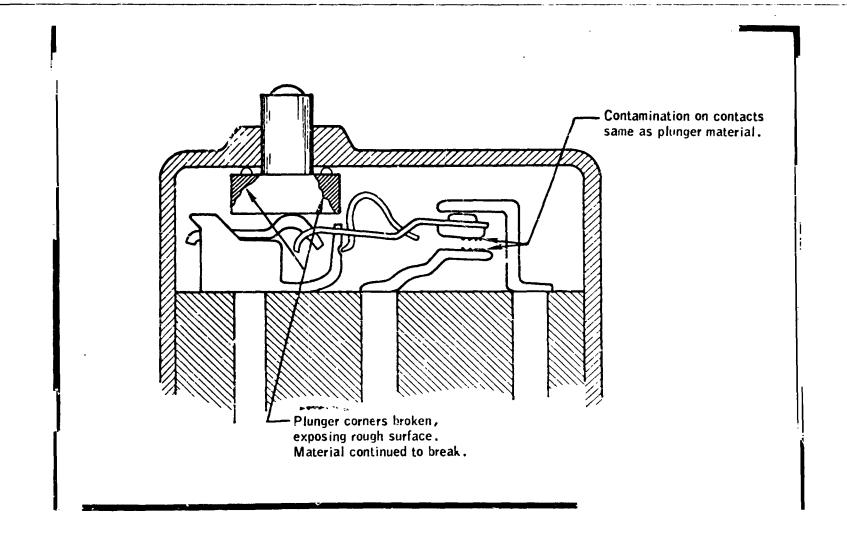


FIG. 2.2.10-1 MAGAZINE INTERLOCK SWITCH.

.

-

a.

. .

-

~

SYSTEM: SM       MISSION: APOLLO 7         SUBSYSTEM: ELECTRIC POWER       EVENT TIME: 120:47         PROBLEM:       AT 120 HOURS 47 MINUTES, A SHOKT CIRCUIT IN THE AC FUMP PACKAGE OF FUEL CELL 1 CAUSED THE ASSOCIATED CIRCUIT BREAKER TO TRIP. FUEL CELL 1 PERFORMANCE WAS NORMAL UP TO THIS TIME. FIG. 2.2.11-1 SHOWS THE OBSERVED CURRENT AND VOLTAGE VARIATIONS. THE BREAKER COULD NOT BE RESET: THEREFORE, FUEL CELL 1 WAS REMOVED FROM THE BUS BECAUSE BOTH THE HYDROGEN ONLY WHEN THE SKIN TEMPERATURE DECREASED TO 370°F; THIS PROCEDURET THE FUEL CELL OPERATIVE.         ACTION:       CIRCUIT ANALYSIS AND INVERTER TESTING INDICATED THAT THE FAILURE WAS A PHASE-TO-PHASE SHORT EITHER IN THE HYDROGEN PUMP OR IN THE GLYCOL PUMP. GLYCOL PUMPS, WHICH HAVE CANNED STATORS, HAVE NEVER FAILED ELECTRICALLY. EXCEPT FOR A MAJOR REDESTION OF THE HYDROGEN PUMP, NO PROCEDURAL OR DESIGN CHANGES HAVE BEEN IDENTIFIED WHICH WOULD FURTHER IMPROVE THE RELIABILITY OF THE HYDROGEN PUMP.         ORGANIZATION:       S-2490 REFERENCES: MSC FAILURE ANT ANOMALY LISTING JUNE 1969       RESOLUTIOR: CLOSED REV:	NO. 2.2.11	TITLE: FUEL CELL 1 AC CIRCU	IT BREAKER OPEN	
PROBLEM:       AT 120 HOURS 47 MINUTES, A SHORT CIRCUIT IN THE AC PUMP PACKAGE OF FUEL CELL 1 CAUSED THE ASSOCIATED CIRCUIT BREAKER TO TRIP. FUEL CELL 1 PERFORMANCE WAS NORMAL UP TO THIS TIME. FIG. 2.2.11-1 SHOWS THE OBSERVED CURRENT AND VOLTAGE VARIATIONS. THE BREAKER COULD NOT BE RESET: THEREFORE, FUEL CELL 1 WAS REMOVED FROM THE BUS BECAUSE BOTH THE HYDROGEN AND THE COOLANT PUMPS WERE INOPERATIVE. THE FUEL CELL WAS THEREAFTER PLACED ON THE BUS ONLY WHEN THE SKIN TEMPERATURE DECREASED TO 370°F, THIS PROCEDURE ARE THE FUEL CELL OPERATIVE.         ACTION:       CIRCUIT ANALYSIS AND INVERTER TESTING INDICATED THAT THE FAILURE WAS A PHASE-TO-PHASE SHORT EITHER IN THE HYDROGEN PUMP OR IN THE GLYCOL PUMP. GLYCOL PUMPS, WHICH HAVE CANNED STATORS, HAVE NEVER FAILED ELECTRICALLY. EXCEPT FOR A MAJOR REDESION OF THE HYDROGEN PUMP, NO PROCEDURAL OR DESIGN CHANGES HAVE BEEN IDENTIFIED WHICH WOULD FURTHER IMPROVE THE RELIABILITY OF THE HYDROGEN PUMP.         ORGAN(ZATION:       5-2490 REFERENCES:       MSC FAILURE AND ANOMALY LISTING JUNE 1969       RESOLUTION: CLOSED       DATE: RESOLUTION: CLOSED	SYSTEM:	SM ,	MISSION: APOLLO 7	
DREAMINATION: 5-2490       S-2490         ORCAMIZATION: 5-2490       CREAMIZATION: 5-2490         ORCAMIZATION: 5-2490       CLOSED         ORCAMIZATION: 5-2490       CLOSED         ORCAMIZATION: 5-2490       CLOSED         ORCAMIZATION: 5-2490       CLOSED         REFERENCES:       MSC PAILLURE AND ANDALY	SUBSYSTEM:	ELECTRIC POWER	EVENT TIME: 120:47	
SHORT EITHER IN THE HYDROGEN PUMP OR IN THE GLYCOL PUMP. GLYCOL PUMPS, WHICH HAVE CANNED STATORS, HAVE NEVER FAILED ELECTRICALLY. EXCEPT FOR A MAJOR REDESIGN OF THE HYDROGEN PUMP, NO PROCEDURAL OR DESIGN CHANGES HAVE BEEN IDENTIFIED WHICH WOULD FURTHER IMPROVE THE RELIABILITY OF THE HYDROGEN PUMP.         ORGANIZATION: 5-2490 REFERENCES: MSC FAILURE AND ANOMALY LISTING JUNE 1969       RESOLUTION: CLOSED       DATE: REV:	PROBLEM:	THE ASSOCIATED CIRCUIT BREAKER TO TRIP TIME. FIG. 2.2.11-1 SHOWS THE OBSERVE NOT BE RESET: THEREFORE, FUEL CELL 1 W AND THE COOLANT PUMPS WERE INOPERATIVE ONLY WHEN THE SKIN TEMPERATURE DECREAS	. FUEL CELL 1 PERFORMANCE WAS NORMAL UP TO D CURRENT AND VOLTAGE VARIATIONS. THE BREAKE AS REMOVED FROM THE BUS BECAUSE BOTH THE HYD . THE FUEL CELL WAS THEREAFTER PLACED ON TH	THIS R COULD ROGEN E BUS
REFERENCES: MSC FAILURE AND ANOMALY RESOLUTION: CLOSED DATE: LISTING JUNE 1969 REV:	ACTION:	SHORT EITHER IN THE HYDROGEN PUMP OR I CANNED STATORS, HAVE NEVER FAILED ELEC HYDROGEN PUMP, NO PROCEDURAL OR DESIGN	N THE GLYCOL PUMP. GLYCOL PUMPS, WHICH HAVE TRICALLY. EXCEPT FOR A MAJOR REDESIGN OF TH CHANGES HAVE BEEN IDENTIFIED WHICH WOULD FU	E
52	ORGANIZATION: REFERENCES:	MSC FAILURE AND ANOMALY		
				52

and a second second

ANOMALY 2.2.11

#### TITLE: FUEL CELL 1 AC CIRCUIT BREAKER OPEN

FAILURES OF THIS NATURE HAVE BEEN OBSERVED ON HYDROGEN PUMPS DURING ENDURANCE TESTING UNDER NORMAL OPERATING TEMPERATURES. OF FIFTEEN DEVELOPMENT POWER PLANTS THAT EXHIBITED AN INSULATION RESISTANCE EQUAL TO OR LESS THAN THE APOLLO 10 UNIT, SIX HAD SHORTS IN THE HYDROGEN PUMP STATOR WINDINGS. FOUR OF THESE SIX WERE PHASE-TO-PHASE, AND THE OTHER TWO WERE PHASE-TO-GROUND. THIS KIND OF FAILURE IS CAUSED BY THE HOT, MOIST HYDROGEN FLOWING ACROSS THE WINDINGS; THE INSULATION IS DEGRADED AND PHASE-TO-PHASE-TO-PHASE SHORTS RESULT. IN THESE TESTS, NO STATOR FAILED IN LESS THAN 1000 HOURS, AND THE MAXIMUM TIME TO FAILURE WAS 3960 HOURS. THE UNIT FLOWN ON APOLLO 10 HAD OPERATED APPROXIMATELY 300 HOURS.

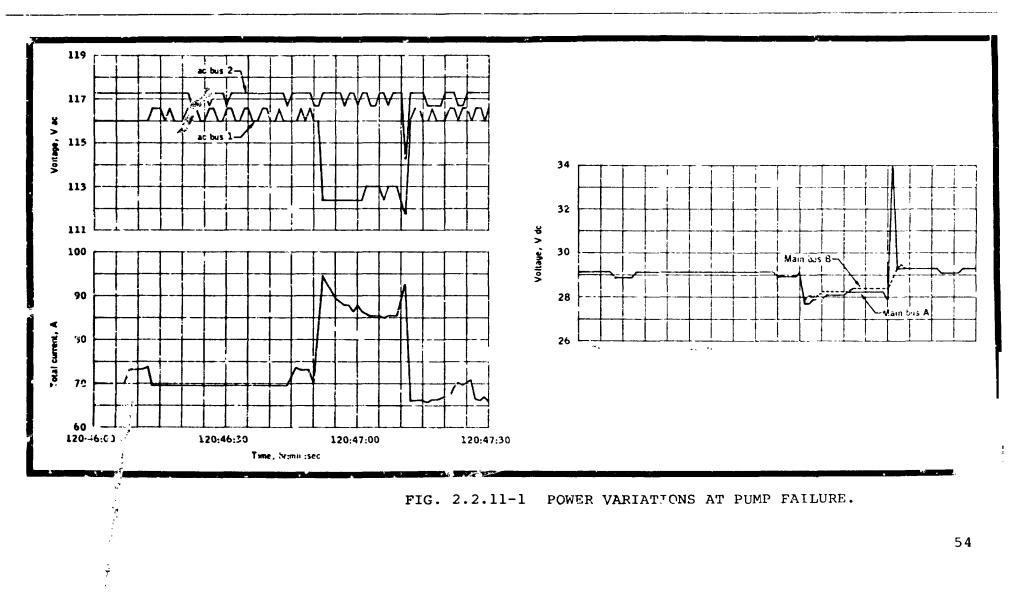
-

• •

### ANOMALY 2.2.11

#### TILL: FUEL CELL 1 AC CIRCUIT BREAKER OPEN

. .



The state of the s

~

.

۲.

.

.

NO. 2.2.12	TITLE: CONDENSER EX	KIT TEMPERATURE FLUCTUATIONS - FUEL CELL 2		
SYSTEM:	SM	MISSION: A	POLLO 10	
SUBSYSTEM:	ELECTRIC POWER	EVENT TIME: 1	34	
PROBLEM:	HAD BEEN CYCLING BETWEEN 149° MINUTES WHILE THE SPACECRAFT W ALARM FOR LOW TEMPERATURE HAD RANGE OF OPERATION IS 155° TO	ED THAT THE CONDENSER EXIT TEMPERATURE ON FUEL AND 168°F AT THE RATE OF 2 CYCLES/MINUTE FOR VAS BEHIND THE MOON AND THAT THE CAUTION AND V BEEN TRIGGERED ABOUT EVERY TENTH CYCLE. THE 165°F. THIS DATA SHOWS CYCLING EARLIER AND T RE REMAINED WITHIN THE CAUTION AND WARNING LIN	30 TO 40 WARNING NORMAL LATER IN	
		ARIED PERIODICALLY BEFORE AND AFTER FUEL CELL NDICATES THAT PERFORMANCE WAS ABNORMAL WELL BI		
ACTION:		GH ABNORMAL, IS NOT DETRIMENTAL TO FJEL CFLL ( REPRESENT A NUISANCE TO THE CREW BECAUSE THE ( JALLY.		
ORGANIZATION: REFERENCES:	5-2490 MSC FAILURE AND ANOMALY	RESOLUTION: OPEN	DATE:	
	LISTINC JUNE 1969		REV:	
				55

~~·

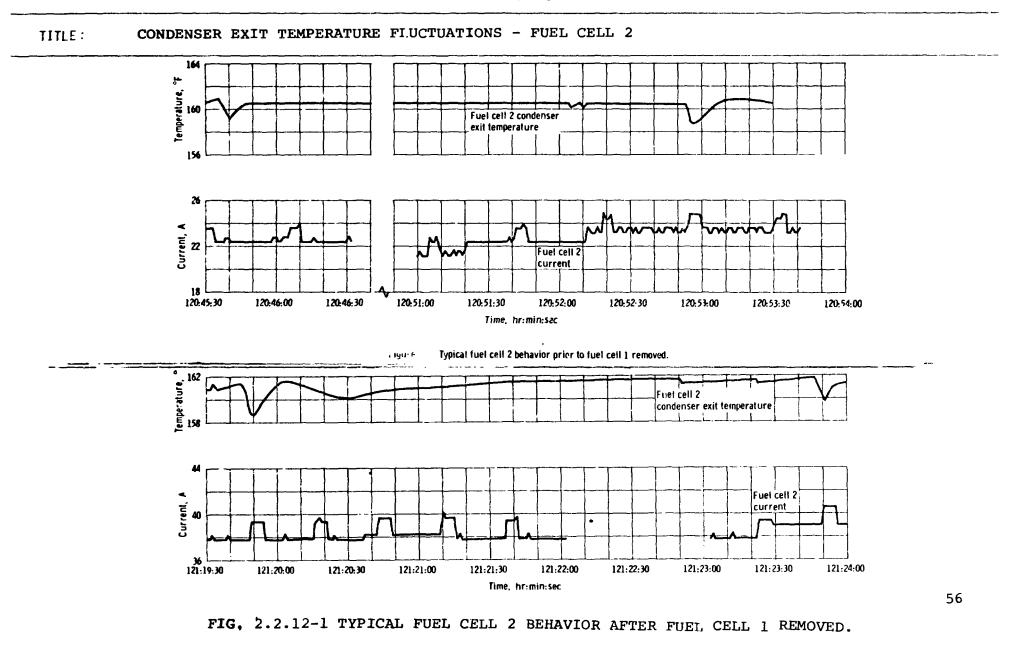
. .

55 F F F

. . .

. . . . . . .

ANOMALY 2.2.12



•

.

.

ه - از ۱۹ در هو روموند ود مورد م

•

...

٠

-

NO. 2.2.13	TITLE: CRYOGENIC HYDROGEN AUTOMATIC HEATER CONTROL FAILURE TO TURN	OFF	
SYSTEM:	SM MISSION: APOLLO	10	
SUBSYSTEM:	ELECTRIC POWER EVENT TIME: 170:56		
PROBLEM:	DURING THE 3-HOUR PURGE OF FUEL CELL 1, THE AUTOMATIC PRESSURE CONTROL SYSTEM WERE BELIEVED TO HAVE FAILED TWICE TO TURN THE HYDROGEN TANK HEATERS OFF (FIG. 2.2.) 170-1/2 HOURS, THE HEATERS WERE SWITCHED ON AND OFF MANUALLY.		FTER
ACTION:	FOR AUTOMATIC OPERATION, THE PRESSURE SWITCHES IN BOTH TANKS MUST CLOSE IN ORD ACTUATE THE HEATERS, BUT ONLY ONE PRESSURE SWITCH MUST OPEN TO DEACTIVATE THEM AS SHOWN IN FIG 2.2.13-2THE HEATERS IN TANK 1 WERE IN AUTO AND THOSE IN TANK 2 OFF BEFORE THE PURGE WAS STARTED. ALSO, THE PRESSURE SWITCH FOR TANK 1 WAS OPT TANK 2 WAS CLOSED. SHORTLY AFTER THE PURGE WAS STARTED, THE HEATERS IN TANK 1 SWITCHED TO OFF AND IN TANK 2 TO AUTO; THIS CHANGE WAS MADE TO BALANCE THE QUAN THE TWO TANKS. AFTER 5 MINUTES OF PURGING, THE PRESSURE SWITCH IN TANK 1 CLOSE PSIA, ACTIVATING THE HEATERS IN TANK 2 AND AFFECTING PRESSURES IN THE MANNER EX SINCE THE PRESSURE IN TANK 1 CONTINUED TO DROP AND A MASTER ALARM WAS RECEIVED IN TANK 1 WERE TURNED TO AUTO. AS SHOWN IN FIG 2.2.13-1,THE PRESSURES WERE AT A 8 PSIA ABOVE THE SWITCHING LEVEL WHEN THE HEATERS WERE MANUALLY TURNED OFF. THE TRANSDUCERS ON APOLLO 10 WERE SUBJECTED TO TEMPERATURES BETWEEN MINUS 100° 140°F DURING THE EXTENDED PURGE; THE TRANSDUCER OUTPUT DRIFTED UPWARD AND CREAT APPARENT LOSS OF AUTOMATIC PRESSURE CONTROL. LONG-DURATION PURGES WILL NOT BE ON FUTURE FLIGHTS. THE APOLLO OPERATIONS HANDBOOK HAS BEEN CHANGED APPROPRIATI	WERE IN EN AND TH WERE NTITY IN ED AT 236 XPECTED. , THE HEA A MAXIMUM AND MINU FED AN PERFORME	TERS OF S
ORGANIZATION: REFERENCES:	5-2490 APOLLO 10 MISSION FAILURE AND ANOMALY LISTING RESOLUTION: CLOSED	DATE:	
		REV:	
		I	57
L			

and a second an

ANOMALY 2.2.13

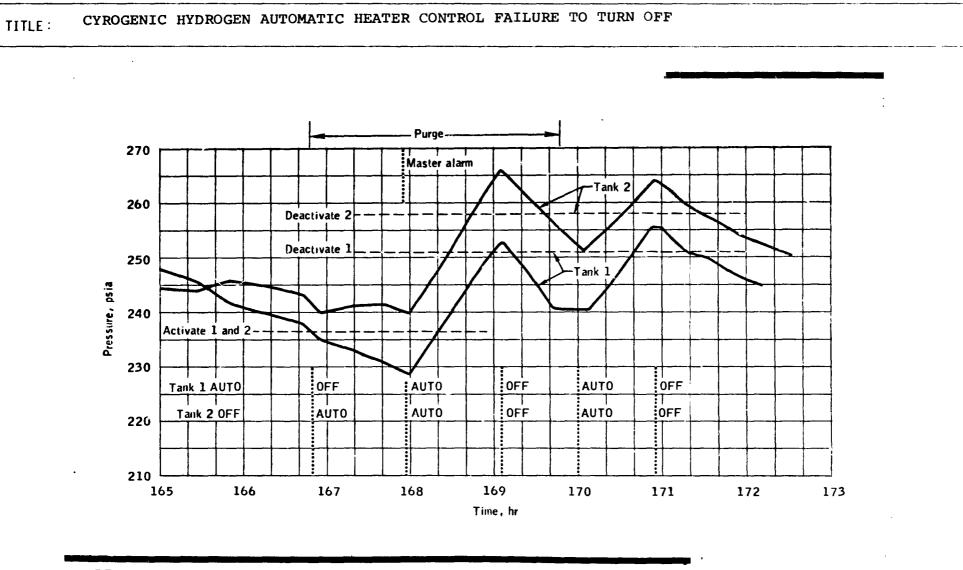


FIG. 2.2.13-1 HYDROGEN PRESSURES DURING APPARENT FAILURE OF AUTOMATIC PRESSURE CONTROL

-

there as a sub-the sect of the a

58

11 N N

### ANOMALY 2.2.13

### TITLE: CYROGENIC HYDROGEN AUTOMATIC HEATER CONTROL FAILURE TO TURN OFF

4

.

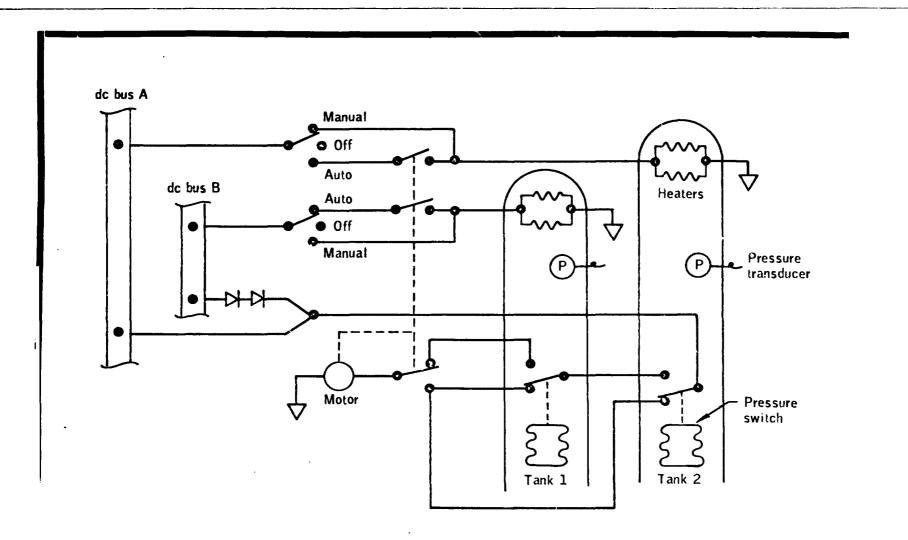


FIG. 2.2.13-2 HYDROGEN TANK PRESSURE CONTROL

•

~

NO. 2.2.14 System:	VALVE CLOSED	
SUBSYSTEM:	EVENT TIME: 169:56	
PROBLEM:	AT 166 HOURS 49 MINUTES, THE SKIN TEMPERATURE OF FUEL CELL 1 WAS 420°F, AND A CONTINUOUS HYDROGEN PURGE WAS INITIATED TO REDUCE THE CONCENTRATION OF WATER IN THE ELECTROLYE. "HREE HOURS LATER, THE FUEL CELL WAS SUFFICIENTLY DRY AND HOT, THE PURGE WAS TERMINATED, AND THE HEATER FOR THE HYDROGEN VENT LINE WAS TURNED OFF. HOWEVER, HYDROGEN FLOW TO THE FUEL CELL DECAYED VERY SLOWLY (FIG.2.2.14-1), NORMALLY,FLOW DECAYS TO ZERO IN LESS THAN 1 MINUTE. THE PURGE VALVE WAS REOPENED, AND THE FLOW RATE INCREASED TO THE UPPER LIMIT, INDICATING THAT THE PURGE VALVE WAS FUNCTIONING. THE VALVE WAS CLOSED AGAIN BUT THE FLOW DECREASE WAS STILL VERY SLOW. AS THE FLOW RATE WAS APPROACHING ZERO AFTER ABOUT 30 MINUTES, THE REGULATED HYDROGEN PRESSURE FOR THE FUEL CELL BEGAN TO INCREASE REACHING A MAXIMUM OF 72 PSIA BEFORE SLOWLY DECAYING TO THE NORMAL 62 PSIA.	
	AS SHOWN IN FIGURE 2.2.14-2, THE REGULATOR OPERATION DEPENDS ON A REGULATED NITROGEN REFERENCE PRESSURE. THE NITROGEN PRESSURE DID NOT CHANGE DURING THE HYDROGEN PRESSURE EXCURSION, NOR DID THE REGULATED OXYGEN PRESSURE, ELIMINATING THE POSSIBILITY OF A REFERENCE PRESSURE CHANGE.	E.
ACTION:	GROUND TESTS DEMONSTRATE THAT THE EXTENDED HYDROGEN PURGE IN FLIGHT CREATED LOW TEMPERATURES ON THE REGULATOR; THE CONSEQUENT REGULATOR LEAKAGE EXPLAINS THE CONTINUED FLOW. WITH THE HEATER OFF, THE VENT LINE BECAME BLOCKED, LEADING TO THE INCREASE IN REGULATED HYDROGEN PRESSURE.	E
	FOR FUTURE MISSIONS, EXTENDED HYDROGEN PURGING FROM CRYOGENIC TANKS WILL NOT BE PERFORMED. FOR A GREATER MARGIN OF OPERATIONAL ASSURANCE, THE VENT LINE HEATER WILL BE LEFT ON FOR 10 MINUTES AFTER TERMINATION OF A HYDROGEN PURGE. THIS CHANGE HAS BEEN INCORPORATED INTO THE APOLLO OPERATIONS HANDBOOK.	
ORGANIZATION: REFERENCES:	5-2490 APOLLO 10 MISSION FAILURE AND ANOMALY LISTING RESOLUTION: CLOSED DATE: REV:	
	60	

and the same second provide a problem of the second s

....

ANOMALY 2.2.14

. .

~



.

a province Balance Lands and a constraint of the system of the system of the system of the system of the system

.

ļ

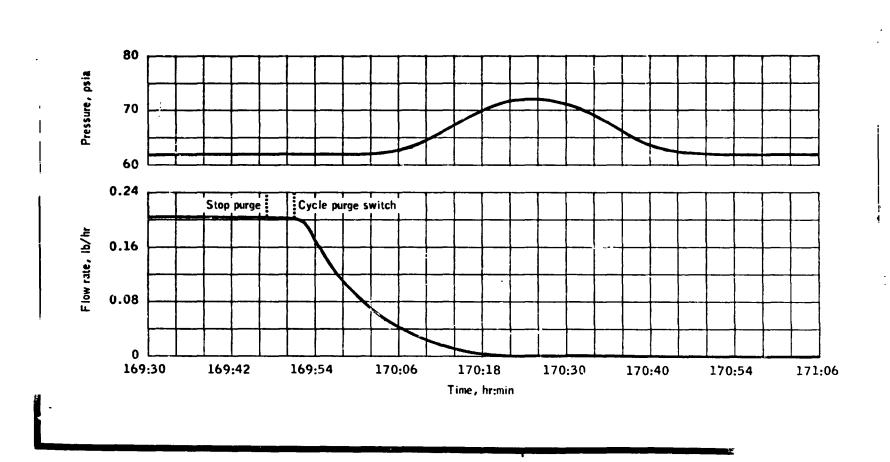


FIG. 2.2.14-1 FLOW RATE AND PRESSURE AFTER PURGE

.

والأحاصية بمراجع الأرجع والجمع المستمسين والارار

### ANOMALY 2.2.14

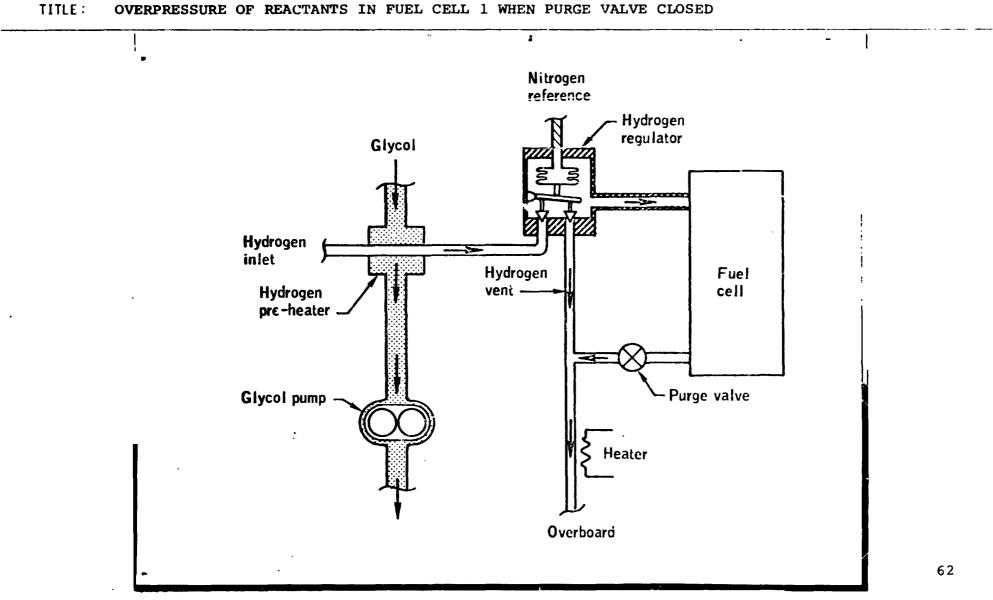


FIG. 2.2.14-2 FUEL CELL HYDROGEN SYSTEM

٠

4 mi

-

.

· .

NO. 2.2.15	TITLE: EDS MODULE LIGHT BULBS FAILED INTERMITTENTLY
SYSTEM:	CM MISSION: APOLLO 10
SUBSYSTEM:	EDS EVENT TIME: PRE-LAUNCH
PROBLEM:	DURING SPACECRAFT TESTING PRIOR TO LAUNCH, THE LAUNCH VEHICLE ENGINE WARNING INDICATORS OPERATED INTERMITTENTLY. THE INDICATOR FOR EACH OF THE FIVE ENGINES HAS TWO REDUNDANT MINIATURE LAMPS, AND ONE LAMP IN FOUR OF THE INDICATORS WAS INTERMITTENT.
	POSTFLIGHT, ONLY THREE OF THE FOUR LAMPS WERE INTERMITTENT. THE ANNUNCIATOR WAS REMOVED FROM THE SPACECRAFT AND DISASSEMBLED. ON SIX OF THE TEN LAMPS, INCLUDING THE FOUR INTER- MITTENT ONES, COLD-SOLDER JOINTS WERE FOUND WHERE THE LAMP LEAD WAS ATTACHED TO THE PRINTED CIRCUIT BOARD. THE COLD-SOLDER JOINT WOULD HAVE CAUSED INTERMITTENT LAMP OPERATION.
	THERE ARE ALSO THREE OTHER STATUS LIGHTS IN EACH ANNUNCIATOR: LAUNCH VEHICLE OVERRATE, S-II SEPARATION, AND LAUNCH VEHICLE GUIDANCE FAIL. THE SIX BULBS IN THESE LIGHTS WERE NOT INTERMITTENT PRIOR TO LAUNCH NOR WEFE ANY FAULTS FOUND IN THEM DURING POSTFLIGHT EXAMINATION.
ACTION:	THE UNITS FOR APOLLO 11 AND SUBSEQUENT VEHICLES HAVE BEEN SCREENED, WHEREAS THE APOLLO 10 UNIT HAD NOT BEEN.
ORGANIZATION: REFERENCES:	5-2490 APOLLO 10 MISSION FAILURE AND ANOMALY LISTING RESOLUTION: CLOSED DATE:
	REV:
	63

------

- - - -

× ,

. . .

,

~

ANOMALY 2.2.15

TITLE: EDS MODULE LIGHT BULBS FAILED INTERMITTENTLY

فت و ۲۵ - محمد در با تف مع موجود

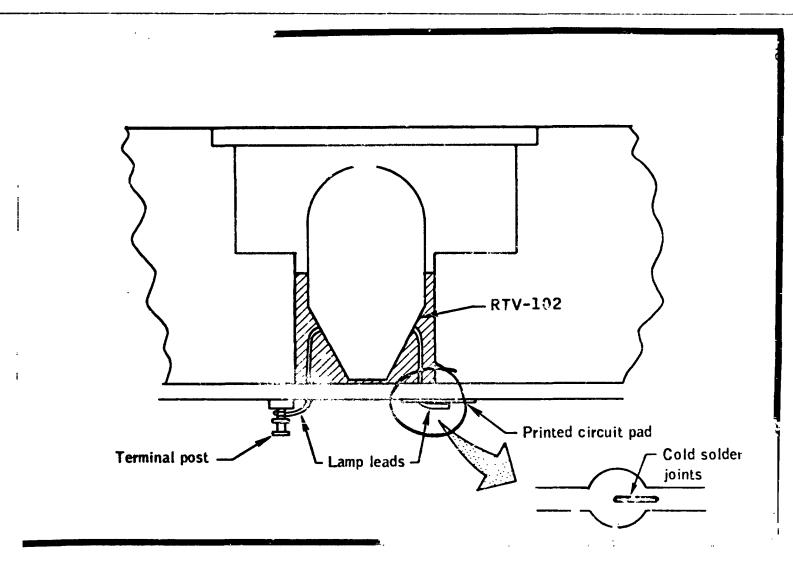


FIG. 2.2.15-1 LAMP ASSEMBLY

...

N). 2.2.16	TITLE: ENTRY MONITOR SYSTEM STOPPED SCRIBING WHEN INITIALIZED	
SYSTEM:	CM MISSION: APOLLO 10	
SUBSYSTEM:	EMS EVENT TIME: 190:30	
PROBLEM:	THE STYLUS OF THE ENTRY MONITOR STOPPED SCRIBING WHILE THE SCROLL WAS BEING DELVEN TO THE ENTRY PATTEEN FOLLOWING & SUCCESSFUL COMPLETION OF THE PRE-ENTRY TESTS. THE SCROLL WAS SLEWED BACK AND FORTH, AND THE STYLUS BEGAN TO CUT THROUGH THE EMULSION ON THE SCROLL. THE TRACE OF ACCELERATION VERSUS VELOCITY WAS NORMAL THROUGHOUT ENTRY.	3
	THE EMULSION USED ON THE SCROLL FILM IS A LATEX RUBBER/SOAP BASE. THE FORMULATION OF THE SOAP, WHICH WAS COMMERCIALLY PROCURED, WAS RECENTLY CHANGED WITH URIC ACID BEING ADDED. THIS ADDITION CAUSES THE EMULSION TO HARDEN BY A CHEMICAL REACTION WITH THE GELATINOUS FILM ON THE MYLAR SCROLL.	
ACTION:	NO CHANGE WAS PLANNED FOR APOLLO 11 OR 12, HOWEVER, FOR SUBSEQUENT VEHICLES, EITHER THE SCROLL EMULSION BASE WILL BE MADE USING THE ORIGINALLY FORMULATED SOAP OR PRESSURE- SENSITIVE PAPER WHICH WAS RECENTLY QUALIFIED WILL RE USED FOR THE SCROLL.	
ORGANIZATION: REFERENCES:	APOLLO 10 MISSION FAILURE AND ANOMALY LISTING RESOLUTION: CLOSED DATE:	
	REV:	
		65

-

SYSTEM: CM       MISSION: APOLLO 10         SUBSYSTEM: TELECOMMUNICATIONS       EVENT TIME: 192:03         PROBLEM:       THE VHF RECOVERY BEACON ANTENNA DID NOT PROPERLY DEPLOY. RECOVERY PHOTOGRAPHS SHOW THAT THE RADIATING ELEMENT AND THREE GROUND-PLANE RADIALS WERE NOT PROPERLY DEPLOYED. HOWEVER, RP SIGNALS FROM THE BEACON WERE RECEIVED BY THE RECOVERY FORCES.         THE ANTENNA DID NOT DEPLOY BECAUSE ONE RADIAL WAS CAUGHT UNDER THE OUTBOARD EDGE OF RAMP SHOWN IN FIGURE 2.2.17-1.         ACTION:       NO CHANGE IS REQUIRED FOR APOLLO 11; HOWEVER, AN ENGINEERING STUDY HAS LEEN INITIATED TO CONSIDER MODIFICATION OF THE RAMP.         ORGMNIZATION:       5-2490 REFERENCES:       DATE: REV:	NO. 2.2.17	TITLE: VHF BEACON ANTENNA DID NOT DEPLOY
PROBLEM:       THE VHF RECOVERY BEACON ANTENNA DID NOT PROPERLY DEPLOY. RECOVERY PHOTOGRAPHS SHOW THAT THE RADIATING ELEMENT AND THREE GROUND-PLANE RADIALS WERE NOT PROPERLY DEPLOYED. HOWEVER, RF SIGNALS FROM THE BEACON WERE RECEIVED BY THE RECOVERY PORCES.         THE ANTENNA DID NOT DEPLOY BECAUSE ONE RADIAL WAS CAUGHT UNDER THE OUTBOARD EDGE OF RAMP SHOWN IN FIGURE 2.2.17-1.         ACTION:       NO CHANGE IS REQUIRED FOR APOLLO 11; HOWEVER, AN ENGINEERING STUDY HAS LEEN INITIATED TO CONSIDER MODIFICATION OF THE RAMP.         ORGANIZATION:       5-2490 REFERENCES:         REFERENCES:       APOLLO 10 MISSION FAILURE AND ANOMALY LISTING         RESOLUTION:       CLOSED         DATE:         REV:	SYSTEM:	CM MISSION: APOLLO 10
THAT THE RADIATING ELEMENT AND THREE GROUND-PLANE RADIALS WERE NOT PROPERLY DEPLOYED.         HOWEVER, RF SIGNALS FROM THE BEACON WERE RECEIVED BY THE RECOVERY FORCES.         THE ANTENNA DID NOT DEPLOY BECAUSE ONE RADIAL WAS CAUGHT UNDER THE OUTBOARD EDGE OF RAMP SHOWN IN FIGURE 2.2.17-1.         ACTION:       NO CHANGE IS REQUIRED FOR APOLLO 11; HOWEVER, AN ENGINEERING STUDY HAS LEEN INITIATED TO CONSIDER MODIFICATION OF THE RAMP.         ORGANIZATION:       5-2490         REFERENCES:       APOLLO 10 MISSION FAILURE AND ANOMALY LISTING         RESOLUTION:       CLOSED         DATE:       REV:	SUBSYSTEM:	TELECOMMUNICATIONS EVENT TIME: 192:03
ACTION:       NO CHANGE IS REQUIRED FOR APOLLO 11; HOWEVER, AN ENGINEERING STUDY HAS LEEN INITIATED TO CONSIDER MODIFICATION OF THE RAMP.         ORGANIZATION:       5-2490 REFERENCES: APOLLO 10 MISSION FAILURE AND ANOMALY LISTING       RESOLUTION: CLOSED       DATE: REV:	PROBLEM:	THAT THE RADIATING ELEMENT AND THREE GROUND-PLANE RADIALS WERE NOT PROPERLY DEPLOYED.
ORGANIZATION: 5-2490 REFERENCES: APOLLO 10 MISSION FAILURE AND ANOMALY LISTING RESOLUTION: CLOSED DATE: REV:		
ORGANIZATION: 5-2490 REFERENCES: APOLLO 10 MISSION FAILURE AND ANOMALY LISTING REFERENCES: APOLLO 10 MISSION FAILURE AND ANOMALY LISTING		
ORGANIZATION: 5-2490 REFERENCES: APOLLO 10 MISSION FAILURE AND ANOMALY LISTING REFERENCES: APOLLO 10 MISSION FAILURE AND ANOMALY LISTING	ACTION:	NO CHANCE IS REQUIRED FOR ADOLLO 11. HOWEVER AN ENCINEERING STUDY HAS DEEN INITIATED
REFERENCES: APOLLO 10 MISSION FAILURE AND ANOMALY LISTING RESOLUTION: CLOSED DATE: REV:		
REFERENCES: APOLLO 10 MISSION FAILURE AND ANOMALY LISTING RESOLUTION: CLOSED DATE: REV:		
REFERENCES: APOLLO 10 MISSION FAILURE AND ANOMALY LISTING RESOLUTION: CLOSED DATE:		
REFERENCES: APOLLO 10 MISSION FAILURE AND ANOMALY LISTING RESOLUTION: CLOSED DATE:		
		RESUBILION: CLOSED DATE.
		REV:
		66

1

-

. .

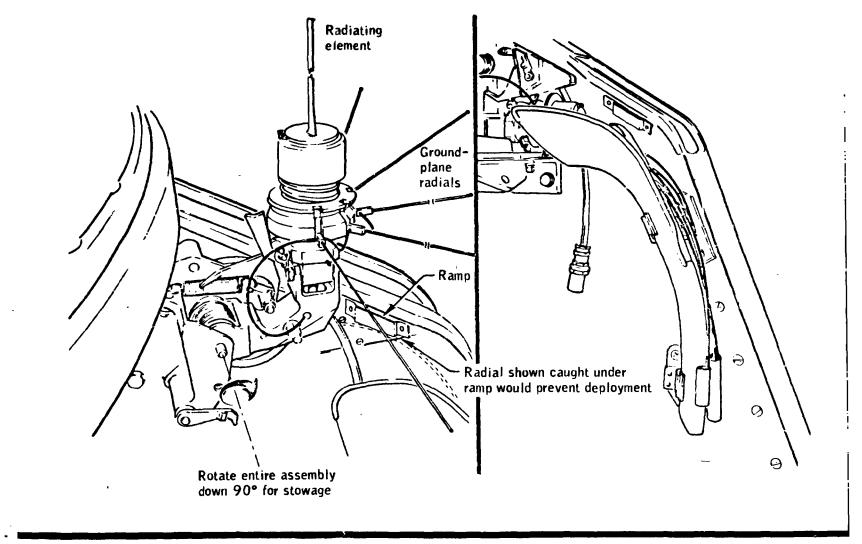
-

...

### ANOMALY 2.2.17

# IITLE: VHF BEACON ANTENNA DID NOT DEPLOY

٠



### FIG. 2.2.17-1 VHF RECOVERY BEACON ANTENNA DEPLOYED

•• •

being the straight to an exception of the second straight to the second straight to the second straight to the

. .

NO. 2.2.18		TITLE: TWO	RETAINING	SPRINCS	ON TUNNI	EL CHARGE	E HOLDER	RING DID NO	OT CAPTURE	
SYSTEM:	СМ							MISSION: AI	POLLO 10	
SUBSYSTEM:	STRUCTURE							EVENT TIME: 10	08:24	
PROBLEM:	THE MINUS Y PLUS Y HOLDE IN A POSITIO VELOPE AREA.	R WAS CAL	PTURED (FI	G.2.2.18	-1), ALTH	ЮИСН ТНЕ	REALIGH 2	MAS NOT CAL	ניתים שד תים מוושים	MAINED 1-
·	EVEN THOUGH THE TWO CHARGE HOLDER SEGMENTS ARE RESTRAINED AT ONE END, THERE IS A REMOTE POSSIBILITY OF A FREE CHARGE HOLDER DAMAGING THE FABRIC COMPONENTS OF THE EARTH LANDING SYSTEM. AS A RESULT OF ONE OF THE HOLDERS ON APOLLO 9 COMING FROM THE GROOVE AND BEING IN THE HAZARDOUS ENVELOPE, FOUR SPRING RETENTION DEVICES WERE INSTALLED ON APOLLO 10 TO INCREASE THE PROBABILITY OF CAPTURING THE CHARGE HOLDERS.									
	A MARGINAL SI TWO DID NOT. THE RING FOLI FOR A NORMALS BE MARKEDLY I WILL WORK.	A MATHE LOW THE 1 SEPARATIO	INATICAL AND INTELS AN	NALYSIS ] LTHOUGH ] FH MODEL	NDICATES THE PRESS ITSELF D	URE WAS	ESSURE I WORSE ON	N THE TUNNE APOLLO 10	L AREA WILL THAN IT WILL	MAKE BE
				ŗ						
ORGANIZATION: REFERENCES:	5-2490 APCLLO 10 MIS	SION FAI	LURE AND	NOMALY T	TSTINC	RESOLUTIO	N: CLOSE	D	DATE:	
					101100				REV:	
										68
L				<u></u>		· · · · · · · · · · · · · · · · · · ·				

.

ANOMALY 2.2.18

TITLE: TWO RETAINING SPRINGS ON TUNNEL CHARGE HOLDER RING DID NOT CAPTURE

ACTION: BASED ON THE APOLLO 10 FLIGHT EXPERIENCE, GROUND TESTS, AND ANALYTICAL RESULTS, THERE IS STILL A PROBABILITY THAT THE SPRINGS WILL NOT CAPTURE. THE PROBABILITY OF CAPTURE MAY BE HIGHER ON APOLLO 11 THAN IT WAS ON APOLLO 10. IN ANY EVENT, THE RISK OF A CATASTROPHIC FAILURE IS EXTREMELY SMALL. THE CHARGE HOLDERS ARE UNLIKELY TO DETACH COMPLETELY AND, THEREFORE, CANNOT CAUSE MAJOR DAMAGE TO THE PARACHUTES. THE POSSIBILITY OF ABRASION OF A RISER LINE EXISTS; BUT, BASED ON ANALYSIS AND THE EXPERIENCE OF APOLLO 9 AND APOLLO 10, THIS ALSO IS SMALL.

antinanti antina di mandre antinanti antina contra contra da forma da contra da tra contra da contra da contra

ON IN-LINE VEHICLES, A BETTER MEANS OF RETAINING THE CHARGE HOLDER IS BEING STUDIED.

~

ANOMALY 2.2.18

#### TITLE: TWO RETAINING SPRINGS ON TUNNEL CHARGE HOLDER RING DID NOT CAPTURE

.

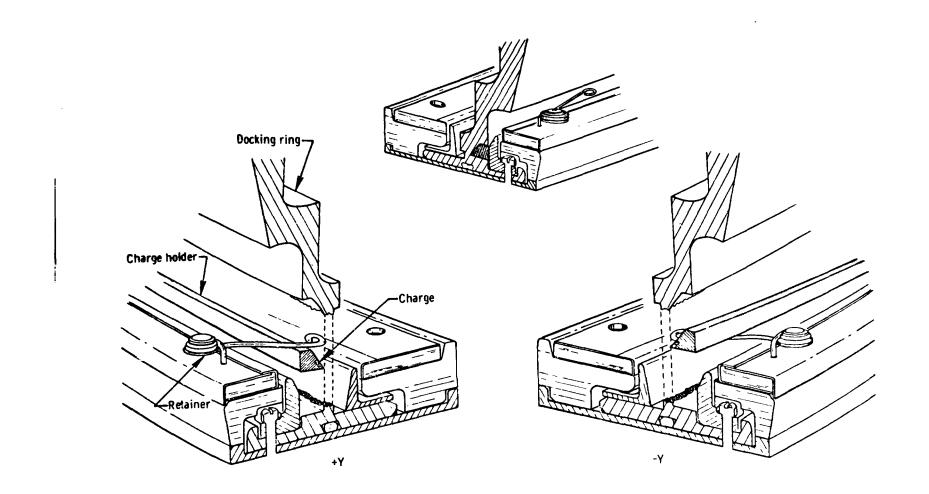


FIG. 2.2.18-1 CHARGE HOLDER RETENTION

**.** .

70

.

. .

٠

NO. 2.2.19	9 TITLE: SLOW-DOWN OF ONBOARD TAPE RECORDER DURING ENTRY		
SYSTE	EM. CM MISSION: <sub>F</sub>	APOLLO 10	
SUBSYSTE	EM: INSTRUMENTATION EVENT TIME: F	RE-ENT'RY	
PROBLEM:	THE DATA STORAGE EQUIPMENT EXPERIENCED LOSS OF DATA THREE TIMES DURING ENTR IN A LOSS OF APPROXIMATELY 33 SECONDS OF RECORDED PCM DATA AND 2 SECONDS OF DATA.	RY, WHICH RESUL RECORDED VOIC	JTED E
	TESTING OF THE RECORDER HAS REVEALED THAT AN OUTSIDE-TO-INSIDE PRESSURE DIF PSI IS SUFFICIENT TO DEFORM THE COVER, CAUSING IT TO CONTACT THE TAPE REELS	FERENTIAL OF 2	2.25
	THE RECORDER VENT VALVE IS SPECIFIED TO OPERATE AT 2.0 ±0.5 PSI DIFFERENTIA CEPTANCE TEST DATA ON THE APOLLO 10 VENT VALVE SHOWS A CRACKING PRESSURE OF HOWEVER, THIS PRESSURE DEFORMED THE COVER SUFFICIENTLY TO CONTACT THE REEL	2.40 PSTD.	AC-
ACTION:	AN IN-LINE CHANGE WILL BE IMPLEMENTED TO SELECT VALVES THAT CRACK ON THE LOSPECIFICATION TO INSURE NO RECURRENCE OF THIS PROBLEM.	W SIDE OF THE	
ORGANIZATIO REFERENCE	N: 5-2490 S: APOLLO 10 MISSION FAILURE AND ANOMALY LISTING RESOLUTION: CLOSED	DATE :	. <u></u>
		REV:	
			71
میں بین میں			<u> </u>

τ,

~

ه د است. د ۲ د <sub>ا</sub> د ۲ م (۱۹۹۳) ۲۰ م

-

-

1

NO. 2.2.20		TITLE: EVA	STRUT BR	RACE NOT	IN STOWE	D POSITION F	OR LAUNCH		
SYSTEM	I: CM	I					MISSI	ON: APOLLO 10	
SUBSYSTEM	l: EV	ΥA					EVENT TI	ME: LAUNCH	
	IS RE IN TH	TABILIZER, WHICH MOVED, WAS CONNEC E STOWED POSITION PROPERLY STOWED T	TED DURIN TO ALLOW	IG THE LA I STROKIN	UNCH (FI IG OF THE	G.2.2.20-1). COUCH STRUT	THE STABILI	ZER SHOULD HAV	E BEEN
ACTION:	A SPE QUENT	CIFIC MANDATORY I MISSIONS.	NSPECTION	POINT H	IAS BEEN	ADDED TO THE	PREINGRESS	CHECKLIST FOR	SUBSE-
	MSC S TECHN	0 UMMARY OF MISSION ICAL DEBRIEFING O 10 MISSION FAIL			ISTING	RESOLUTION:	CLOSED	DATE: REV:	
		······································							72

.

.....

. ~

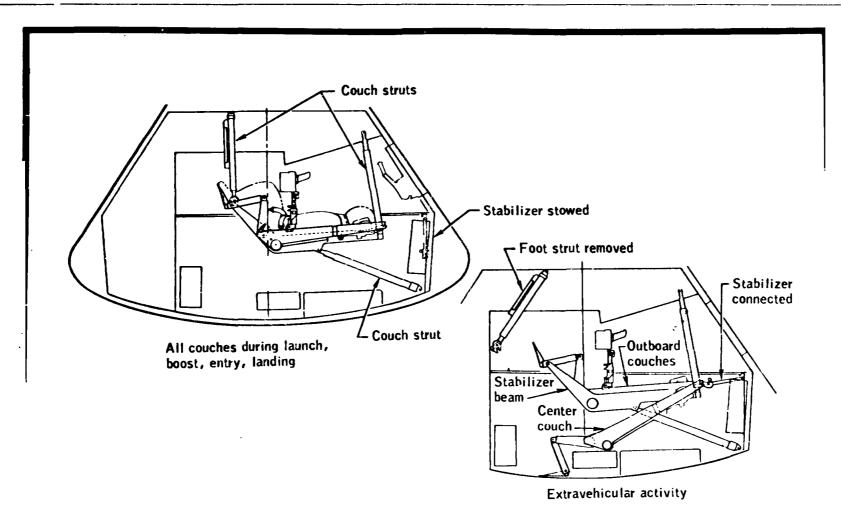
ANOMALY 2.2.20

TITLE :

١

.

EVA STRUT BRACE NOT IN STOWED POSITION FOR LAUNCH



#### FIG. 2.2.20-1 STABILIZER USAGE

NO. 2.2.21

TITLE: GYRO DISPLAY COUPLER PERFORMANCE

SYSTEM: CM

SUBSYSTEM: INSTRUMENTATION

MISSION: APOLLO 10

EVENT TIME: MISSION

PROBLEM: THE GYRO DISPLAY COUPLER WAS REPORTED TO DRIFT EXCESSIVELY IN ROLL AND YAW (APPROXIMATELY 5 DEGREES IN 20 MINUTES). ATTITUDES DISPLAYED BY THE GYRO DISPLAY COUPLER AND THE INERTIAL MEASUREMENT UNIT WERE COMPARED AFTER EARTH ORBITAL INSERTION, INDICATING DIFFERENCES OF LESS THAN 0.1 DEGREES IN ALL AXES. THESE VALUES AND CREW COMMENTS INDICATE PROPER PERFOR-MANCE EARLY IN THE MISSION.

> A SIMPLIFIED BLOCK DIAGRAM OF THE STABILIZATION AND CONTROL SYSTEM SHOWING THE FUNCTIONS OF THE GYRO DISPLAY COUPLER AND THE SPACECRAFT CONTROL LOOPS IS SHOWN IN FIGURE 2.2.21-1. ONE OF THE TWO GYRO ASSEMBLIES PROVIDES ONLY RATE INFORMATION AND IS NORMALLY USED TO DRIVE THE GYRO DISPLAY COUPLER. THE OTHER GYRO ASSEMBLY CAN PROVIDE EITHER RATE OR ATTITUDE ERROR, AT CREW OPTION, AND CAN BE SELECTED TO DRIVE THE GYRO DISPLAY COUPLER.

THE APOLLO 10 GYRO DISPLAY COUPLER WAS DRIVEN BY BOTH GYRO ASSEMBLIES, AND THE CREW REPORTED SIMILAR INDICATIONS FROM EACH, THEREFORE ISOLATING THE CAUSE OF THE DRIFT TO THE GYRO DISPLAY COUPLER.

THE SPECIFICATION FOR THE GYRO DISPLAY COUPLER CONTAINS ALLOWABLE ATTITUDE DISPLAY DEVIA-TIONS FOR ATTITUDE AND TRANSLATION MANEUVERS, FOR ASCENT, AND FOR ENTRY. IT DOES NOT CONTAIN AN ALLOWABLE VALUE FOR LONG-TERM CONSTANT ATTITUDE DRIFT. A VALUE OF 10 DEG/HOUR IS CONSIDERED REASONABLE FOR THE SYSTEM.

ORGANIZATION: 5-2490 REFERENCES: MSC SUMMARY OF MISSION PROBLEMS TECHNICAI DEBRIEFINGS CREW BRIEFING APOLLO 10 MISSION FAILURE AND ANOMALY LISTING

RESOLUTION: CLOSED

DATE:

REV:

ANOMALY 2.2.21

#### TITLE: GYRO DISPLAY COUPLER PERFORMANCE

ACTION: THE GYRO DISPLAY COUPLER IS NOT USED TO CONTROL ANY SPACECRAFT MANEUVERS. IF THE INERTIAL MEASUREMENT SYSTEM IN THE PRIMARY GUIDANCE FAILS, THE CREW CAN MANUALLY MANEUVER TO THE DESIRED INERTIAL ATTITUDE AND THEN ALLOW THE STABILIZATION AND CONTROL SYSTEM TO AUTO-MATICALLY MAINTAIN ATTITUDE. TO MINIMIZE DRIFT EFFECT WHEN THE GYRO DISPLAY COUPLER IS TO BE USED FOR A MANEUVER, IT SHOULD BE ALIGNED AS NEAR IN TIME TO THE MANEUVER AS IS PRACTICABLE

THE TWO GYRO ASSEMBLIES AND THE GYRO DISPLAY COUPLER WERE REMOVED FROM THE SPACECRAFT AND RETURNED TO THE VENDOR FOR INDIVIDUAL ACCEPTANCE TESTS AND A SYSTEM TEST.

ALL THREE UNITS PASSED INDIVIDUAL TESTS WITH NO DISCREPANCIES WHICH COULD HAVE CAUSED THE REPORTED INFLIGHT PERFORMANCE. THE GYRO DISPLAY COUPLER WAS THEN OPERATED ALONE WITH THE INPUTS SET AT ZERO. IRIFT RATES WERE 2, 4, AND 1 DEG/HR FOR PITCH, YAW, AND ROLL, RESPECTIVELY. A GYRO PACKAGE WAS THEN CONNECTED, AND THE SYSTEM WAS OPERATED ON A TEST STAND. UNDER QUIESCENT OPERATION, WITH NO GYRO INPUTS, THE PERFORMANCE WAS THE SAME AS THAT RECORDED ABOVE. FINALLY, A RUN WAS MADE SIMULATING PASSIVE THERMAL CONTRC'. IN WHICH A 20 DEG/HR ROLL RATE WAS INTRODUCED. THE DRIFTS RECORDED WERE 5.1 AND 5.0 DEG/HR FOR PITCH AND YAW, RESPECTIVELY. THE DRIFT RATES EXPERIENCED DURING THESE TESTS ARE NOT INDICATIVE OF THE PERFORMANCE REPORTED INFLIGHT. IT IS POSSIBLE THAT THE ACTUAL DIVERGENCE OF THE ATTITUDE INDICATOR WAS NOT AS RAPID AS IT APPEARED BECAUSE NO ATTEMPT WAS MADE TO MEASURE DRIFT ACCURATELY.

## ANOMALY 2.2.21

-

## TITLE: GYRO DISPLAY COUPLER PERFORMANCE

مر مدر بر

.

0 \*

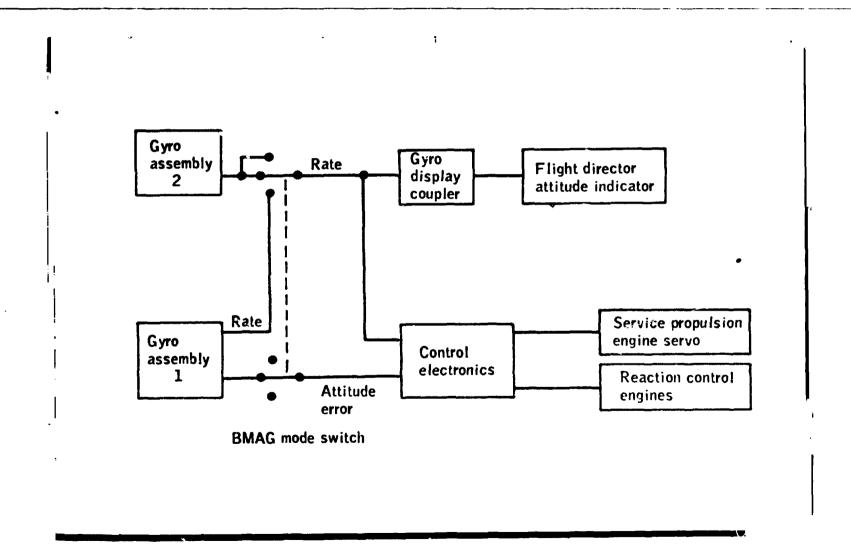


FIG. 2.2.21-1 STABILIZATION AND CONTROL SYSTEM

and the second second

NO. 2.2.22	TITLE: CHLORINE AMPULE LEAKAGE		
SYSTEP	I:CM MISSION: APO	LLO 10	
SUBSYSTEM	EVENT TIME:		
PROBLEM:	DURING ONE CHLORINE INJECTION, CHLORINE SOLUTION LEAKED FROM THE FITTING AND AMPULE WOULD NOT BACK-FILL WITH WATER WHEN THE PLUNGER WAS UNSCREWED.	THE BUFFER	
ACTION:	THE FLIGHT AMPULES USED AND UNUSED, WERE EXAMINED FOR DEFECTS, AND NO ANOMALO WERE FOUND.	OUS CONDITIC	DNS
	THE PROBLEM WAS PROBABLY CAUSED BY A PROCEDURAL ERROR; THE NEEDLE WAS NOT FUI INTO THE RUBBER GLAND AND DID NOT PENETRATE INTO THE WATER. THIS COULD ACCOUNT THE LEAKAGE OF THE CHLORINE AND FAILURE TO OBTAIN WATER IN THE BUFFER AMPULE.	UNT FOR BOTH	2 H
ORGANIZATION REFERENCES	APOLLO 10 MISSION FAILURE AND ANOMALY LISTING	DATE:	
	MSC 30-DAY REPORT MSC SUMMARY OF MISSION PROBLEMS	REV:	
			77
			<u> </u>

•

-

NO. 2.2.23	TITLE: DIGITAL EVENT TIMER	MISCOUNTS			
SYSTEM:	CM	MISSIO	N: APOLLO 10		
SUBSYSTEM:		EVENT TIM	E:		
PROBLEM:	THE DIGITAL EVENT TIMER ON PANEL 1 ADVANCED A TOTAL OF 2 MINUTES DURING THE COUNT FOR FIRST MIDCOURSE CORRECTION. AT OTHER TIMES, THE TENS OF SECONDS FAILED TO AN				
	THE INCREMENTS OF TIME ARE ELECTRICALLY ADVANCED THROUGH A CIRCUIT ACTIVATED WHEN A CON- DUCTOR SEGMENT CONTACTS A BRUSH IN EACH REVOLUTION OF THE UNITS WHEEL.				
	THE TENS OF SECONDS PROBLEM WAS DUPLICA MODES. INSPECTION DISCLOSED THAT THE U HAD FLAKED AND CONTAMINATED THE UNITS T BETWEEN THE TAB AND BRUSH WOULD HAVE PR	NITS WHEEL HAD BEEN RUBBED BY TH AB AND BRUSH ASSEMBLY (SEE FIG.2	E MOTOR GEAR; PAINT		
ACTICN:	THE 2-MINUTE JUMP WAS NOT DUPLICATED, AND NO CONDITION WAS FOUND IN THE TIMER THAT COULD HAVE PRODUCED THE JUMP. SINCE THIS TIMER IS SENSITIVE TO ELECTRICAL NOISE, THE MOST PROBABLE CAUSE WAS A SPURIOUS MOISE INPUT.				
	A SCREENING TEST HAD BEEN DEVELOPED FOR THE CAPABILITY OF THE TEST TO ISOLATE U				
ORGANIZATION:	5-2490 MSC FAILURE AND ANOMALY LISTING,	RESOLUTION: CLOSED	DATE		
NEFERENCES:	JUNE 1969		RE		
			78		

.

..

.

ANOMALY 2.2.23

### TITLE: DIGITAL EVENT TIMER MISCOUNTS

. . . . . . . . .

.

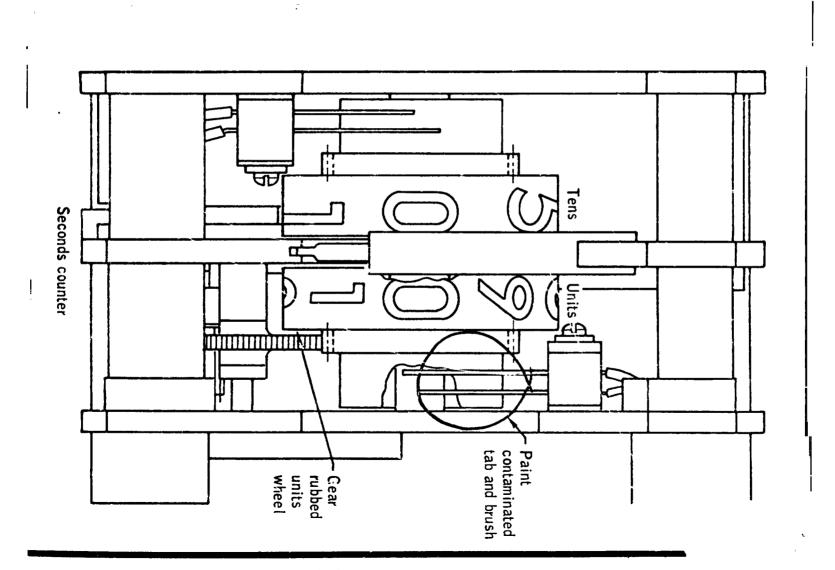


FIG. 2.2.23-1 DIGITAL EVENT TIMER

79

NO. 2.2.24	TITLE: SUIT HEAT EXCHANG	GER WICK DIFFICULT TO SERVICE	
SYSTEM:	СМ	MISSION: A	POLLO 10
SUBSYSTEM:	ECU	EVENT TIME: T	-38:45
PROBLEM:	PROCEDURE FOR THE SUIT HEAT EXCHANG EXPERIENCED IN OBTAINI' COMPLETE W HEAT EXCHANGER. FOLLO' NG EACH ATT WITH WATER INJECTION FRESSURE HIGHE THROUGH. THE TIME REQUIRED FOR RES	SSIVE AMOUNT OF WATER WAS REQUIRED DURI ER OF THE ENVIRONMENTAL CONTROL UNIT. ETTING OF THE "AIR-BLOCKING SINTERED PL EMPT, UNACCEPTABLE GAS LEAKAGE OCCURRED R THAN NORMAL WAS SUCCESSFUL IN PREVENT ERVICING OPERATIONS CAUSED THE PERFORMA EW CHECKLIST, AND COMMUNICATION TESTS T	DIFFICULTY WAS ATE", IN THE SUIT . A SERVICING ING GAS BREAK- NCE OF THE SUIT
ACTION:		ISSUED WHICH CONTAINS SERVICING PROCEDU UDE CHAMBER TESTS, AND THE WICK BREAKTH	
		~	
ORGANIZATION: REFERENCES:	5-2490 MSC 5-DAY REPORT, P. 10 APOLLO 11 FRR	RESOLUTION: CLOSED	DATE: REV:
			80-

....

NO. 2.2.25	TITLE: CREW REPORTED LM WATE	R CONTAINED AIR
SYSTE	M: LM	MISSION: APOLLO 10
SUBSYSTE	M: CREW SYSTEM	EVENT TIME:
PROBLEM:	TO PRESSURIZE THE WATER SYSTEM PERMEATES WITHIN 100 HOURS AFTER SERVICING. AS TH IS RELEASED. THE FIRST WATER WITHDRAWN STAGING, THE MIXTURE SHOULD HAVE CONTAIN	DRINKING WATER CONTAINED GAS. THE NITROGEN USED THE TANK BLADDER, AND THE WATER BECOMES SATURATED E ABSOLUTE PRESSURE IS REDUCED THE DISSOLVED NITROGE SHOULD HAVE CONTAINED ABOUT 12 PERCENT OF GAS. AT ED 6.3 PERCENT NITROGEN BECAUSE OF THE REDUCED WATEF OSE, WATER GUN, AND CONNECTING PLUMBING WERE NOT ITIALLY ADD TO THE PROBLEM.
ACTION:	PRELAUNCH PROCEDURES HAVE BEEN CHANGED	O INCLUDE SERVICING THE WATER HOSE AND CONNECTING
	CONSIDERATION IS BEING GIVEN TO EMPLOYIN	NG A GAS SEPARATOR WHICH FITS IN THE DRINKING LINE.
ORGANIZATIO REFERENCES	N5-2490 Smsc failure and anomaly Listing June 1969	RESOLUTION: CLOSED DATE: REV:
		81
- <u></u>		81

ها ومواجعة محمد والمربعة المربعة والمحمد والمحمد والمحمد والمحمد والمحمد والمحمد والمحمد والمحمد والمحمد والمحمد

~

ANOMALY 2.2.25

#### TITLE: CREW REPORTED LM WATER CONTAINED AIR

.

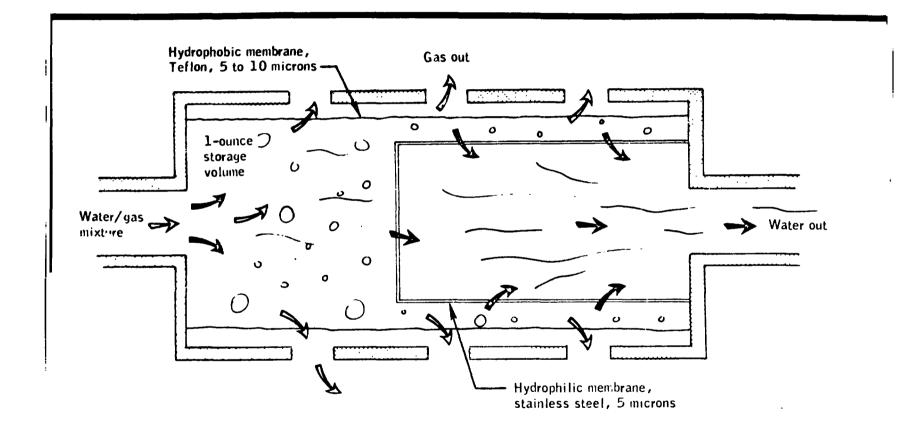


FIG. 2.2.25-1 WATER/GAS SEPARATION MEMBRANE.

Service on the spin had made as a s

,

		ANO	MALY REPORT		
<b>10.</b> 2, 2.26		TITLE: HIGH NOISE LEVEL IN	N LM CABIN		
SYSTEM:	LM			MISSION: APOLLO	10
SUBSYSTEM:	STR	UCTURE		EVENT TIME:	
PROBLEM:	THE	NOISE LEVEL WAS HIGH IN THE LM.			
	1.	THE S-BAND ANTENNA SOUNDED AS I WAS MOVED.	F IT HAD BAD BEARINGS AND I	T SHOOK THE LM WHE	NEVER IT
		THE STEERABLE ANTENNA WA CHAMBER TESTS; THE LM-4 ANTENNA ON LM-3, BECAUSE THE ANTENNA WAS			
	2.	THE CABIN AIR FANS WERE EXCESSIV	VELY NOISY; THE CREW TURNED	THEM OFF AFTER 30	MINUTES.
		THE CREW STATED THAT THE	E CABIN FANS WERE NOT NEEDE	D.	
	3.	THE GLYCOL PUMPS WERE EXCESSIVE	LY NOISY.		
		TESTS WERE PER ORMED ON TO ISOLATE THE PUMP FROM THE TUI ONLY SLIGHTLY REDUCED. FURTHER APPEAR PRACTICAL. THEREFORE, EX SLEEP PERIODS.	MODIFICATION TO THE LUNAR	OR; HOWEVER, NOISE MODULE HARDWARE DO	E WAS DES NOT
ORGANIZATION: REFERENCES:		490	RESOLUTION: CLOSE	D DA	TE:
REFERENCES	MSC-FAILURE AND ANOMALY LISTING JUNE 1969			R	EV:
					83
			<del></del>		

٠

....

15 F # 30 1

4. . .

and and all the second to the second s

-

NO. 2.2.27	: TITLE: YAW RATE GYRO OUTPUT E	RROR	
SYSTEM:	LM	MISSION: APO	DLLO 10
SUBSYSTEM:	INSTRUMENTATION	EVENT TIME: 98	:47 GET
PROBLEM:	THE OUTPUT FROM THE YAW RATE GYRO DID NO DURING THE 50 SECOND PERIOD PRIOR TO STA EXAMPLE IN ONE 12 SECOND PERIOD, THE GYRO DURING THIS PERIOD, THE ACTUAL VEHICLE R NORMAL BOTH BEFORE AND AFTER THE PERIOD AROUND STAGING.	GING AND SEVERAL SECONDS AFTER STAC D APPEARED TO HANG UP AT MINUS 1.7 ATE WAS 0.2 DEG/SEC. THE GYRO OUTI	GING. FOR DEG/SEC. PUT APPEARS
ACTION:	THE HISTORY OF THE GYROS ON APOLLO 11 WA THE POSSIBILITY OF PERFORMING ADDITIONAL BEING CONSIDERED.		
ORGANIZATION: REFERENCES:	5-2490 MSC FAILURE AND ANOMALY LISTING, JUNE 1969	RESOLUTION: CLOSED	DATE: REV:
			84
			I

#### ANOMALY 2.2.27

# TITLE: YAW RATE GYRO OUTPUT ERROR

**PRIOR TO INSTALLATION, EACH GYRO IS SUBJECTED TO "STICTION" AND CROSS-COUPLING TESTS WHICH EXERCISE IT WELL BEYOND THE RATES NORMALLY EXPERIENCED IN FLIGHT.** ONCE INSTALLED, THE ONLY **TESTS PERFORMED ARE ELECTRICAL TORQUING TESTS USING THE BUILT-IN TEST CIRCUITS.** 

A MECHANICAL CAUSE OF THE TROUBLE APPEARS MORE LIKELY, SINCE CLEARANCES OF 0.0002 TO 0.0003 INCH EXIST BETWEEN THE FLOAT AND CASE. IF A PARTICLE OF CONTAMINATION BECAME LODGED IN THIS SPACE, IT COULD CAUSE A TEMPORARY OFFSET AND COULD HAVE BEEN REMOVED DURING THE HIGH RATES FOLLOWING STAGING.

NO GYRO FAILURES CAUSED BY CONTAMINATION HAVE OCCURRED AFTER ACCEPTANCE; HOWEVER, EIGHT REJECTIONS ASSOCIATED WITH CONTAMINATION HAVE BEEN EXPERIENCED BY THE VENDOR. ONE OF THOSE OCCURRED ON THIS GYRO DURING BUILDUP WHEN IT FAILED A "STICTION" TEST. THE UNIT WAS REBUILT BUT AGAIN FAILED BECAUSE OF A BELLOWS LEAK. FINALLY, AFTER A SECOND REBUILDING, IT PASSED ACCEPTANCE. BECAUSE OF THIS HISTORY, THE SUSPECTED CAUSE OF THE MALFUNCTION IS CONTAMINATION.

.

-

			and the second	
NO. 2.2.28	TITLE: INSTRUMENTATION	DISCREPANCIES		
SYSTEM	: LM	MISSIO	APOLLO 10	
SUBSYSTEM	:	EVENT TIM	:	
	CHAMBER PRESSURE SWITCHES CHAMBER PRESSURE SWITCHES IN THE REACTION CONTROL SYST FAILED CLOSED. SWITCH B3D FAILED CLOSED DURING THE INITIAL HOT-FIRE CHECKOUT. SHOR AFTER UNDOCKING, SWITCH B4U FAILED FOR APPROXIMATELY 2 HOURS, THEN LATER FAILED CLOSE PERMANENTLY. DURING THE ASCENT PROPULSION FIRING TO DEPLETION, SWITCH B2U FAILED CL FOR APPROXIMATELY 2 MINUTES, THEN RECOVERED AND OPERATED PROPERLY. AFTER THE ASCENT PROPULSION FIRING TO DEPLETION, SWITCH A2D FAILED CLOSED FOR 13 SECONDS, AND LATER, ALU BECAME ERRATIC.			
		RST MANNING, THE WATER/GLYCOL PUMP SW GLYCOL TEMPERATURE WAS ZERO. AT 94 HO EMPERATURE READING WAS NORMAL.		
REACTION CONTROL SYSTEM - A DR 106-1/2 HOURS. AT 108-1/2 HOU OF THE REACTION CONTROL SYSTEM		AT 103 HOURS, THE INDICATED FUEL FROM 181 TO 168 PSIA AND THEN RETURN HIS MEASUREMENT DROPPED TO ZERO. SAT CATES A MEASUREMENT ANOMALY. THE MOST VE SPLICE IN THE 26-GAGE WIRING ASSOC INTERNAL TO THE TRANSDUCER.	ED TO 181 PSIA AT ISFACTORY OPERATION F PROBABLE CAUSE	
	RADIOISOTOPE THERMAL GENERATOR CASK	THE TEMPERATURE MEASUREMENT OF THE THE READ UPPER LIMIT THROUGHOUT THE LUNA HED TO THIS MEASUREMENT FROM CASK TFM RE 2.2.28-2).	R MODULE PORTION OF	
ORGANIZATION REFERENCES	: MSC FAILURE AND ANOMALY	RESOLUTION: CLOSED	DATE:	
	LISTING, JUNE 1969		REV:	
			86	

------

ANOMALY 2.2.28

#### TITLE: INSTRUMENTATION DISCREPANCIES

CHAMBER PRESSURE SWITCHES. - THE B2U AND A2D FAILURES ARE UNIQUE, IN THAT THE SWITCHES CLOSED WITHOUT THE PRESENCE OF CHAMBER PRESSURE, WHEREAS ALL THE OTHER FAILURES WERE INITIATED BY ENGINE FIRINGS. THE FORMER FAILURES OCCURRED WHEN THE ENGINE CLUSTERS REACHED HIGH HEAT-SOAK-BACK TEMPERATURES AFTER THE EXTREMELY HIGH FIRING ACTIVITY ASSOCIATED WITH THE ASCENT PRO-PULSION FIRING. THE FAILURE MODE FOR THESE FIVE SWITCHES IS BELIEVED TO BE THE SAME AS THAT OF ONE LM-3 UNIT AND SEVERAL OTHERS DURING GROUND TESTING. PARTICULATE CONTAMINATION AND/OR PROPELLANT RESIDUE IS FORCED UNDER THE SWITCH DIAPHRAGM BY CHAMBER PRESSURE AND HOLDS THE DIAPHRAGM DEFLECTED AND THE ELECTRICAL CONTACTS CLOSED (SEE FIGURE 2.2.28-1). THE SMALL STROKE OF THE DIAPHRAGM (0.007 INCH) AND THE LOW DIAPHRAGM RESTORING FORCE GENERATED BY THE RETURN SPRING MAKE THE SWITCH EXTREMELY SUSCEPTIBLE TO FAILURE BY CONTAMINATION. REACTION CONTROL SYSTEM PERFORMANCE WAS UNAFFECTED BY THESE SWITCH FAILURES. THE ONLY CONSEQUENCE WAS THE LOSS OF CAPABILITY TO DETECT AN ENGINE FAILED OFF. NO CORRECTIVE ACTICA FOR RESOLUTION OF THE CHAMBER PRESSURE SWITCH FAILURES IS PLANNED.

GLYCOL TEMPERATURE. - THE COOLANT PUMP SWITCH IS USED TO ROUTE EITHER THE PRIMARY OR THE SECON-DARY COOLANT TEMPERATURE TO THE DISPLAY. A JUMPER ACROSS THE PUMP 1 AND PUMP 2 CONTACTS ALLOWS DISPLAY OF THE PRIMARY TEMPERATURE WHEN THE SWITCH IS IN EITHER POSITION. THEREFORE, THE MOST LIKELY CAUSE OF THE PROBLEM WAS A BROKEN JUMPER OR AN INCOMPLETE CONTACT IN THE PUMP 2 SWITCH POSITION.

CASK THERMAL SHIELD TEMPERATURE. - THE PROBABLE CAUSES OF THE FAILURE WERE A BROKEN WIRE IN THE SHIELD TEMPERATURE MEASUREMENT, A FAILED TRANSDUCER, OR A FAILURE OF THE BAROSWITCH TO TRANSFER. THE TRANSDUCER AND BAROSWITCH WERE TESTED PRIOR TO INSTALLATION AT THE LAUNCH SITE. AFTER INSTALLATION, WORK WAS PERFORMED IN THE AREA, AND () FURTHER CHECKOUT WAS PER-FORMED. FOR FUTURE MISSIONS, THE INSTRUMENTATION WIRING WILL BE CHECKED AFTER FINAL INSTALLA-TION. THE MEASUREMENT IS NOT MANDATORY FOR FLIGHT OPERATIONS, AND NO FURTHER CHANGFS WILL BE MADE. COOLING AIR IS FURNISHED TO THE CASK FROM THE LAUNCH VFHICLE INSTRUMENT UNIT THROUGH A 5-INCH DUCT. PRELAUNCH, INDICATIONS WERE THAT AIR WAS NOT BEING SUPPLIED. SINCE THE CASK ON THIS MISSION WAS NOT ACTIVATED, THE REQUIREMENT WAS WAIVED AND NO CORRECTIVE ACTION TAKEN. TESTS AT MARSHALL SPACE FLIGHT CENTER INDICATE THE MOST PROBABLE CAUSE WAS A RUPTURE OF THE DUCT AT THE UMBILICAL INTERFACE INSIDE THE INSTRUMENT UNIT WALL. DESIGN CHANGES TO CORRECT THE PROBLEM HAVE BEEN MADE BY MARSHALL.

**7.** 14

. . .

## ANOMALY 2.2.28

.

## TITLE: INSTRUMENTATION DISCREPANCIES

ت مریف این از مین دو واقع چوره بو موسطه میشد. ا

...

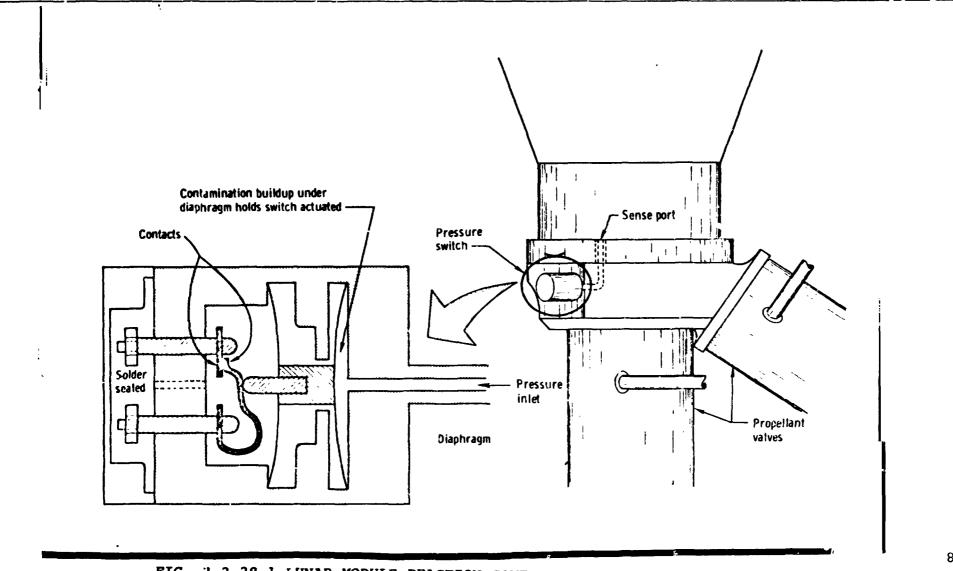


FIG. 2.2.28-1 LUNAR MODULE REACTION CONTROL SYSTEM THRUST CHAMBER SWITCH.

-----

ANOMALY 2.2.28

#### TITLE: INSTRUMENTATION DISCREPANCIES

.

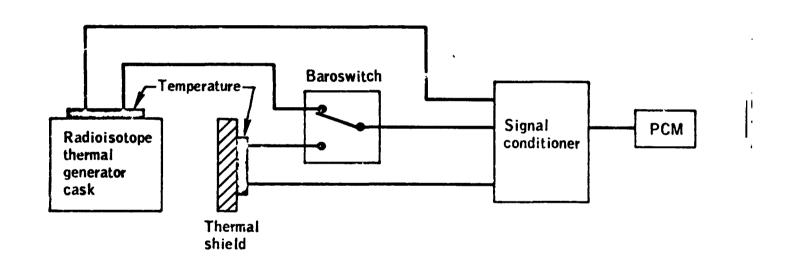


FIG. 2.2.28-? CASK TEMPERATURE

and a second second

215 3

. .

-

- 1

. . . . . .

. ...

· MAR YES I'M

- war and to PP- Bary

.

NO. 2.2.29	TITLE: BACKUP VOICE NOISE ON	OMNI IN REVOLUTION 13	
SYSTE	EM: LM	MISSION: APOLLO 10	
SUBSYSTE	M: S-BAND	EVENT TIME:	
	MISSION CONTROL CENTER WAS UNUSABLE BECAUSE TAPE RECORDED AT THE GOLDSTONE STATION SHOW RECORDED AT THE OUTPUT OF THE DEMONSTRATION	VOICE RECEIVED FROM THE LUNAR MODULE AT THE E OF LOW SPEECH LEVELS. PLAYBACK OF THE VOICE WED THAT EXCELLENT QUALITY BACKUP VOICE WAS N SYSTEM. HOWEVER, THE SPEECH LEVELS ON THE ETWORK 1 LOOPS WHICH INTERFACE WITH THE LINES LY LOW.	
	REMOTING BOTH NORMAL AND BACKUP DOWNVOICE IS NOT A STANDARD CONFIGURATION. THUS, THE	PROBLEM COULD BE DUPLICATED WAS BY SIMULTANEOUSI FROM GOLDSTONE TO THE MISSION CONTROL CENTER. TH INVESTIGATION RESULTS INDICATE THAT THE RECEIPT OPERATOR ERROR WITHIN THE GOLDSTONE STATION.	HIS
ORGANIZATIO REFERENCE		RESOLUTION: CLOSED DATE: REV:	
			90

.

-

-

NO. 2.2.30	TITLE: DRO	OP IN SIGNAL STRENGTH ON S-BAND STEERABLE ANTENNA	
SYSTEM:	LM	MISSION:	APOLLO 10
SUBSYSTEM:	S-BAND	EVENT TIME:	13TH REV.
PROBLEM:	AT ACQUISITION OF SIGN NEAR-BORESIGHT CONDITI GRADUALLY DECREASED 20 SPACECRAFT ATTITUDE CH MOVING AT THIS TIME. THE POSSIBLE CAUSES FO	OF REVOLUTION 13, THE S-BAND STEERABLE ANTENNA DID NO IAL, THE RECEIVED SIGNAL STRENGTH AT THE GROUND STAT ON FOR THE ANTENNA. OVER THE NEXT 13 MINUTES, THE ODB. A PLOT OF EXPECTED SIGNAL STRENGTH (FIG.2.2.3) IANGES AND ANTENNA GAIN PATERNS, SHOWED THAT THE ANT THE ANTENNA PERFORMED WELL BOTH BEFORE AND AFTER TH OR FAILURE OF THE ANTENNA TO MOVE WERE EITHER THAT THE ANTENNA TRACK-MODE SWITCH WAS IN THE SLEW OR OFF	ION INDICATED SIGNAL STRENGTH 0-1), CONSIDERING ENNA WAS NOT IS PERIOD. HE SERVO SYSTEM
ACTION:	CENTER - OFF; UP - AUT	FOR THE STEERABLE ANTENNA IS A THREE-POSITION SWIFC O). THE CREW REPORTED THAT THE SWITCH MAY HAVE INAL INSTEAD OF TO AUTO AT THE TIME ACQUISITION HAD BEENE	DVERTENTLY
ORGANIZATION: REFERENCES:	5-2490 MSC FAILURE AND ANOMAL LISTING JUNE 1969	RESOLUTION: CLOSED	DATE: REV:
			91

.

ANOMALY 2.2.30

TITLE: DROP IN SIGNAL STRENGTH ON S-BAND STEERABLE ANTENNA

.

. . .

منعير ويواريهن

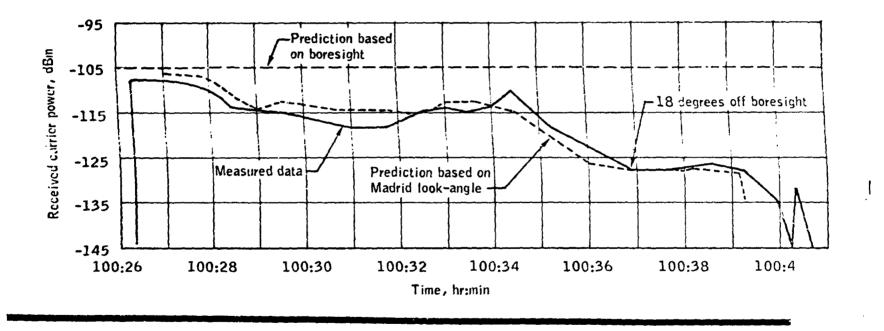


FIG. 2.2.30-1 SIGNAL STRENGTH FROM STEERABLE ANTENNA

÷ .

4

~

NO. 2.2.31	TITLE: DPS GIMBAL DRIV	E PITCH ACTUATOR FAILED	•		
SYSTEM:	LM	MISSION: 2	APOLLO 10		
SUBSYSTEM:	DPS	EVENT TIME:	100:58		
	A MASTER ALARM AND ASSOCIATED ENGINE PITCH GIMBAL FAIL WARNING WERE RECEIVED DURING THE PHASING MANEUVER. "COASTING", AN UNCOMMANDED GIMBAL MOVEMENT WHICH RESULTS WHEN THE SPRING-LOADED BRAKE FAILS TO ENGAGE AFTER REMOVAL OF DRIVE SIGNALS, HAD OCCURRED DURING CHECKOUT OF THIS GIMBAL. A RECURRENCE OF THE COASTING, WHICH IS NOT DETRIMENTAL, WAS NOT UNEXPECTED. THE TELEMETRY DATA INDICATE THAT THE PITCH AND YAW ACTUATORS BOTH DROVE AS EXPECTED. THE SMALL NUMBER OF THRUSTER FIRINGS ALSO DEMONSTRATE THAT THRUST VECTOR CONTROL WAS MAINTAINED USING THE ACTUATORS. DURING THE MANEUVER, THE GIMBAL FAIL WAS IN- DICATED AT THE TIME OF A REVERSAL IN PITCH GIMBAL MOTION.				
	BECAUSE OF THE SAMPLE RATE OF THE TELEMETRY DATA, THE TIME OF THE GIMBAL FAIL IN: CATION CANNOT BE PRECISELY ESTABLISHED, BUT THE DATA ENCOMPASS A PERIOD DURING WHICH THE GIMBAL COMMAND REVERSED (FIG.2.2.31-1)THUS, THE COASTING COULD HAVE ALLOWED GIMBAL MOVEMENT FOR 0.25 SECOND WITHOUT A COMMAND WHICH CAUSES THE FAIL INDICATION. FIGURE 2.2.31-2, SHOWS THE DESCENT ENGINE TRIM CONTROL FAILURE DETECTION LOGIC.				
	FOR APOLLO 11 AND SUBSEQUENT, THE B TIME FOR MOVEMENT WITHOUT COMMAND H	RAKE MECHANISM HAS BEEN REDESIGNED, ANN AS BEEN INCREASED TO 0.50 SECOND.	D THE ALLOWABLE		
ORGANIZATION: REFERENCES:	5-2490 MSC 5-DAY REPORT, P. 12 MSC FAILURE AND ANOMALY LISTING JUNE 1969	RESOLUTION: CLOSED	DATE: REV:		
			93		
			A		

### ANOMALY 2.2.31

•



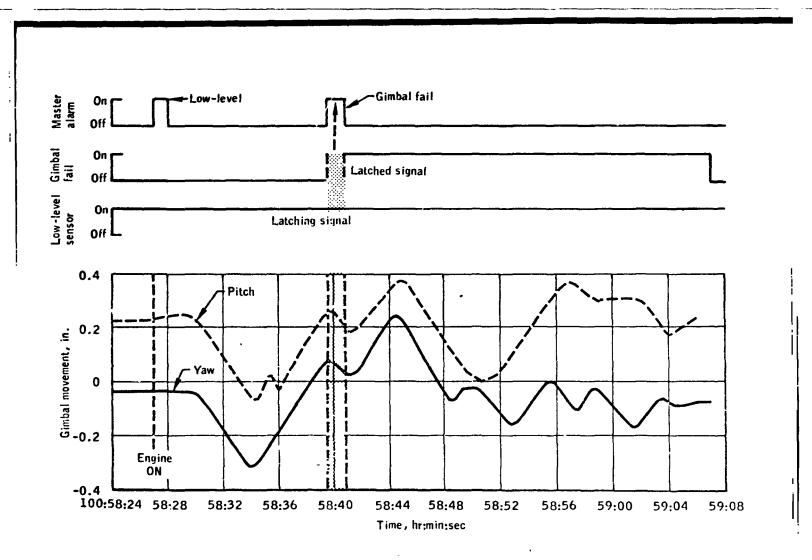


FIG. 2.2.31-1 GIMBAL DRIVE ACTUATOR OPERATION

1

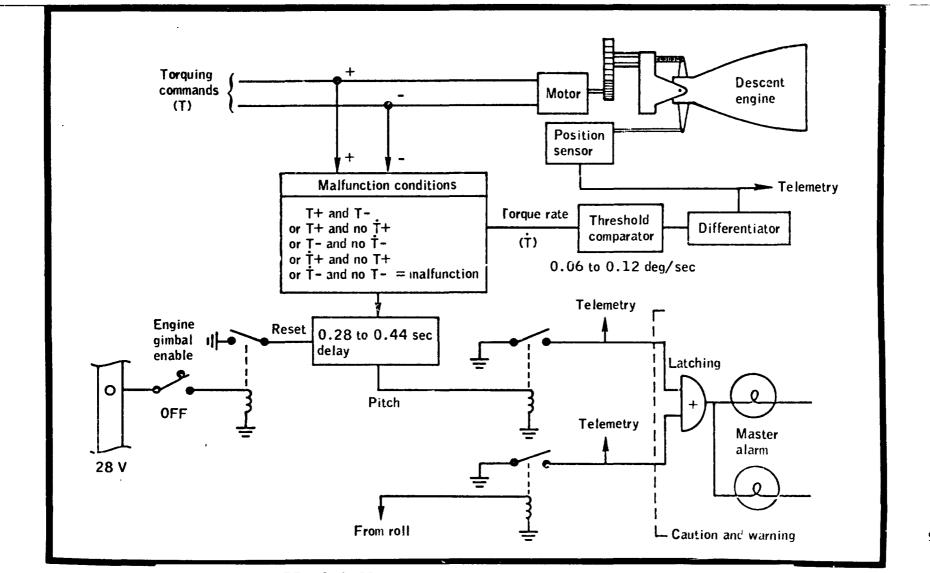
- - -

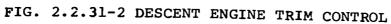
. . . . . .

ANOMALY 2.2.31

#### TITLE: DPS GIMBAL DRIVE PITCH ACTUATOR FAILED

, apresso - ann an an





•

.

NO. 2.2.32	TITLE: COMMANI NOT COL	DERS OXYGEN ME ON	PURGE SY	STEM HEAT	TER LIGHT	DID		
SYSTEM:	LM					MISSION:	APOLLO 10	
SUBSYSTEM:	INSTRUMENTATION					EVENT TIME:		
PROBLEM:	DURING CHECKOUT OF THE CO COMPONENT AND CIRCUIT AND VIBRATION-TESTED TO FAIL BUT THESE TESTS DID NOT A WITHOUT THE HEATERS, THE 10° F. MANNED TESTS IND HEATER IS NOT NEEDED.	ALYSES DO NO URE AND THE DUPLICATE TH MINIMUM TEM	OT INDICA SYSTEM V HE FAILUA MPERATURA	ATE A DES WAS VIBRAT RE. ANAL E OF THE (	IGN DEFEC TION TEST (TICAL ST) GAS AT TH	F. ALSO, C ED USING FL JDIES HAD I E HELMET WI	OMPONENTS V IGHT TYPE I NDICATED TI LL BE ABOUT	WERE BRACKETS, HAT ſ MINUS
ACTION:	WITHOUT THE HEATERS, NO WARE CHANGE IS REQUIRED :			WITHIN T	i. 1375M	WERE ENCOU	NTERED. NO	O HARD-
ORGANIZATION: REFERENCES:	5-2490 MSC FAILURE AND ANOMALY LISTING, JUNE 1969			RESOLUT	ION: CLOS	ED	DATE:	
							REV:	
L								96

-

# ANOMALY REPORT

-

-

NO. 2.2.33	TITLE: LARGE LM ATTITUD	E EXCURSIONS DURING STAGING	
SYSTEM:	LM	MISSIO	N: APOLLO 10
SUBSYSTEM:	STABILIZATION & CONTROL	EVENT TIM	E: 102:42 GET
A I I C D G T S	TTITUDE EXCURSIONS OCCURRED APPROXI ELEMETRY, AND ASSOCIATED ATTITUDE C ROM"ATT HOLD"TO"AUTO"COINCIDENT WIT N PANELS 3 AND 4 ARE SHOWN IN FIGUR IAGRAM IS SHOWN IN FIGURE 2.2.33-2. UIDANCE SELECT SWITCH IN AGS AND TH HAT THE ABORT GUIDANCE MODE CONTROL	RIOR TO AND DURING STAGING (FIG. 2.2 HAN 25 DEG/SEC IN ROLL AND YAW WERE MATELY 40 SECONDS PRIOR TO STAGING. OMMANDS INDICATE THAT THE ABORT GUIDA H THE VEHICLE GYRATIONS. THE ATTITUD E 2.2.33-3 AND A SIMPLIFIED FUNCTION APPROXIMATELY 4 MINUTES BEFORE STAG E ATTITUDE CONTROL SWITCHES IN PULSE SWITCH WAS IN "ATT HOLD"SINCE THE IN DISCUSSION, THEY SELECTED MAX DEADBA	RECORDED. SMALL YAW THE MODE SWITCHING, ANCE MODE CHANGED DE CONTROL SWITCHES NAL SWITCHING GING, WITH THE , THE CREW VERIFIED
L 1	HE ANOMALY WAS PROCEDURAL. THE CRE N REACTING TO IT, TRANSFERRED THE A ESULTED IN THE HIGH VEHICLE RATES E	W, IN DIAGNOSING THE EARLIER YAW RATH BORT GUIDANCE MODE SWITCH TO THE AUTO XPERIENCED.	E GYRC PROBLEM, AND O POSITION. THIS
ORGANIZATION: REFERENCES:	5-2490 MSC 5-DAY REPORT, P. 12 MSC FAILURE AND ANOMALY LISTING JUNE 1969	RESOLUTION: CLOSED	DATE: REV:
			97

.

#### ANOMALY 2.2.33

13 9 1 1

18 . 1

#### TITLE: LARGE LM ATTITUDE EXCURSIONS DURING STAGING

THE ABORT GUIDANCE SYSTEM STEERING LOGIC WAS SET TO Z-AXIS STEERING THROUGHOUT THE STAGING SEQUENCE. IF AUTO MODE IS SELECTED, Z-AXIS LOGIC WILL PRODUCE THE STEERING COMMANDS REQUIRED TO POINT THE Z-AXIS AT THE COMMAND MODULE. IF THE GUIDANCE SELECT SWITCH IS IN AGS AND ATTITUDE CONTROL SWITCHES IN "MODE CONT, "THE GUIDANCE SELECT SWITCH IS ARE ACCEPTED AND ACTED UPON BY THE CONTROL SYSTEM.

THE ATTITUDE CONTROL SWITCHES WERE SEQUENTIALLY THROWN TO "MODE CONT," AS SHOWN IN FIGURE 2.2.33-3, 51 SECONDS BEFORE STAGING. FIVE SECONDS AFTER THE SELECTION OF "MODE CONT," THE MODE CONTROL SWITCH INDICATION CHANGED FROM "ATT HOLD TO AUTO," REMAINED IN AUTO FOR 3 SECONDS, THEN RETURNED TO "ATT HOLD." DURING THIS PERIOD, THE VEHICLE MOVED IN ALL THREE AXES IN RESPONSE TO Z-AXIS STEERING COMMANDS. AFTER THE MODE INDICATION RETURNED TO "ATT HOLD," THE DYNAMICS AGAIN RETURNED TO NORMAL FOR WIDE DEADBAND. (NOTE: THE YAW RATE GYRO OUTPUT WAS INCORRECT DURING THIS PERIOD, AS SHOWN IN FIGURE 2.2.33-1). THE GRYO PROBLEM WAS PROBABLY DIAGNOSED BY THE CREW AFTER A NUMBER OF HAND CONTROLLER OPERATIONS.) AFTER APPROXIMATELY 40 SECONDS, THE MODE INDICATION AGAIN RETURNED TO AUTO, AND THE VEHICLE RESPONDED TO Z-AXIS STEERING COMMANDS. THE VEHICLE WAS STAGED 4 SECONDS LATER, AND THE DYNAMIC RESPONSE INCREASED ABRUPTLY. THE DATA INDICATE THAT STAGING WAS COINCIDENT WITH A MINUS X TRANSLATION AND THAT THE PRIMARY GUDIANCE SYSTEM MODE CONTROL SWITCH WAS THROWN TO AUTO 7 SECONDS LATER. BECAUSE OF THE RELATIVE SCALING OF THE HAND CONTROLLER, RATE GYROS, AND ATTITUDE ERRORS, ATTEMPTS TO MANUALLY CONTROL THE MOTION WERE INEFFECTIVE, AND THE VEHICLE STABILIZED WITH THE Z-AXIS POINTING TOWARD THE COMMAND MODULE. APPROXIMATELY 24 SECONDS AFTER STAGING, THE ATTITUDE CONTROL SWITCHES RETURNED TO "DIR," AND THE TWO MODE CONTROL SWITCH INDICATIONS RETURNED TO "ATT HOLD."

۱,

#### ANOMALY 2.2.33

TITLE: LARGE LM ATTITUDE EXCURSIONS DURING STAGING

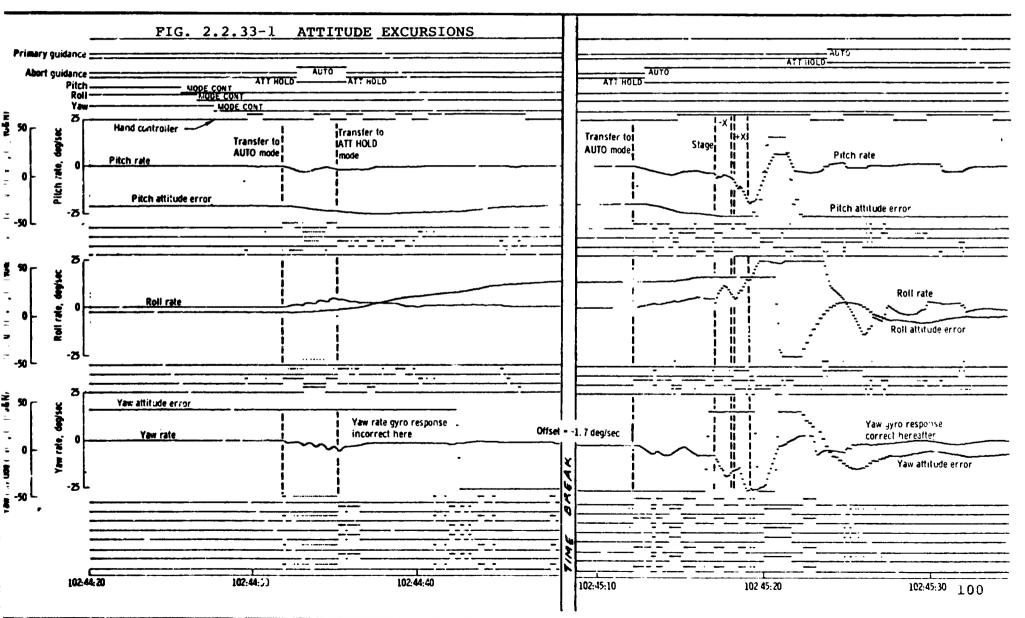
THREE CONDITIONS DURING THE STAGING SEQUENCE WERE APPARENTLY ABNORMAL:

- 1. . HE ABORT GUIDANCE MODE CONTROL TRANSFERRED FROM ATTITUDE-HOLD AUTOMATIC.
- 2. THE YAW RATE GYRO WAS INDICATING MINUS 1.7 DEG/SEC.
- 3. NO INDICATION OF DIRECT FIRING OF REACTION CONTROL ENGINES WERE RECEIVED. (THE CREW RECALLED ENABLING THE DIRECT FUNCTION AND ACTUATING THE HAND CONTROLLER TO THE HARD STOPS.)

IT IS, THEREFORE, CONCLUDED THAT THE ANOMALY WAS CAUSED BY THE INADVERTENT CYCLING OF THE ABORT GUIDANCE MODE CONTROL SWITCH, FOLLOWED IMMEDIATELY BY AN INCORRECT OUTPUT OF THE YAW RATE GYRO. IN DIAGNOSING THE YAW RATE GYRO PROBLEM, AND IN REACTING TO IT, THE ABORT GUIDANCE MODE CONTROL SWITCH WAS TRANSFERRED TO THE AUTO POSITION, RESULTING IN HIGH VEHICLE RATES DURING THE STAGING SEQUENCE.

ANOMALY 2.2.33





1.NOMALY 2.2.33

.

TITLE: LARGE LM ATTITUDE EXCURSIONS DURING STAGING

والمعوالية والعدد والتم فتورد

. . . .

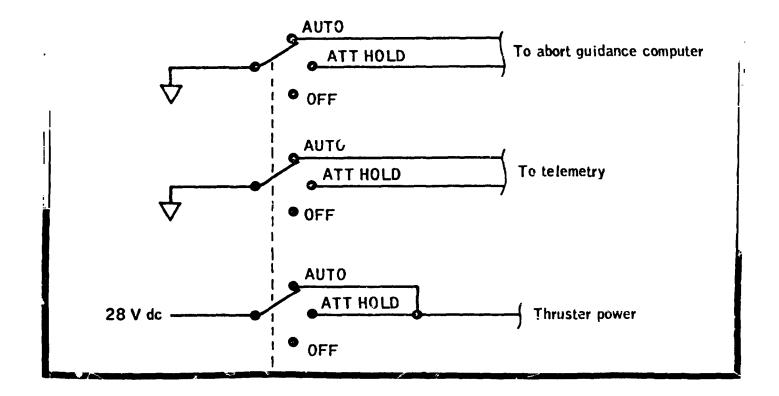
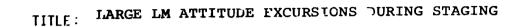


FIG. 2.2.33-2 MODE CONTROL SWITCH OPTRATION

### ANOMALY 2.2.33

s., .



------

.

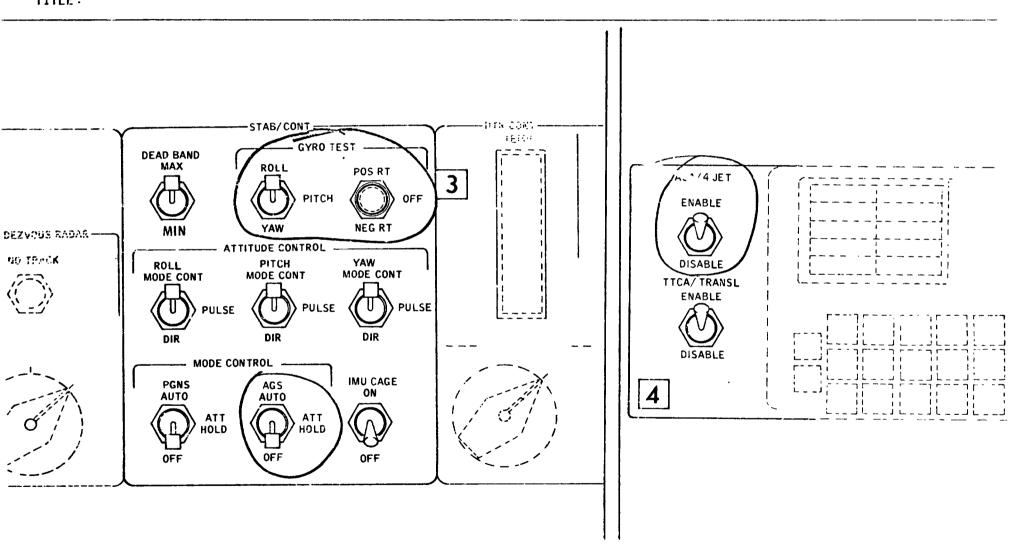


FIG. 2.2.33-3 LUNAR MODULE GUIDANCE SWITCH LOCATIONS

n	2.	2.	34	

TITLE: OPTICAL SYSTEM PROBLEMS

SYSTEM: LM

MISSION: APOLLO 10

SUBSYSTEM: OPTICAL SYSTEM

#### EVENT TIME:

PROBLEM: THREE OPERATIONAL ANOMALIES IN USE OF THE LUNAR MODULE OPTICAL SYSTEM WERE REPORTED BY THE CREW.

RETICLE CONTAMINATION. - THE CREW REPORTED HAIR-LIKE OBJECTS ON THE RETICLE OF THE ALIGNMENT OPTICAL TELESCOPE. SEVERAL MECHANICAL CLEARANCES IN THE TELESCOPE CAN PROVIDE PATHS FOR CONTAMINATION. THE FIXED REDIRECTIONAL MIRROR AT THE ELBOW OF THE TELESCOPE (FIG.2.2.34-2)HAS AN AIR GAP OF 0.0005 TO 0.0007 INCH TO ALLOW THERMAL EXPANSION OF THE MIRROR. OTHER POS-SIBLE PATHS ARE LOCATED OUTSIDE THE CABIN AND WOULD REQUIRE THAT PARTICLES FILTER THROUGH LUBRICATED BEARINGS TO REACH THE FOCAL PLANE OF THE TELESCOPE.

COMPUTER CONTROL AND RETICLE DIMMER. - THE CREW REPORTED MECHANICAL DIFFICULTY WITH THE DIMMER CONTROL OF THE COMPUTER CONTROL AND RETICLE DIMMER. THE RHEOSTAT CONTROL KNOB (THUMBWHEEL) WOULD PHYSICALLY FALL FORWARD FROM THE BRIGHT POSITION TO MAXIMUM BRIGHTNESS, THUS REQUIRING MANUAL HOLD TO MAINTAIN THE DIMMER CONTROL IN POSITION. THE OPERATION DESCRIBED BY THE CREW IS NORMAL.

STAR DISAPPEARANCE. - THE CREW REPORTED THAT AT APPROXIMATELY SIX STAR DIAMETERS FROM THE CENTER OF THE RETICLE, STARS DISAPPEARED FROM VIEW. NO IMPERFECTIONS EXISTED IN THE RETICLE OR OTHER ELEMENTS OF THE OPTICAL TRAIN THAT WOULD CAUSE THE PROBLEM. HOWEVER, THE SURFACE OF THE PRISM MAY HAVE BEEN CONTAMINATED (SUCH AS A FINGERPRINT SMUDGE) DURING FINAL INSTALLA-TION OF THE TELESCOPE SUNSHADE.

ORGANIZATION: 5-2490 REFERENCES: MSC FAILURE AND ANOMALY LISTING, JUNE 1969

**RESOLUTION: CLOSED** 

DATE:

REV:

ANOMALY 2.2.34

#### **HILE: OPTICAL SYSTEM PROBLEM**

ACTION:

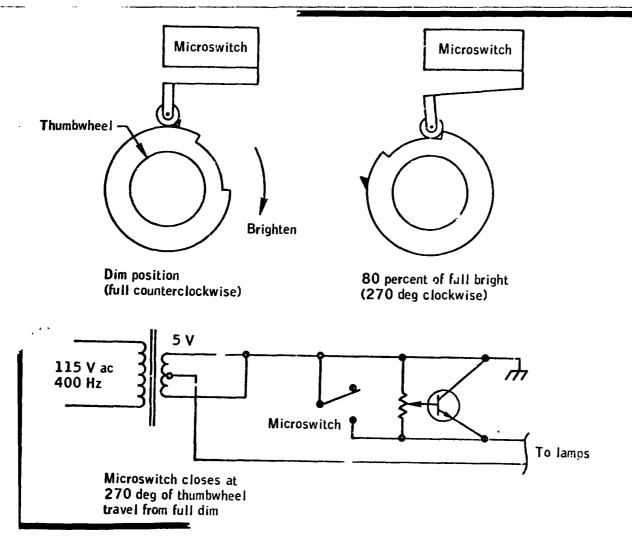
RETICLE CONTAMINATION. - PREFLIGHT RECORDS SHOW THAT THE TELESCOPE WAS ASSEMBLED, TESTED, AND STORED IN A CLASS 10 CLEAN ROOM (PARTICLE SIZE ALLOWABLE IS 0.00001-INCH DIAMETER PER 10 000 CUBIC FEET OF VOLUME) UNTIL INSTALLED IN THE VEHICLE. ONCE INSTALLED, COVERS WERE PROVIDED AND THE TELESCOPE WAS INSPECTED AND CLEANED PERIODICALLY. THE LAST CLEANING WAS ON THE DAY BEFORE LAUNCH, AND AT THAT TIME, THE FIELD OF VIEW WAS NOT CONTAMINATED.

COMPUTER CONTROL AND RETICLE DIMMER. - THE THUMBWHEEL OPERATES A VARIABLE RESISTOR THROUGH A SHAFT/ CAM MECHANICAL INTERFACE (FIG.2.2.34-1). FRICTIONAL FORCE GENERATED BY THE ARM OF THE MICROSWITCH IS PRESENT FROM THE FULLY COUNTERCLOCKWISE POSITION (FULL DIM) THROUGH 270 DEGREES OF CLOCKWISE ROWATION (80 PERCENT BRIGHTNESS). THE TYPICAL TORQUE REQUIRED TO OVERCOME THE FRICTIONAL FORCE IN THE 270-DEGREE SECTOR IS 1.5 INCH/OUNCES. WHEN THE MICROSWITCH DEPRESSES INTO THE 60-DEGREE DETENT AREA OF THE CAM, THE FRICTIONAL FORCE DECREASES. ALTHOUGH THE THUMBWHEEL CAN ROTATE THROUGH AN ADDITIONAL 60-DEGREES, RETICLE BRIGHTNESS IS NOT CHANGED, SINCE THE MICROSWITCH HAS BYPASSED POTENTIOMETER CONTROL OF THE CIRCUIT AND HAS APPLIED FULL VOLTAGE TO THE RETICLE LAMPS (FIG. 2.2.34-1). IN THE DEPRESSED AREA OF THE CAM, ANY MOTION IMPARTED TO THE THUMBWHEEL WILL CONTINUE UNTIL THE MECHANICAL STOPS OF THE VARIABLE RESISTOR ARE REACHED. THIS FEATURE INCREASES THE RELIABILITY OF THE RETICLE LAMP CONTROL BY INCLUDING A MECHANICAL OVERRIDE THAT WILL ASSURE RETICLE BRIGHTNESS IF AN ELECTRICAL COMPONENT FAILS.

STAR DISAPPEARANCE. - THE LM-5 PRISM AND RETICLE WERE CLEANED AND INSPECTED WHEN THE SUNSHADE WAJ INSTALLED. A TEST CHANGE NOTICE IS BEING WRITTEN TO REQUIRE A SIMILAR CLEANING FOR SUBSEQUENT VEHICLES.

## ANOMALY 2.2.34

TITLE: OPTICAL SYSTEM PROBLEM

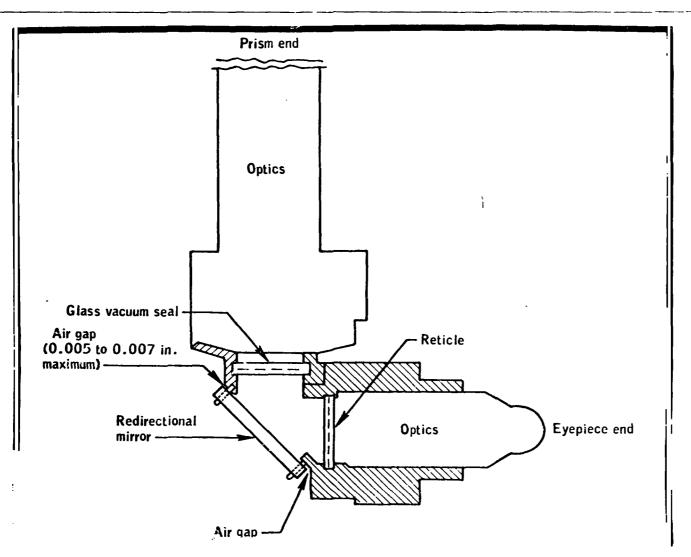


### FIG. 2.2.34-1 OPTICS RETICLE DIMMER

### ANOMALY 2.2.34

TITLE: OPTICAL SYSTEM PROBLEM

.



# FIG. 2.2.34-2 ALIGNMENT OPTICAL TELESCOPE

.

-

NO. 2.2.35 SYSTEM: SUBSYSTEM:	LM	ABNORMAL RISE IN CO LIOH CARTRIDGE	2 INDICATIONS ON PRIMARY		APOLLO 10 97-106 GET	г
PROBLEM:	RATE OF CARBON DI	OXIDE INCREASE FROM	IOXIDE LEVEL WERE CONSID 97 TO 101 HOURS EXCEEDED VEL REMAINED CONSTANT FO	THE PREDIC	TED BY A FACTO	
ACTION:	COULD ACCUNT FOR	THE FLIGHT PERFORMA	S, COMBINED WITH CARBON NCE. THE PREDICTION FOR ONAL CHARACTERISTICS.			5,
ORGANIZATION: REFERENCES:	5-2490 MSC FAILURE AND A LISTING, JUNE 196	NOMALY 9	RESOLUTION: CLOS	ED	DATE: REV:	
<u></u>						107

,

Contraction of the second s

.

-

NO. 2.2.36	TITLE: IM CABIN DEPRESSURIZED AT	FINAL SEPARATION
SYSTEM		MISSION: APOLLO 10
SUBSYSTEM	STRUCTURE	EVENT TIME: 108:23
PROBLEM:	WHEN FINAL LM/CSM SEPARATION OCCURRED, THE LM 0.7 PSIA WITHIN A 12-SECOND PERIOD. THE DECA PRESSURE RELIEF CAPABILITY OF ANY OF THE CABI SEPARATED FROM THE CSM SO RAPIDLY THAT THE CR REPORTED "A LOT OF SNOW" OUTSIDE AT SEPARATIO ALONG THE X AXIS, WITH ESSENTIALLY NO MOTION	Y RATE WAS MUCH GREATER THAN THE CABIN N OVERBOARD DUMP VALVES. THE LM EW LOST SIGHT OF IT. THE CREW ALSO N. SEPARATION VELOCITY WAS 4.8 FT/SEC.
ACTION:	THE ANALYSES INDICATE THAT THE LOADING ON THE EXCEEDED THE CAPABILITY OF THE LATCH. THE HA A CABIN PRESSURE DECAY AS SHOWN IN FIGURE 2.2	TCH THEN OPENED AND CLOSED RESULTING IN
	NO CORRECTIVE ACTION IS REQUIRED SINCE THE CO	NDITIONS AT SEPARATION WERE NOT NORMAL.
ORGANIZATION REFERENCES		RESOLUTION: CLOSED DATE: REV:

ANOMALY 2.2.36

#### TITLE: LM CABIN DEPRESSURIZED AT FINAL SEPARATION

MOTION PICTURES OF THE FINAL SEPARATION WERE TAKEN FROM THE COMMAND MODULE. A BROWN MATERIAL WAS SHOWN PROJECTING FROM THE TUNNEL AND FLAPPING; THIS WAS THE INSULATION AROUND THE COMMAND MODULE DOCKING RING. THE LUNAR MODULE HATCH WAS CLOSED IN THE FIRST FRAME IN WHICH IT WAS VISIBLE. THIS FRAME WAS TAKEN 2 SECONDS AFTER INITIATION OF SEPARATION.

THE IMPULSE FROM DUMPING THE CABIN THROUGH THE HATCH IS CONSISTENT WITH THE DIRECTION AND MAGNITUDE OF THE LUNAR MODULE VELOCITY CHANGE (5 FT/SEC IN MINUS X DIRECTION) NOTED FROM THE FLIGHT DATA. FURTHER, THE ONLY ITEM ON TOP OF THE LUNAR MODULE THAT COULD OPEN AND CLOSE, ALLOWING THE CABIN TO VENT WHILE SATISFYING THE PRESSURE HISTORY, IS THE UPPER HATCH. THE HATCH HAS A MAXIMUM AREA OF 838 SQUARE INCHES, WHICH IS MORE THAN ENOUGH TO VENT THE CABIN FROM 4.8 TO LESS THAN 1.0 PSIA IN 0.3 SECOND.

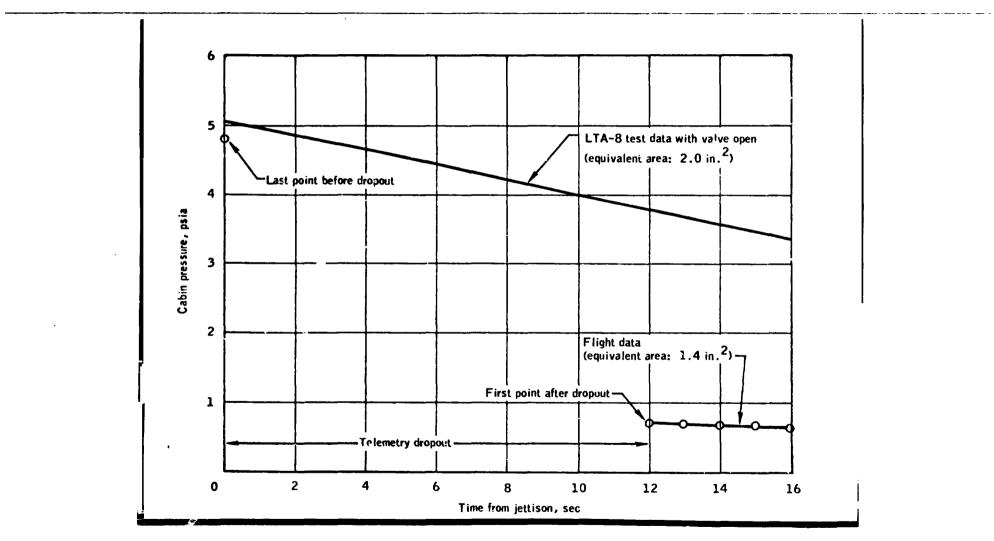
THE MECHANISM POSTULATED TO VENT THE CABIN IS AS FOLLOWS. THE PYROTECHNIC DIFFERENTIAL PRESSURE BROKE THE HATCHLATCH TO ALLOW THE CABIN TO VENT THROUGH THE DOCKING TUNNEL. THE OUTFLOW CLOSED THE HATCH 0.3 SECOND AFTER SEPARATION BUT DID NOT SEAL IT COMPLETELY. THE GAP REMAINING (ABOUT 1.4 SQUARE INCHES) ALLOWED A SLIGHT PRESSURE DECREASE, AS INDICATED BY CABIN PRESSURE DATA.

ON APOLLO 9, THE CABIN PRESSURE WAS MAINTAINED AFTER SEPARATION. TO ONLY DIFFERENCE BETWEEN APOLLO 9 AND 10 WAS THAT THE APOLLO 10 TUNNEL COULD NOT BE VENTED BECAUSE THE VENT LINE WAS CAPPED. AT THE TIME SEPARATION PYROTECHNICS WERE FIRED ON APOLLO 9, THE TUNNEL PRESSURE WAS LESS THAN THE LUNAR MODULE CABIN PRESSURE; THUS, THE DYNAMIC PRESSURE IN THE TUNNEL WAS NOT SUFFICIENT TO FAIL THE HATCH LATCH. ON APOLLO 10, WITH THE TUNNEL PRESSURIZED TO 4.86 PSIA, THE DIFFERENTIAL PRESSURE WHEN THE PYROTECHNICS WERE FIRED WAS ENOUGH TO FAIL THE LATCH.

· -

ANOMALY 2.2.36

### TITLE: IM CABIN DEPRESSURIZED AT FINAL SEPARATION



.

FIG. 2.2.36-1 MEASURED CABIN PRESSURE DURING JETTISON

ANOMALY 2.2.36

•

.

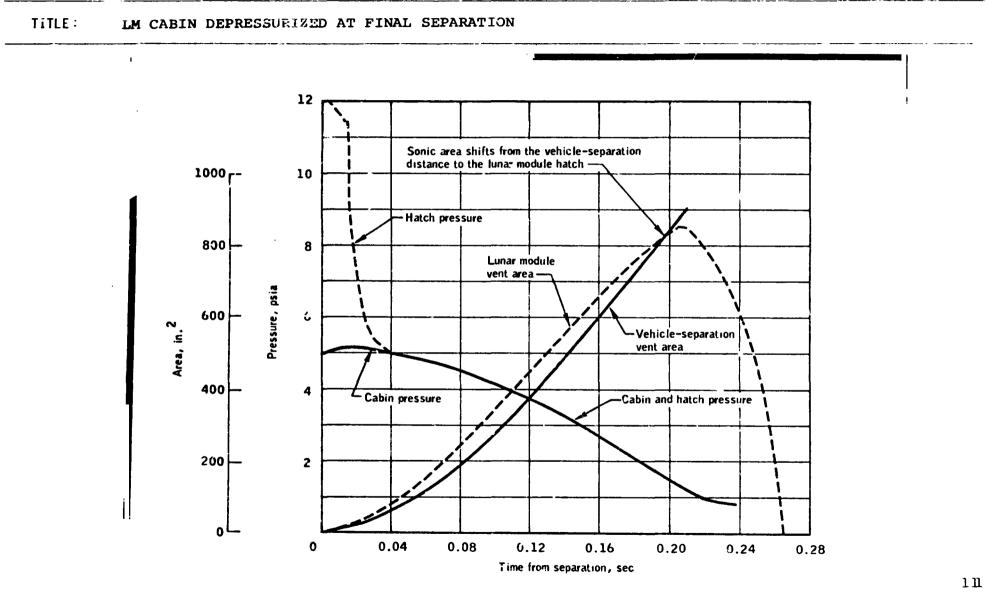
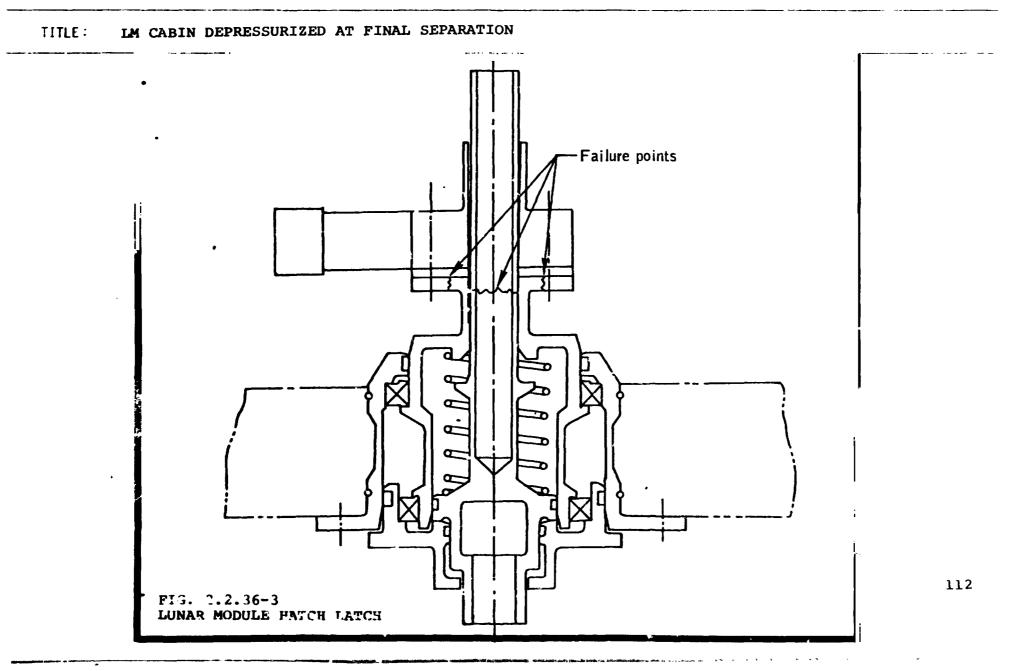


FIG. 2.2.36-2 PRESSURES AND VENT AREAS DURING SEPARATION SEQUENCE



ANOMALY 2.2.36

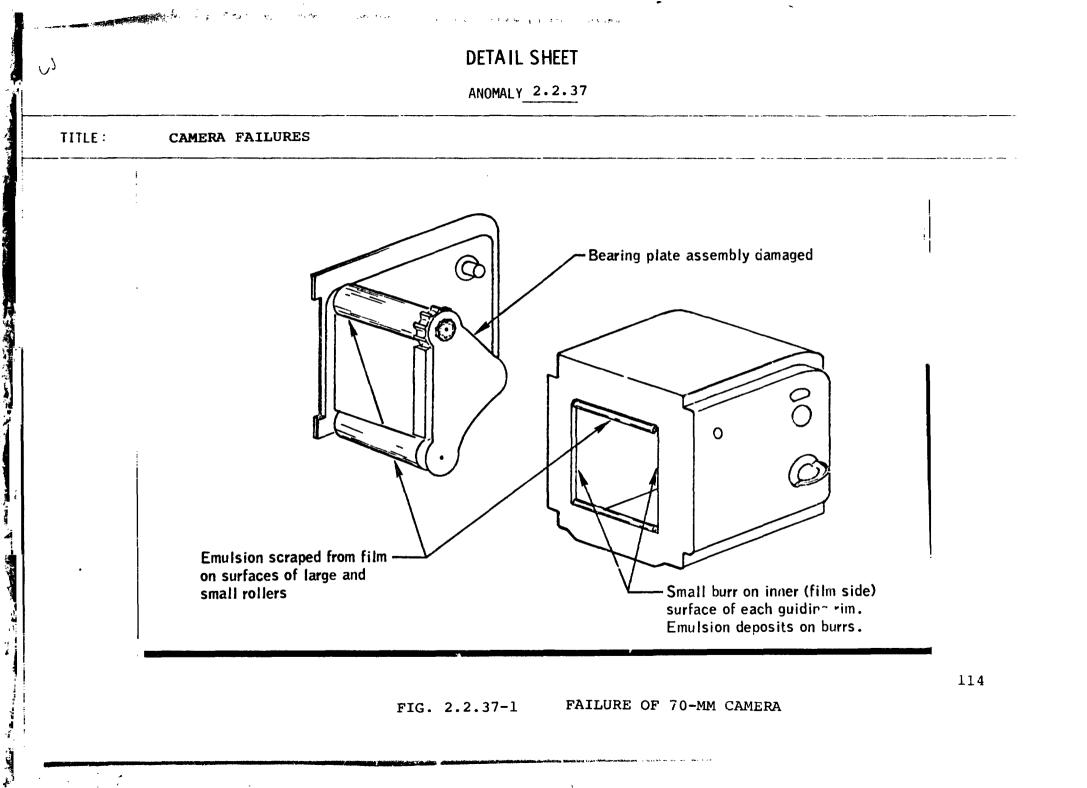


۱.

NO. 2.2.37	TITLE: CAMERA FAILURES		
SYSTEM:	LM	MISSION: APOLL	0 10
SUBSYSTEM:	GOVERNMENT-FURNISHED EQUIPMENT	EVENT TIME:	
PROBLEM:	DURING THE LOW-ALTITUDE LUNAR PASS, THE HASSE MAGAZINE INSTALLED, STOPPED BECAUSE OF FILM E RESULTED FROM INTERNAL DAMAGE TO THE FILM-ADV FILM GUIDE (SEE FIG. 2.2.37-1). THE EMULSI N UP ON THE ROLLERS, DECREASING THE CLEARANCE. THE DRIVE MOTOR UNTIL THE MOTOR FAILED APPROX THE 1.6-AMPERE FUSE IN THE CAMERA WOULD HAVE FUT NOT AGAINST A CONTINUOUS OVEFLOAD.	SINDING IN THE MAGAZINE. THE BIN ANCE MECHANISM, INCLUDING BURRS SCRAPED FROM THE FILM BY THE BU THIS CONDITION CONTINUOUSLY OVE IMATELY FIVE FRAMES FROM THE END	DING ON THE PRS BUILT RLOADED OF FILM.
ACTION:	FOR FUTURE MISSIONS A HIGH-RELIABILITY, 1.2 A WILL HAVE ONE FUSE AND SLUG).	MPERE FUSES WILL BE INSTALLED (E	ACH CAMERA
PROBLEM:	DURING THE LOW-ALTITUDE PASS, THE LUNAR MODUL MAGAZINE F INSTALLED. MAGAZINE F WAS REPLACE CAMERA OPERATED SATISFACTORILY. MAGAZINE F W TERMINAL PHASE OF THE RENDEZVOUS, AND THE CAM	D IMMEDIATELY WITH MAGAZINE G, A AS REINSTALLED LATER FOR STAGING	NJ THE
ACTION:	ALL MAGAZINES FOR SUBSEQUENT MISSIONS WILL BE INTERFACE EDGES FOR A SATISFACTORY FIT TO FIT		od the
ORGANJZATION: REFERENCES:	5-2490 MSC 5-DAY REPORT MSC FAILURE AND ANOMALY LISTING, JUNE 1969	RESOLUTION. CLOSED	DATE: REV:
			113

1

-



ANOMALY 2.2.37

TITLE: CAMERA FAILURES

٠.

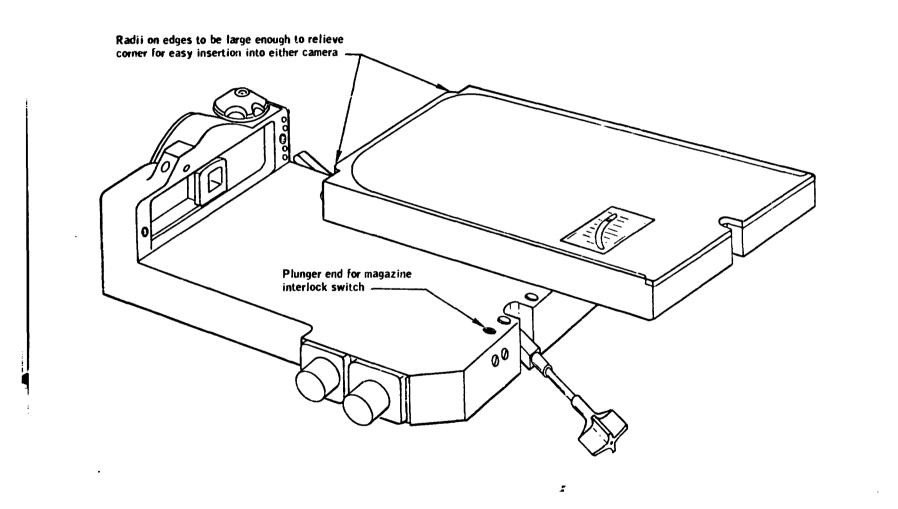


FIG. 2.2.37-2 MAGAZINE INSTALLATION IN 16-MM CAMERAS

1

- - - - -

.

...

## ANOMALY REPORT

.

NO. 2.2.38	TITLE: FAILURE TO GET AD	EQUATE DATA DUMPS				
SYSTEM	MISSION: APOLLO 10					
SUBSYSTEM: COMMUNICATIONS		EVENT TIME: 99_39 GET				
PROBLEM:	LEM: THE DUMP OF THE LUNAR MODULE LOW-BIT-RATE PCM DATA RECORDED IN THE COMMAND MODULE OF ABRUPTLY AT 99:38:52. THE DATA SHOULD HAVE CONTINUED THROUGH THE DESCENT ORBIT INS MANEUVER AT APPROXIMATELY 99:46:00. A REVIEW OF THE DATA FROM 99:35:10 TO 99:38:52 VERIFIED THAT THE COMMAND MODULE WAS CONFIGURED FOR VHF SIMPLEX-A VOICE AND VHF SIM DATA. THE FLIGHT PLAN REQUIRED THAT THE COMMAND MODULE BE RECONFIGURED FROM THIS MODE TO VHF/AM DUPLEX-B/RANGING AT APPROXIMATELY 99:37:00.					
ACTION:	SINCE THE FLIGHT PLAN TIMES WERE INCO SHOULD HAVE BEEN AT 99:49:00.	RRECT BY APPROXIMATELY 12 MINUTES, THE RECONFIGURATION				
		``````````````````````````````````````				
ORGANIZATION REFERENCES		RESOLUTION: CLOSED DATE: REV:				
		116				

١

managed association of some more transmission of some of the solution of the s

. .

.

and the second states and the second second second states and the second second second second second second se

. -

NO. 2.2.39	ITLE: APS LOW LEVEL INDICATIONS		
SYSTEM	: LM MISSION: APOL	LO 10	
SUBSYSTEM:	EVENT TIME: 102:	55	
	THE APS WARNING LIGHT INDICATING LOW PROPELLANT LEVEL CAME ON APPROXIMATELY ONE AFTER THE START OF THE FIRST APS FIRING AND TRIGGERED A MASTER ALARM. THE LOW- LIGHT WENT OUT ONE SECOND LATER, AND THE MASTER ALARM WAS SUBSEQUENTLY RESET. INDICATE THAT THE LOW-LEVEL LIGHT AND MASTER ALARM WERE TRIGGERED BY THE OXIDIZ SENSOR. EACH OF THE TANKS, OXIDIZER AND FUEL, CONTAINS ONE SENSOR. ONE LOW-LE WARNING LIGHT MONITORS BOTH SENSORS, AND THIS LIGHT IS ENABLED ONLY WHILE THE A ENGINE IS FIRING. NEITHER THE SENSORS NOR THE LOW-LEVEL WARNING LIGHT ARE LATC. SO THE WARNING LIGHT WILL COME ON WHEN THE SENSOR IS UNCOVERED AND WILL EXTINGU THE SENSOR IS RE-COVERED WITH PROPELLANT. DATA INDICATE THAT THE SENSORS FUNCT PROPERLY FOR THE REMAINDER OF THE MISSION. BOTH LOW-LEVEL INDICATIONS CAME ON CORRECT TIME DURING THE SECOND ASCENT ENGINE FIRING, THE FIRING TO DEPLETION. INDICATES THAT THE FIRST WARNING WAS VALID AND CAUSED BY THE SENSOR BEING UNCOV BY A GAS BUBBLE. THE ASCENT PROPELLANT TANKS WERE FILLED APPROXIMATELY 50 PERC. THE +X TRANSLATION REQUIRED TO SETTLE THE PROPELLANTS TO PREVENT HELIUM INGESTI THE ENGINE WAS CALCULATED TO BE 3 SECONDS. BASED ON THE APOLLO 10 DATA, THE PR TECHNIQUE WILL BE REVISED, AND THE +X TRANSLATION FIRING TIME WILL BE INCREASED PREVENT A RECURRENCE OF THE LOW-LEVEL MASTER ALARM AT IGNITION.	LEVEL DATA ER VEL SCENT HING, ISH WHEN IONED AT THE THIS ERED ENT. ON INTO EDICTION	
	NO CORRECTIVE ACTION IS REQUIRED FOR APOLLO 11 AND SUBSEQUENT. FOR NOMINAL MIS ONLY ONE ASCENT ENGINE FIRING IS PLANNED. THIS WILL OCCUR FROM THE LUNAR SURFA (1/6-g FIELD), AND THE PROPELLANTS WILL BE WELL SETTLED.	•	
ORGANIZATION:	5-2490		
REFERENCES:		DATE:	
		REV:	
		1	117

and the second second

•

NO. 2.2.	40	TITLE:	LEFT-HAND HEAD	STRUT LOCKOUT	HANDLE			
SYSTEM	1: CM		۲			MISS	ION: APOLLO 10	
SUBSYSTEM	: STRUCTURE					EVENT T	IME: POSTFLIGHT	
PROBLEM:	DURING LEVE FORCE TO PR THAT THE SP INDICATED T	R FORCE ( EVENT THE RING HAD HAT THE I	CHECKS, IT WAS D E HOOD FROM RETU BEEN IMPROPERLY	ETERMINED THAT RNING TO THE INSTALLED. M HAD BEEN MO	AT THE LEVER LOCKED POSI A REVIEW OF DDIFIED AND	R SPRING DID TION. DISA MANUFACTUR		
ACTION:			ION POINT HAS BE LO 11 AND 12 SPA				SS TO ASSURE PROP N INSPECTED.	ER
DRGANIZATION REFERENCES		MISSION	REPORT, AUGUST	1969	RESOLUTION:	CLOSED	DATE: REV:	
								·····

ł

THE REPORT OF THE PARTY OF THE

いかまままで しょう ちょうしょう

1 5 1 1 1 1

.

And the second sec and for since the second ANOMALY REPORT NO. 2.2.41 TITLE: FLASHING LIGHT FAILURE . MISSION: APOLLO 10 SYSTEM: CM EVENT TIME: LANDING SUBSYSTEM: ELS PROBLEM: THE RECOVERY FORCES OBSERVED THAT THE FLASHING LIGHT WAS OPERATING WHILE THE SPACECRAFT WAS DESCENDING ON THE MAIN PARACHUTES BUT NOT AFTER THE SPACECRAFT LANDED. POSTFLIGHT, THE GLASS TUBE WHICH CONTAINS THE FLASHING ELEMENT WAS FOUND TO BE CRACKED. THE BULB ASSEMBLY, PART OF THE FLASHING RECOVERY BEACON, WAS REPLACED, AND THE BEACON OPERATED PROPERLY. FURTHER ANALYSIS IS BEING PERFORMED. ACTION: ORGANIZATION: 5 - 2490RESOLUTION: OPEN DATE: **REFERENCES:** APOLLO 10 MISSION REPORT, AUGUST 1969 REV: 119

#### 2.3.0

THE GROUND SYSTEMS SUPPORTING THE APOLLO 10 COUNTDOWN AND LAUNCH PERFORMED SATISFAC-TORILY. THERE WERE NO SIGNIFICANT FAILURES OR ANOMALIES. SEVERAL SYSTEMS EXPERIENCED COMPONENT FAILURES AND MALFUNCTIONS, BUT THESE PROBLEMS DID NOT CAUSE ANY HOLDS OR SIGNIFICANT DELAYS IN THE SCHEDULED SEQUENCES OF LAUNCH OPERATIONS. SOME OF THE NOTABLE FAILURES WERE:

- O LOSS OF RP-1 FAST FILL VALVE OPEN INDICATION
- o RP-1 LEVEL ADJUST VALVE CLOSE COMMAND WAS ISSUED LATE.
- LOX LOADING WAS DELAYED APPROXIMATELY 50 MINUTES DUE TO A BLOWN FUSE IN THE 4160-VAC PUMP MOTOR STARTER CIRCUIT.
- SERVICE ARM NUMBER 1 UMBILICAL CARRIER WITHDRAWAL TIME WAS 0.43 SECONDS GREATER THAN SPECIFIED MAXIMUM.
- **o SERVICE ARM NUMBER 8 UMBILICAL WAS NOT WITHDRAWN.**

#### REFERENCES

- 1. APULLO 10 (AS-505) QUICK LOOK ASSESSMENT REPORT, NASA-KSC LETTER, MAY 22, 1969.
- 2. MISSION DIRECTOR'S SUMMARY REPORT-APOLLO 10, NASA-APO LETTER NO. MAO, MAY 26, 1969.
- 3. APOLLO 10 MISSION 5-DAY REPORT, NASA-MSC REPORT NO. MSC-PT-R-69-14, MAY 1969.
- 4. APOLLO 10 ANOMALIES WHICH COULD AFFECT APOLLO 11 AND SUBS., NASA-MSC TWX NO. PF2-0/375-69, MAY 28, 1969.
- 5. SATURN AS-505 M+5 DAY REPORT, MASA-MSFC REPORT, JUNE 3, 1969.
- 6. CSM-107 FLIGHT READINESS REVIEW: NASA-MSC, NORTH AMERICAN ROCKWELL CORP. REPORT NO. AP69-24, JUNE 9, 1969.
- 7. APOLLO 11 FLIGHT READINESS REVIEW, NASA-APO LETTER NO. MAT, JUNE 17, 1969.
- 8. APOLLO/SATURN V GROUND SYSTEMS EVALUATION REPORT; APOLLO 10, AS-505; JULY 11, 1969.
- 9. APOLLO 10 MISSION FAILURE AND ANOMALY LISTING JUNE 1969; MSC-00127.
- 10. SATURN V LAUNCH VEHICLE FLIGHT EVALUATION REPORT AS-505 APOLLO 10 MISSION; JULY 15, 1969.

ı

11. APOLLO 10 MISSION REPORT (6C-DAY) AUGUST 1969; MSC-00R6.

chi be