

٠

TINDALIGRAMS 1970



NATIONAL AERONAUTICS AND SPACE ADMINISTRATION MANIFLE STRATE CHAILE SETTLE F

IN REPLY REFER TO: TO-KA-S-2

MAR 5 1970

MEMORANDUM TO: Distribution

FROM : KA/Chief, AAP Data Priority Coordination SUBJECT : General Data Priority to talk ubout the AAP rendezvous

1. On March 2, 1970, we had a Data Fricrity to talk about the AAP rendezvous in general. We wanted a chance to review the rendezvous profile that is proposed and to be sure that no one had discovered anything of any concern that would keep us from pressing on with this rendezvous profile. We also wanted to just talk about things in general and try to identify some open areas that were of concern to the different organizations, and attempt to assign a few action items for people to begin working on. We reviewed the profile and there were several things that were of general interest to the geople, and probably some of them are well known, but we went over them again anyway. The current profile consists of N_{C1} and N_{C2} (both phasing maneuvers), a corrective combination maneuver, and a coelliptic maneuver followed by TPI and TPF.

2. MPAD presented the rendezvous profile along with many of the considerations that they are using for their current mission planning effort. They are basing their launch window on landing no later than 2 hours prior to sunset and launching no earlier than sunrise. The Atlantic Ocean was not chosen as a recovery area for the ascending opportunities, primarily because there is little or no post-retrofire tracking. We also discussed at great length the proposed launching of AAP 3 80 days after launching AAP 1. There appears to be quite a bit to gain by launching 90 days after AAF 1, but this involves a day/night launch. The constraint of only supporting daylight launches appears to be very constraining in establishing the intervals and the associated opportunities for the AAP 3 and 4 launches. Walt Cunningham stated that it probably was not reasonable to continue with this as a hard constraint, and the group tended to agree with him. This item will be discussed more, but the current recommendation is that night launches be accepted for AAP. The data that MPAD presented is based on a March 19 Inunch, but the AAPO suggested that July 19 should be used for mission planning. It was also brought to our attention that a 48-hour duration between the launch of AAP 1 and AAP 2 would be better for the people at the Cape. The current duration is about 23's hours and shall remain so until more reviewing has occurred. We also discussed in great detail the consideration for launching the manned AAF vehicles at the point In the window where the out-of-plane steering requirements are minimum. The primary consideration for this is the fact that the Mode IV contingency

insertion capability in very short and if we preserve the 700 lbs of propellant that is budgeted for out-of-plane steering in the nominal case, we are better able to contend with launch vehicle propulsion dispersions. Also, it appeared that some consideration should be given to not using all of the window on a given day, but attempting to place the launch window so that an opportunity of 5 minutes or so is available on 2 successive days. We came to no resolution about any of these things but they must be considered.

3. We talked again about the reason for going to the N_{C1} , N_{C2} , N_{CC} type profile and implementing a targeting capability onboard for these maneuvers. In general, I think that we would like to be able to target as many of the rendezvous maneuvers onboard as is possible in order to provide more than one solution. It is desirable certainly for AAP 3 and 4 since we won't have beacon track on the workshop at that time to be able to solve the rendezvous problem onboard with the ground serving as a check for the onboard solutions. A few of the numbers that were given out in the discussion of the rendezvous profile were that the corrective combination maneuver is always less than 300 n.m. range for all M numbers. This allows both onboard navigation from the VHF ranging and from sextant tracking. The transfer between N_{CC} and N_{SR} is probably on the order of 140° . The maximum is about 160 because of the increased AV requirements and the minimum of chout 120° which allows 30 minutes between N_{SR} and TPI. Thirty minutes between rendezvous maneuvers is a current operating constraint. All of the rendezvous burns through TPI are planned to be larger than the minimum impulse which is about 15 fps on the SPS. There are no known SPS constraints for minimum impulse but an attempt is being made to minimize the RCS fuel required for ullage and trimming. The TPI maneuver is acminally placed 20 minutes prior to sunrise.

4. We reviewed the ground tracking for a nominal M = 5 type rendezvous and looked at the places where we would send up state vector updates and maneuver data if required. It appears that the first phasing maneuver, N_{Cl}, and the plane change maneuver would be passed at the same time, since there is no real opportunity to update the plane change maneuver after N_{C1} . The computation time requirements and the crew preparation time appears to take about 20 minutes and this tends to specify where maneuver data and state vector updates would have to be uplinked prior to a maneuver. The ground requires 3 to 4 minutes to process the data and about 5 minutes to do the maneuver computations and fill out the pads. It will take about 2 minutes to read up and verify the data and then the crew needs about 10 minutes to prepare for the burn. The ground currently plans to send maneuver pads for all the maneuvers through TPI. These pads would be used for verification of the onboard solution for all the maneuvers after the plane change maneuver. The plane change maneuver is currently scheduled to occur between N_{C1} and N_{C2} . In general, the location of the update stations and the ground tracking looks pretty reasonable for an M = 5, and MSFN coverage along. with the maneuver computation time requirement will be used by MPAD in the dispersion analysis. Bob Becker noted that he is expecting 30 dispersions on TPI time of about + 6 minutes. It should be noted that a new NTCC capability called "iterable CDH" which allows the computation of the time for



いた日本語を見たいで、「たいないない」では、「ない」

「「「「「「「」」」」」

the coelliptic maneuver should tend to minimize the dispersions developed up to the time of CDH or NSR. The tracking and the MSFN solutions generally improve for M = 6 and 7.

\$

5. The current MPAD analyses indicate that the VHF ranging capability of 200 miles is completely adequate for the nominal rendesvous, but may not be sufficient for some of the dispersed cases or the late-in-the-window cases. This problem will be continued. It was pointed out that the range ambiguity of 327 n.m. in the VHF radar is being fixed in the CMC software independent of our change in the VHF range capability. It also appears to us that the workshop should be in the Z local vertical mode from TPI -2 hours through TPI. We discussed an existing constraint that states that docking must occur over a MSFN station. This should not change the ren-Jeavous profile and may not even be a valid constraint, since it appears that this constraint came from a requirement to change gains in the ATMDC after docking. MSFC has stated that this is not required. Yes sound pointed out that he expects dowing to nominally occur out " wint es after the theoretical TPF time. For the next day v Jus, we generally put additional revs between insertion and X_{a_1} which s = 12 tend to improve the tracking for that maneuver, and the redition. It evs are taken up between N., and K., The proise and unneed of the set still fall within the suprt burn logic of the CMC. The improved short burn logic that is surrently planned for the CMC appears to provide acceptable performance on all burns that are at least .7 seconds in duration. The new short burn logic requires at least on: complete computation cycle.

6. We talked some about the prelaunch targeting of the manned vehicles and how this targeting is transforred to the vehicle from MSC. The primary path is on pass directly from the RTCC in Houston to the IU via the command system. I backup path is to teletype the parameters to the Cape, punch up some cards, and feed them into the RCA 110. One of the things we will have to do in the future is determine how long this backup route takes, which will define the last tracking data we can include in our solution for the workshop prior to computing the targeting parameters for the manned vehicle.

7. We talked some about whether the onboard targeting programs should be exactly duplicated in the RTCC for the AAP rendezvous sequence. This has not been done in the past, even though the rendezvous sequence control logic and sequencing criteria has been compatible between the onboard and ground solutions. The primary considerations seem to be that if we were to include an exact simulation of the onboard targeting programs, this would aid greatly in the verification of the onboard computer programs. We did not resolve this question but it is something that needs to be considered some more.

8. There were several action items given out and I would now like to list the action items along with the due dates, where one was assigned.

a. MPAD will publish the presentation made to the Data Priority.

b. MPAD will develop the pros and cons of 80 versus 90 days between launches considering the tracking and maneuver profiles.

c. FCOD will develop the pros and cons of 80 versus 90 days between launches with respect to crew timelines and work days.

c. MPAD will extend the launch opportunity data to include launches of AAP 1 in the fall.

e. AAPO will determine the validity of a pending constraint for 24 hours between launch and rendezvous from the Aeromed people. This constraint is currently being considered in order to keep from degrading the baseline data that the Aeromed's are currently requiring. Walt Cunningham pointed out that this constraint is very probably not hard.

f. The AAPO will determine with the Cape the tradeoff between launch windows of approximately 5 minutes duration and the current 10 to 12 minutes duration. What we are really asking for here is a license to pick the optimum point in the total launch window instead of always having to nominally pay a 700-1b penalty to get to orbit. This 700 lbs is in the launch propellant, reserves. There are several considerations including an increased cost to support the shorten window, the fact that the launch probability is slightly increased with the larger windows, and that the latter part of a given launch window may have an associated range safety problem from a more northerly launch.

g. FCSD (Paul Kramer) will evaluate the lighting conditions at docking for a solar inertial attitude and the different 6 angles.

h. FCD (Charley Parker) will review the effect of a docked configuration with undocked gains in the ATMDC.

i. FCSD (Duane Mowel) will publish their version of the automated onboard rendezvous programs even though these have not been accepted and are probably not final.

j. FCD and MPAD will continue to work with the MEFC people in developing the timeline for targeting the manned vehicles. It should be pointed out that the RTCC effort is also waiting for resolution of the targeting parameters; primarily has to do with which are fixed and which ones are variable. The current MEC position is that they should all be variable.

k. MPAD will define the maximum overspeed allowable for the GWS and still be able to execute a rendesvous within the AV constraints. With the current weights and fuel loading for AAP 1, we can get about 20 seconds of oversurn at 4g's acceleration. This is well beyond the capability of the CSM to execute a rendesvous.

9. I hope to be able to ustablish "tiger teams" to address the several areas of AAP that need our attention. I think that this is a preferable


way to headly theme different areas that to try brute-foreing them with a large group of people. These tiger teams would essentially develop proposals and bring them to a major Data Priority review before they are published as the recommendations of the AAP Data Priority. In the near future, I will be getting with some of you people to establish these tiger teams and to suggest dates for beginning work on the proposals.

10. I want all of the participants in the AAP Date Priority to feel free to suggest Agenda Items at any time.

Philip C. Shaffer

Enclosure

PC8:evp



5

AAP DATA PRIORITY MARCH 2, 1970 <u>CODE</u><u>EXTENSION</u> FC5 2614

i.

4

NAME

P. Chaffer	PC5	2614
K. Young	PM6	4801
G. Hunt	7113	4907
E. Pavelka	PC5	2538
0. Outhrie	PC5	2538
B. Wolfer	rc2	3838
C. Hackler	EG7	3991
0. Garriott	СВ	2221
F. Littleton	KM	3831
D. Phillips	THW	1012 R4
J. Wright	TRW	1013B R4
C. Skillern	TRW	3124
C. Omgood	TM6	4801
R. Becker	гиб	
J. Shreffler	FML	4320
R. Williams	FC6	4616
C. Parker	FC5	3268
· L. Drapela	MDAC	488-5660
P. Dugge	MDAC	188-5660 X283
J. Hutchins	сры	3291
D. Mosel	CF44	5340
M. Contella	стри	5348
R. Williams	F 55	4681

1.

ENCLOSURE

THE PARTY OF THE P

1.5	

NAME	CODE	EXTENSION
R. Regelbrugge	PM6	5276
W. Cunningham	СВ	2323
8. Condon	PM6	4801

۰. -

· .

.

. .



NATIONAL AERONAUTICS AND SPACE ADMINISTRATION MANNED SPACECRAFT CENTER Houston, Texas 77058

IN REPLY SEPER TO: 70-FA-T-16

February 19, 1970

MEMORANDUM TO: See list attached

FROM

1 FA/Chairman, Apollo Spacecraft Software Configuration Control Board

SUBJECT

: "For whom doer the bell toll?" ... "Delta Guidance" ... "Oh!"

A couple of years ago, before any of the lunar flights, GCD started looking into improvements in the LM descent guidance and navigation (GAN) computer programs to compensate for possible problems in rough terrain, landing radar performance, descent targeting by the ground, etc. Actually, they were quite successful; they conceived the socalled delta guidance, prefilter, and terrain model package which substantially increases the LPD capability at a very reasonable descent propellant cost. Since then we have performed two lunar landings, including the pin-point Apollo 12, which have pretty well eliminated the original need which the modifications were to satisfy.

But, delts guidance does provide a chance to make a big ΔV saving in the earlier braking phase of descent by compensating for the inability of the descent engine to throttle near the max-thrust setting. So the decision had to be made - is the ΔV saving (i.e., 90 fps which is equivalent to 300 lbs payload to the moon's surface, or to 20 seconds of hover time) valuable enough to extensively revise the LM G&N program and to modulate the descent engine through the non-throtteable zone up to 10 times?

An additional data point to be considered before making that decision is the fact that about one-half of that ΔV savings can be obtained in other ways. One way is to change the targeting, which has no effect on the on-board guidance or procedures at all, but is not so conservative about protecting against simultaneous DPS valve failures and a low performing DPS engine. A second approach is to develop a procedure for throttling the DPS engine down only once during the braking phase for a period to be determined at the start of descent based on either on-board or groundcomputed estimates of actual DPS performance.

The decision is - do not implement delta guidance (tearing up the LGC program is not worth the 40 or 50 fps extra that it would provide); do implement one or a combination of both of the alternates noted above.

Some small program and display changes may be implemented to provide an on-board capability - either auto or manual - to throttle the DPS.

Incidentally, there is one survivor from this delta guidance program change "package". There appears to be unanimous agreement that we should add the terrain model of the specific landing site we're going to in place of the present "billiard ball" moon. This will eliminate some objectionable pitch excursions and will make the LPD work better.

Howari W. Tindall, Jr.

FA:HWT:Js

2



NATIONAL AERONAUTICS AND SPACE ADMINISTRATION MANNED SPACEGRAFT CENTER

HOUSTON, TETAS 77058

IN REPLY REFER TO 70-FA-T-13

February 12, 1970

MEMORANDUM TO: See list attached

FROM

FA/Chairman, Apollo Epacecraft Software Configuration Control Board

SUBJECT

Software for the AAP CDM spacecraft computer

The time appeared right to try to find out exactly what the program requirements are for the CSM computer for AAP and we had meetings on January 28 and 30 to do that. As a result of these meetings, a number of PCR's will be prepared and submitted to the Apollo Spacecraft Software Configuration Control Board (SCB) meeting to be held early in March. At that time we will approve or disapprove these changes and the program will be essentially under configuration control. One thing that seems clear from our discussions is that program changes required for AAP are very few in number and, except for the docked digital autopilot, seem to be quite simple. This is no surprise, of course, but it is nice to confirm it.

Before getting into the detail of these meetings themselves, I would like to state a couple of ground rules which we established associated with the AAP computer program and how we intend to manage it. First or all, we selected the Apollo 14 command module program as cur baseline since it is the latest, completely defined program we have right now. It is our intention to approve automatically any PCR for AAP which is approved for Apollo. In the case of program changes for Apollo which are not desirable for AAP we will issue an AAP PCR at the same time which deletes that particular capability. By this paper-work device we will maintain a complete list of PCR's defining the AAP program changes required for the current Apollo program to make it ready for AAP if we were to break off a flight program from Apollo for AAP at that time. In addition, it will provide an up-to-date definition of the capabilities of the AAP CSM program we plan to implement.

To get this list off with a big bang, we went through the entire Apollo 14 program and identified all those programs, routines, and extended verbs which we felt should be deleted. This list, which will be covered officially by PCR's, accompanies this memo for your information. The criteria used to decide just what should be dropped from the Apollo program for AAP was simple. If someone could not identify a firm requirement for a particular capability, it was automatically deleted. It should be pointed out that by deletion we mean that the capability will not be available for use in flight. We are not insisting that every word of code associated with that particular program needs to be torn from the assembly, but we are asking that all references to these capabilities be eliminated from all AAP program documentation such as the GSOP's, Test Plans, User's Guides, Flow Charts, and so forth. Of course, the thing we are trying to do is to minimize the work of the program developers. Obviously under certain circumstances it will be easier to leave some of these capabilities in the program, including testing them. In that case they should be retained. However, this will be by exception only and will require approval of the SCB.

By far, the largest discussion dealt with the rendezvous and how it should be performed. Residelly the question was, should we use the standard Apoilo techniques involving a CGT and CDH maneuver or, as some people suggested, should we change to a more flexible sequence of maneuvers used on occasion on Gemini, namely the NCC/NSR combination? The advantage of the former is that it exists in the current program. The advantage of the latter is that it provides a great leal more capability to maintain a nominal terminal phase in the face of Hspersion. Its advocates expressed concern, that dispersion could be rather large on AAP due to the limited tracking available for targeting the early phasing-type moneuvers. The eventual outcome of all thic was that we decided to go with the NCC/NUR requence and this program will be changed accordingly. It should be noted that this decision also impacts the mission planning; that is, future reference trajectory iccurentation will reflect this dicision. In a littlen to agreeing to the change to NCC/NSR, which is said to be rather trivial as for as the programming is concerned, we also agreed to all a new targeting program for computation of two earlier phasing maneuvers.

There were only about 6 or 8 other program changes suggested specifically for AAP and they are all pretty simple. Like extending the VHF ranging input capability beyond 327 n.ml. and improving the SPE short burn legic to support the small rendezveus maneuvers. I might also point out two rather substantial Apello changes which AAP will automatically inherit. They are the rendezveus improvements to simplify the crew's procedures and the universal pointing program being alled to P20. Special attention will be given this is portant one to assure that there are no unique requirements for AAP which have not been provided by this routine since it will probably be used for attitude control of the model on figuration.

We miss assigned some metion (ters:

a. Make sure there is no special problem involved in aligning the CCM TARE prior to launch from a Saturn T-R, rather than a Saturn V pad. (Charley Parker, FCD). 2

b. Verify the interface from the CMC to the Saturn IU is identical to Saturn V to make sure our Pll program is all right. (Tom Lins, GCD)

c. Identify any coarse alignment program requirement we might have for aligning the command module IMU while docked to the Cluster, using the Cluster as an attitude reference.

d. Prepare a complete PCR identifying the functional requirements for the docked DAP. This big job, of course, is the responsibility of the GCD and Tom Lins will see that it gets done.

e. Jack Williams will get everyone concerned together to scrub the telemetry downlist, identifying spares and additions, if any.

I think everyone at the meetings agreed that we are in pretty good shape with respect to the definition of the AAP programs and should have little trouble in preparing the program from the Apollo assembly at the time we decide to do so. Although that won't probably occur for at least another year, it is expected that some off-line assemblies and documentation will be prepared by MIT as often as their effort on Apollo mainline permits.

bward W. Tindall. Jr.

Enclosure

FA:HWT:Js

Re IM-60743

cet CA/D. K. Slayton CB/T. P. Stafford O. K. Carriott R. W. Cunningham CF/W. J. North CF2/J. Bilodeau CF3/C. H. Woodling CF2h/P. C. Kramer CF3^h/T. W. Holloway CF212/C. Jacobson CFK/F. E. Hughes (KSC) EA2/R. A. Gardiner EXI/R. G. Chilton D. C. Cheatham EGP/K. J. Cox EG7/C. T. Hackler EG8/B. Reinn FG13/W. J. Klinar FA/S. A. Sjoberg H. W. Tindall, Jr. C. C. Critzos W. E. Koons FC/E. F. Kranz M. P. Frank FC3/A. D. Aldrich N. F. Hutchinson FC5/J. C. Bostlek P. C. Shaffer FCG/L. A. Reitan FC35/G + E + Coen L. S. Canin FC56/C. B. Parker FS/L. C. Dunseith J. L. Cole F35/J. C. Stokes FS25/R. W. Cole FU63/P. Degota J. C. Lyon FM/J. P. Mayer C. R. Huss D. H. Oven FM2/F. V. Pennett FM3/C. C. Allen FM4/J. C. McFherson FM5/R. L. Berry FM6/E. C. Lineberry FM7/M. D. Cassetti

FM8/J. Funk

FMT/S. P. Mann
FM13/R. P. Parten
G. L. Hunt
M. A. Collins, Jr.
KM/F. C. Littleton
H. E. Whitacre
KS/H. W. Dotts
KW/J. O'Loughlin
PM-MO-F/R. S. Hamner (Bldg. 45)

NR/Donney/A. Silagyi MTT/IL/G. Stubbs NASA/Hqs.,/W. Hamby, MLO TRW/R. J. Boudreau TRW/Houston/W. Hill NASA Hqs.,/XS/Robert Sherrod MSFC/FM-SAT-E/C. B. Malmede MSFC/FM-MO-O/G. E. Hall MTFC/FM-SE-ATM/J. Igou MUTC/R-ASTR-SGD/F. Applegate MCFC/R-ASTR-CGO/R. H. Beckham MSFC/SAE-CSE-A/C. W. Messer MSFC/PM-AA-EI/H. L. McDaria MSFC/S&E-ASTR-SO/W. B. Chubb MSFC/Sperry Rand/J. T. Morris MEFC/FM-AA-EI/G. B. Hardy MSFC/SME-CSE-M/C. C. Hagood

KSC/LS-FNG-61/E. A. Reynolds KSC/LS-FNG-62/J. J. Tadich



NATIONAL AERONAUTICS AND SPACE ADMINISTRATION MANNED SPACECRAFT CENTER HOUSTON, TEXAS 77058

IN REPLY REFER TO: 70-FA-T-12

February 10, 1970

MEMORANDUM TO: See list attached

FROM : FA/Chairman

: FA/Chairman, Apollo Spacecraft Software Configuration Control Board

SUBJECT : Status report on the "P66" fix

There were some things about the terminal descent on the last mission that kind of spooked a lot of people. One of the things suggested as a result of this was to add a capability to the LM guidance and control system which would assist the crew during the last 100 feet or so of the descent. Specifically, fix the PGNCS so that it will provide an automatic nulling of the horizontal velocity while the crew controls the descent rate with the ROD switch.

This suggestion was made in mid-December after the Apollo 13 LM computer flight ropes modules had been manufactured. Therefore it was desirable to constrain this change to a single module and, of course the formulation, coding and verification had to be carried out very quickly. Actually the program release was accomplished in early January for Raytheon to make a new module No. 5. The plan was to finish all necessary testing and analysis after that release and, if anything were found making it non-flight worthy, we would fall back and use the original module which essentially provides the Apollo 11 and 12 capability.

Since that time the crew has really fallen for the horizontal velocity nulling feature but, unfortunately, MIT has discovered problems in the formulation which make the program unacceptable for flight. Specifically the computer cycle time is exceeded, or nearly so; the consequence of which is violent throttle commands either up or down completely without warning.

MIT has reworked the program to avoid this unacceptable feature and claims to have thoroughly tested it. Eyeball examination by other experts (MSC and TRW) and FMES testing at Grumman have revealed nothing questionable about it. MIT strongly advised making a new revised module 5. The question resolves to which is the greater risk - a new "inmature" program which may contain undiscovered deficiencies vs. a flight without automatic horizontal nulling. A toss-up.

Mr. Kraft broke (shattered?) the tie by voting for making the new module and the tape was released to Raytheon the morning of February 5. Rope delivery to KSC is now scheduled for March 10, 1970, which means the original module must be used during the FRT now planned on February 18, 1970. However, the module will be instilled prior to CDDT, which is currently scheduled for March 19, 1970.

And, of course we'll use it unless something is discovered between now and then to prevent it. Testing, of course, continues at a rapid pace; the crew, on the other hand, is training to get along without it if they must.

Howard W. Tindall, Jr.

FA:HWT: 18



Addresson: A/R. R. Glimith (3)

Ci/D. K. Bloyton CI/T. P. Stafford (49) Cr/W. J. Borth CP13/D. P. OI LIM CFC12/C. A. Meshaon (FC12/W. Huuller (FC12/W. Hinton CFC/J. Bilodeau UPC2/C. C. Thomas ' Pr22/D. L. Mentley SF22/R. L. Bahne CF22/M. C. Gremillion CF22/N. B. Leverich CF22/N. H. Kiser CF24/P. Kremer CF24/J. Rippey CF24/A. G. Nolting CF24/M. C. Contella CP24/D. W. Levis CF24/D. K. Mosel CF3/C. H. Woodling CF32/J. J. Van Bockel CF32/M. F. Griffin CF33/M. Brown CF33/C. Nelson CF34/T. W. Holloway (6) EA/M. A. Faget EA2/R. A. Ourdiner

EA8/J. B. Lee EA8/P. M. Deans EB/P. Vavra EE/L. Packham EE/R. Bawyer EE13/M. J. Kingsley EE13/R. 0. Irvin EE3/R. L. Chicoine EE6/G. B. Gibson EE6/ P. Rozas EE6/J. R. McCovn EP2/W. R. Hammock EG/R. G. Chilton EG/C. W. Prasier EO/D. C. Chestham EG13/N. J. Klinsr E02/K. J. Cox EG4/G. Rice E05/W. Svingle EG6/D. Gilbert EC6/H. E. Smith 507/J. Hanavay EG7/C. T. Mackler 108/R. Wilson EG8/B. Deina EG/MIT/Lavton EG/LEC/W. R. Warrenburg (2) PT/GAC/K. L. Mountain

JN/J. A. MODEVILL DA/O. G. Morris PA/K. A. Kleinknecht PA/S. H. Simpkinson DAT/M. S. Henderson Pl/A. Hobokan PC/W. H. Grny 10/0. E. Hiymerd FD/R. V. Buttey FD12/C. D. Perrine(5) FD13/A. Cohen PA/R. W. Kubicki PD6/H. Evincton PUT/W. R. Morrison PD7/R. H. Kohrs PE/D. T. Lockard MA/J. P. Loftus M/J. H. Gasser TJ/R. L. Mance TH3/J. E. Dornbach COT/J. Numkowski YA/S. A. Sjoberg MAC. C. Critsos FA/R. J. Rose FA4/C. R. Hicks · TC/E. T. Krans PC/Flight Directore (6) PC2/C. S. Barlan FC2/H. M. Draughon PC2/J. H. Temple PC25/C. R. Lewis PC27/N. E. Platt (3) PC3/A. D. Aldrich FC3/N. B. Hutchinson PC35/B. N. Willoughby (3) FC35/R. Fruend YC4/J. E. Hannigan FC4/R. L. Carlton FC4/J. Wegner (2) FC4/H. Loden (3) FC5/J. C. Bostick PC5/P. C. Bhaffer FC54/J. S. Llevellyn FC54/C. F. Deiterich FC54/J. E. I'Anson PC55/R. L. Pavelka (6) PC56/C. B. Parker (3) PC5/J. G. Renick PC6/C. B. Bhelley (4) FL/J. B. Bannack FL2/R. L. Brown (2) FL6/R. V. Blakley FS/L. C. Dunseith 765/J. C. Stokes (11) M/J. P. Mayer M/C. R. Huss TH/D. H. Oven PML3/R. P. Parten (11) PM2/C. A. Graves (3) 7N3/C. T. Hyle

FMM/E. R. Schlenser FMM/P. T. Pixiry FM/R. T. Davely (3) FMH/W. R. Wollenhaupt FM5/J. D. Yencharin (4) 1M5/R. E. Ernul1 (5) TNO/H. D. Brok TMS/R. D. Dunean PMG/K. A. Young (6) PMG/R. W. Becker (3) PMT/8. P. Mnnn TN7/D. A. Melson FMT/R. O. Nobles FN/Branch Chiefs (8) YA/F. Borman Boeing Data Management (4), HA-OA IEM/Houston/G. Carlow, D70 BELLCOMM/HQS./R. V. Sperry BELLCOMM/HQB./MAS/A. Merritt BELLCOMM/HQB./D. Corey BELLCOMM/HQ8./Q. Heffron GASC/Bethpage/J. A. Wachtel GAEC/Bethpege/R. Schindwolf (3) GAEC/Bethpage/R. Mangulia GARC/Bethpage/R. Pratt GAEC/Bethpage/Consulting Pilot's Off. GAEC/Bethpage/B. O'Neal MIT/IL/R. R. Regan (25) MIT/IL/M. N. Johnston, IL 7-279 NR/Downey/M. Vucelic, FB84 NR/Downey/A. Bohler, AE23 NR/Downey/J. E. Roberts, AE23 NR/Downey/B. C. Johnson (4), AB46 MR/Downey/W. H. Markarin, AE23 NR/Downey/it. Janss, BB48

NR/Downey/N. B. Chase, 5540 NR/Downey/N. B. Chase, AB33 NR/Downey/D. W. Patterson, AC50 MITRE/Houston/W. P. Kincy GEFC/500/F. O. Vonbun NASA/HQS./MAO/R. B. Sheridan MASA/HQS./MAO/R. B. Sheridan MASA/HQS./MAO/R. B. Sheridan MASA/HQS./MAO/R. B. Sheridan MASA/HQS./Colonel T. MoMilen, MA NASA/HQS./Colonel T. MoMilen, MA NSC/CFK/R. Baker NSC/CFK/R. Baker NSC/CFK/M. Waltera NSC/CFK/M. Waltera NSC/CFK/M. Waltera NSC/CFK/M. TR. Gilbert TRW/Houston/N. J. Klenk TRW/Houston/N. J. Klenk TRW/Houston/R. J. Boudreau TRW/Houston/K. L. Baker TRW/Houston/K. L. Baker TRW/Houston/K. Allen, RA-55 TRW/Houston/G. L. Duncan, H-3



Labert Atomards, XA file.



NATIONAL AERONAUTICS AND SPACE ADMINISTRATION MANNED SPACECRAFT CENTER Houston, Texas 77058

IN HERE, HEFEN TO. 70-PA-T-11A

February 9, 1970

MEMORANDUM TO: See list attached

FROM : PA/Chief, Apollo Data Priority Coordination

SUBJECT : Mission H-2 and Subsequent Lunar Orbit Activities

Attached is your copy of the Apollo Mission Techniques Document for the Mission H-2 and Subsequent Lunar Orbit Activities.

No further Mission Techniques documentation is planned after the Apollo 13 mission.

Howard W. Tindall, Jr.

Enclosure

PA:HWT:js

DISTRIBUTION LIST

AA/>. H. Gilruth BRG. C. Kraft AP3/R. T. White AF3/M. E. Reim (2) BMP/Center Data Management (3) CA/D. K. Slayton CB/T. P. Stafford (51) CF/W. J. North CF13/D. F. Grimm CF212/C. Jacobsen CF212/W. Haufler CF212/W. Hinton CF212/J. L. Blanco CF2/J. Bilodeau CF22/D. L. Bentley CF22/R. L. Hahne CF22/M. C. Gremillion CF22/W. B. Leverich CF22/T. H. Kiser CF24/P. Kramer CF24/J. Rippey CF24/A. G. Nolting CFP4/M. C. Contella CF24/D. W. Levis CF24/D. K. Mosel CF32/J. J. Van Bockel CF32/M. F. Griffin CF33/M. Brown CF33/C. Nelson CF34/T. W. Holloway CF34/L. J. Riche CF34/J. V. Rivers CF34/T. A. Guillory CF34/E. B. Pippert CF34/C. L. Stough CO7/J. Nowakowski EA/M. A. Faget EA2/R. A. Gardiner FA8/J. B. Lee EA8/P. M. Desns EB/P. Vavra EE/L. Packham EE/R. Sawyer EE13/M. J. Kingsley EE13/R. G. Irvin EE3/R. L. Chicoine EEG/G. B. Gibson EF6/R. G. Fenner FE6/J. R. McCovn

AP3/J. E. Leaish

「「「「「「「「「」」」」

BG/R. G. Chilton EG/D. C. Cheatham 2013/W. J. Klimr EG2/K. J. Cox BO2/E. E. Smith EC25/T. V. Chambers BO27/W. R. Warrenburg (2) BG27/H. E. Smith BG7/C. T. Hackler EG7/C. Wasson EG7/J. Hanaway EG8/B. Reina DO8/A. R. Turley DG44/C. V. Fresier DI/MIT/T. Lawton EP2/W. R. Hammock KA/R. F. Thompson HA/J. P. Loftus PA/J. A. McDivitt PA/O. G. Morris PA/K. S. Kleinknecht PA/S. H. Simpkinson PA2/M. S. Henderson PB/A. Hobokan PC/W. H. Gray PD/0. E. Maynard PD/R. V. Battey PD12/J. G. Zarcaro PD12/C. D. Perrine PD12/R. J. Ward PD12/J. Sevier PD12/S. M. Blackmer PA/R. W. Kubicki PD4/A. Cohen PD6/H. Byington PD7/W. R. Morrison PD7/R. H. Kohrs PE/D. T. Lockard TH3/J. E. Dornbach TJ/J. H. Basser FA/H. W. Tindall, Jr. FA/S. A. Sjoberg FA/C. C. Critzos FA/R. J. Rose FA4/C. R. Hicks FC/E. F. Kranz FC/G. S. Lunney FC/C. E. Charlesworth FC/M. Windler FC/G. D. Griffin

. S. Harlan c., if. M. Draughon FC2/J. H. Temple FC25/C. R. Levis FC27/W. E. Platt FC27/H. Johnson FC?//L. Pavlow "C3/A. D. Aldrich FC3/N. B. Hutchinson FC35/B. N. Willoughby FC35/G. E. Coen rC35/R. Fruend C35/W. J. Strahle C35/C. T. Essmeier FC44/R. L. Carlton FC44/J. B. Craven FC44/J. C. Watros FC5/J. C. Bostick FC5/P. C. Shuffer FC54/J. S. Llewellyn FC54/C. F. Deiterich FC54/J. E. I'Anson FC55/E. L. Pavelka FC55/G. C. Guthrie FC55/H. D. Reed FC55/M. G. Kennedy FC55/J. H. Greene FC55/J. G. Renick FC56/C. B. Parker (4) FC4/J. E. Hannigan FC6/C. B. Shelley (4) FL/J. B. Hammack FL_2/R_1 L. Brown (2) FL6/R. W. Blakley FS/L. C. Dunseith F55/J. C. Stokes FS5/T. F. Gibson F05/J. L. Hall FS5/C. R. Parker FG5/C. A. Lander FS5/L. J. Dungan FD5/J. E. Williams FS5/T. G. Price F35/G. R. Sabionski FS5/R. Allen F65/J. Martin FM/J. P. Mayer FM/II. W. Tindn11 (15) FM/C. R. Hunn FM/D. H. Owen FM13/R. P. Darten FM13/W. J. Bennett FM13/F. J. Suler

TJ/R. L. Nance

icach

M13/J. R. Gurley TML3/C. W. Pace FM13/M. A. Collins FML3/K. H. Henley **FML3/J.** Michos (2) FM13/W. Lacey M13/D. Murrah TM2/F. V. Bennett TM2/C. A. Graves TM2/J. C. Harpold TM2/R. D. Nelson TM3/C. Allen FM3/C. T. Hyle FM3/M. L. Williamson FM4/H. G. DeVezin FM4/A. D. Wylie FM4/J. C. McPherson FM4/P. T. Pixley (2) FM4/R. T. Savely FM4/W. R. Wollenhaupt FM5/F. L. Berry FMS/R. E. Ernull FM52/J. R. Elk FM52/T. J. Linbeck FN52/K. T. Zeiler FM52/Q. S. Holmes FM54/J. D. Yencharis (4) FM55/H. D. Beck FM55/R. D. Duncan FM55/G. W. Ricks FM6/E. C. Lineberry FM62/R. W. Becker FM62/J. A. Bell FM64/K. A. Young FM64/J. D. Alexander FM64/A. H. Benney, Jr. FM64/D. D. DeAtkine FM64/R. H. Moore FM7/M. D. Cassetti FM7/S. P. Mann FM7/R. O. Nobles FM7/D. A. Nelson FM6/H. L. Conway FM6/R. S. Merrian FM8/J. Funk YA/F. Borman FM4/E. R. Schiesser BOEING (HOUSTON) HA-69/C. L. Hayer HA-69/T. F. Snyder HA-69/D. W. Hackbart HA-58/R. L. Allen

2

Ċ

NH, INC. S'Enfant Plaza North, S. W.

G. Heffron D. Corry A. Marritt (MAS)

「「「「「「「」」」」「「「」」」」」」」」」

- GRUMMAN AFROSPACE CORFORATION Bethpage, Long Island New York 11714
- J. A. Wachpel R. Contract (2) R. Munaulta R. Fratt (15) R. O'Neal Computing Filot's Office

MADEACHREETE INSTITUTE OF TECHNOLOGY Instrumentation Laboratory 75 Cambridge Parkway Cambridge, Mass. 02142

Ralph R. Ragan (25) Malcolm W. Johnston Distance Salac

NORTH AMERICAN ROCKWELL CORPORATION SFACE DIVISION 12214 Inkewood Boulevard Dewney, California 90241

M. Vucelic, FB⁰⁴ A. Sohler, AE³ J. E. Roberts, AE² J. Jansz, BP¹⁵ M. B. Chase, AR³³ D. W. Fatterson, AC⁵⁰ P. C. Johnson (¹), AD⁴6 W. H. Markarin, AE³ D. Fobertson, AE³

NASA Goddard Space Flight Center Greenbelt, Maryland 20771

F. O. Vonbun, 550

NAGA Hendquarters Washington, D. C. 20546

R. B. Sheridan, MAO Mr. Lant, (2) MAO Colonel T. McMillen, MA

Robert Cherrod, XB Chet Lee MA John F. Kennedy Space Center MASA Kennedy Space Center, Florida 30899

3

R. D. NeCaffeity, CPK P. Baker, CFK C. Floyd, CFR M. Walters, CFK F. Hughes, CFK R. Gilbert, CFK/MIT

MITRE Corporation Seta Ruilding 16915 El Camino Real Mouston, Texas 77058

W. P. Kiney

A C ELECTRONICS Oak Creek Wisconsin, 52172

E. Padsack

IEM (Houston)

G. Carlow, D79

CIMERAL ELECTRIC CO. P. O. Box 2500 Daytoma Brach, Fla.

R. L. Coleman, Room A-243

GRUNMAN AEROSPACE CORPORATION 1740 NASA Blvd. Houston, Texas 77058

Mr. G. Kingsley

TRW (Houston) Space Park Drive Houston, Texas 77058

J. Carlson, H1/1040 F. Evans, H1/2010 W. Heugel, H3/2004 W. Klenk, H4/1041 J. McCurry, H2/2003 W. McKenzie, H1/2076 C. Skillern (2), H4/1013 J. Thomas, H3/2014 Library, H2/1067

TRW (LA) One Space Park Drive Los Angeles, California

J. Miller, 01/2070



Mission Planning and Analysis Division NATIONAL AERONAUTICS AND SPACE ADMINISTRATION MANNED SPACECRAFT CENTER Houston, TEXAS 77058

IN REPLY REFER TO: 70-FM-T-7

January 19, 1970

MEMORANDUM TO: See list attached

FROM : FM/Deputy Chief

SUBJECT

: MSFC/MSC ONS Computer Program Meeting

On January 15, 1970 we had a get-acquainted session for MSFC and MSC people who will be involved in the development and use of the Orbital Workshop (OWS) spacecraft computer program. Our basic objectives were:

a. For the working troops at these two centers to become acquainted with each other and understand how they work within their center and

b. To get some insight on how the two centers might work together in the most efficient and cooperative way.

In other words, we wanted to get frequent, informal communications started among the working people, which is absolutely essential if this job is going to get done properly. I think everyone present will agree that we satisfied these meeting objectives very nicely.

There is no reason to document here the little introduction speeches that made up most of the meeting, although accompanying this memo are copies of the viewgraphs Bill Chubb used. On the other hand, there were a few significant work areas meeding attention and agreements reached worthy of reporting and the rest of this memo is devoted to that.

a. At the present time there appears to be no plan for an end-toend software interface test between the MCC/RTCC and the OWS computer. Apparently it is not possible to carry out such a test when the spacecraft is on the pad. It may be possible to do something like this while the spacecraft is still in the VAB and people are going to look into that.

b. RTCC program verification is obviously a task that must be carried out with precision. This task for those programs used in conjunction with the OWS computer, such as the command and telemetry subsystems, will require assistance and support from MSFC people. In conjunction with this, MSC requested MSFC to informally explain in detail what their onboard program verification plans are during a get together in the near future. It seems quite probable that some of that effort may be utilized directly in the RTCC program verification such as telemetry tapes these tests must produce, and things of that nature. Basically, however, we are just identifying this as an area which will require some attention and coordination.

2

c. MSC people responsible for developing the MCC simulation complex and those responsible for the crew simulators have a similar need for detailed GWS computer program definition. Specifically, flight type program tapes and/or listings. They need these to develop high fidelity crew and flight control training aids and could use them as soon as they are available, even in bits and pieces. MSFC was made aware of this need and MSC will establish a single point of contact for receipt of this material.

d. Another point made on this same subject - the simulator - is brought about by the fact that the crew simulator for the OWS may not be set up to utilize actual flight programs as they do for mainline Apollo. On the other hand, in order to make sure training is true and that crew procedures and worksrounds are really proper, it is necessary that some procedure be established for maintaining the simulator up-to-date as program changes are made and idiosyncrasies are discovered.

e. It was recognized by everyone that some sort of MSFC support will be required in real time during the AAP missions. We made no attempt at this time to define just what this would be or where the people would be located.

f. MRC has the job of defining exactly how we want to handle MBC distribution of the software related documentation generated by MSFC.

g. It was agreed that informal reviews of OWS computer program development should be held by a small number of people directly involved in this work as their need becomes apparent. For example, the first of these should occur around the last week of February to go over the Interface Program Requirements Document (IPRD) that MSFC will distribute in about a week. Another should occur in May to review the Interface Program Lefinition Document (IPDD) and to prepare ourselves to support the upcoming hardware CDR.

h. Our final discussion centered on the need for some sort of Operational Handbook to be used by the crew and flight controllers working with the OWS computer. Apparently some arrangements are already in the works to develop something like this, which may be entirely adequate. MC has an immediate job to define exactly what is needed here and to determine if the documentation currently planned will be adequate and timely. If it is not, MSC may want to arrange for some assistance by MSFC not currently planned.

All in all, the consensus seemed to be that this was a pretty worthwhile seusion. The ball seems to be rolling now and we really don't foresee any particular obstacle.

Howard W. Tindall, Jr.

Enclosures 10

FM:HWT:js

AAP	SOFIWARE	INTE	RFACE	MEETING
	METC	:/MBC		-
	January	15,	1970	

H. W. Tindell	MSC-MPAD	- PM	Ext. 4676
C. D. Nelson	MSC-FCSD	CF851	8170
P. C. Kramer	MSC-FCSD	CPh1	3291
J. C. Bostick	MGC-PCD	PC5	2614
P. Segota	MBC-FSD	F \$63	2051
J. C. Lyon	MEC-FSD	7 563	2051
G. E. Coen	MSC-FCD	FC 35	5283
L. S. Canin	MEC-FCD	FC35	5283
W. E. Koons	MIC-FOD	FA	5135
R. W. Cole	MC-FSD	F \$26	2201
J. L. Cole	MSC-FSD	P 5	4085
N. B. Rutchinson	MSC-FCD	PC3	4604
L. A. Reitan	MSC-FCD	FC 6	4616
H. E. Whitacre	Mec-Aapo/km	KM	3831
S. P. Mann	MBC-MPAD	PM7	4581
M. A. Collins, Jr.	MSC-MPAD	FM13	4907
J. O'Loughlin	MSC-AA PO	KW	3051
F. E. Hurhes	KSC-FCSD	CFK (RSC)	867-8170
R. S. Hemner	MEC/FM-MO-F	MIFC (Rouston)	2716
R. Boudreau	TRW	H-4	488-3550
C. B. Malmede	MOFC/PM-SAT-E		453-0140
G. E. Hall	MSFC/PM-MD-0		453-3653
J. Ipou	MSFC/PM-SE-ATM		453-0842
F. Applegate	MCFC/R-ASTR-SGD		453-4584
R. H. Beckham	MSFC/R-ASTR-CGO		453-3200
C. W. Messer	MSFC/S&E-CSE-A		453-2787
H. L. McDarfs	MSFC/PM-AA-EI		453-2820
W. F. Chubb	MEFC/SAE-ASTR-SC		453-4588
J. T. Morris	MEFC/Sperry Rand		- 539-3771
E. A. Reynolds	NEC/LE-ENG-61		867-7492
J. J. Tadich	KSC/LB-ENG-62	· · · ·	867-6253
0. Cerriott	MSC-FCOD-CB	СВ	



NOMINAL DEVELOPMENT CYCLE FOR THE ATMDC SOFTWARE/AND RELATED ACTIVITIES

DUE DATE **APR 15 70 JAN IS 70** APR 28 7 111 2 - 70 AUG 4 71 FEB 3 MAR 3 MAR I **FB** 3 NTERFACE PROGRAM REQUIREMENTS DOCUMENT (IPRD) INTERFACE PROGRAM DEFINITION DOCUMENT (1PDD) CRITICAL DESIGN REVIEW (CDR) OF PVP, PDD, . FINAL PROGRAM DEFINITION DOCUMENT (FPDD) PRELIMINARY DESIGN REVIEW (PDR) OF PDD PRELIMINARY DESIGN REVIEW (PDR) OF PVF PROGRAM REQUIREMENTS DOCUMENT (PRD) PHASE I PROGRAM AND DOCUMENTATION MILESTONE A. PRELIMINARY PART I B. FINAL PART I AND PART II PROGRAM VERIFICATION PLAN (PVP) REVIEW AND ASSESSMENT OF FPDD PROGRAM DEFINITION DOCUMENT INTERFACE PROGRAM (IP) TEM



AUG 4 71

PHASE I PROGRAM

Ere D



PRELIMINARY DESIGN REVIEW OF PDD

FORMAL TECHNICAL REVIEW OF THE BASIC DESIGN APPROACH USED IN THE PDD; CONDUCTED BY THE ATMDC CONTRACTOR FOR MSFC.

PRESENTS

DESIGN PHILOSOPHY

COMPUTER MEMORY UTILIZATION

CRITERIA FOR SCALING REQUIREMENTS

RESULTS OF MATH MODEL SIMULATIONS

POSSIBLE PROBLEM AREAS

KNOWN DEVIATIONS FROM ORIGINAL DEFINITION

ASSURES

PROGRAM DEFINITION DOCUMENT IS A SOUND BASELINE FOR THE FLIGHT PROGRAM. 5

PROGRAM DEFINITION DOCUMENT CONTENTS

GENERAL MISSION DESCRIPTION, OBJECTIVES

MISSION REQUIREMENTS, CONSTRAINTS, SPECIAL FLIGHT CREW REQUIREMENTS

PRELIMINARY ATMDC PROGRAM REQUIREMENTS

ATM EXPERIMENT COMPUTATIONS ORBITAL PARAMETER UPDATE COMPUTATIONS SYSTEM TIMING COMPUTATIONS STAR TRACKER COMPUTATIONS

ROLL REFERENCE EARTH/STAR OCCULTATION MOMENTUM DESATURATION COMPUTATIONS BACK UP ORBITAL PLANE UPDATE COMPUTATIONS DISCRETE AND INTERRUPT PROCESSING PCS PANEL DISPLAYS TELEMETRY SIGNAL PROCESSING ETC.

DATA FOR SIMULATIONS

control gains Mass and inertia data Aerodynamic data



CRITICAL DESIGN REVIEW

FORMAL TECHNICAL REVIEW OF THE IMPLEMENTED DESIGN OF THE PROGRAM DEFINITION DOCUMENT, THE PROGRAM VERIFICATION PLAN, AND THE PHASE I PROGRAM: CONDUCTED BY ATMDC CONTRACTOR FOR MSFC.

PRESENTS

CHANGES TO PDD AND PROGRAM IMPACT IMPACT OF FINAL MISSION DEFINITION DOCUMENT BASIS AND LIMITATION OF PROGRAM VERIFICATION PLAN FINAL CONFIGURATION OF FLIGHT PROGRAM OUTSTANDING CHANGES TO FLIGHT PROGRAM

ASSURES

PDD PLUS CHANGES ADEQUATELY DEFINES THE DESIGN FOR THE FLIGHT PROGRAM. PROGRAM VERIFICATION PLAN SPECIFIES AN ADEQUATE VERIFICATION PROCEDURE FOR THE FLIGHT PROGRAM. FLIGHT PROGRAM DESIGN WILL SATISFY ALL KNOWN REQUIREMENTS EXISTING THROUGH FINAL PROGRAM DEFINITION DOCUMENT DELIVERY. 6.00

FINAL PROGRAM DEFINITION DOCUMENT (FPDD)

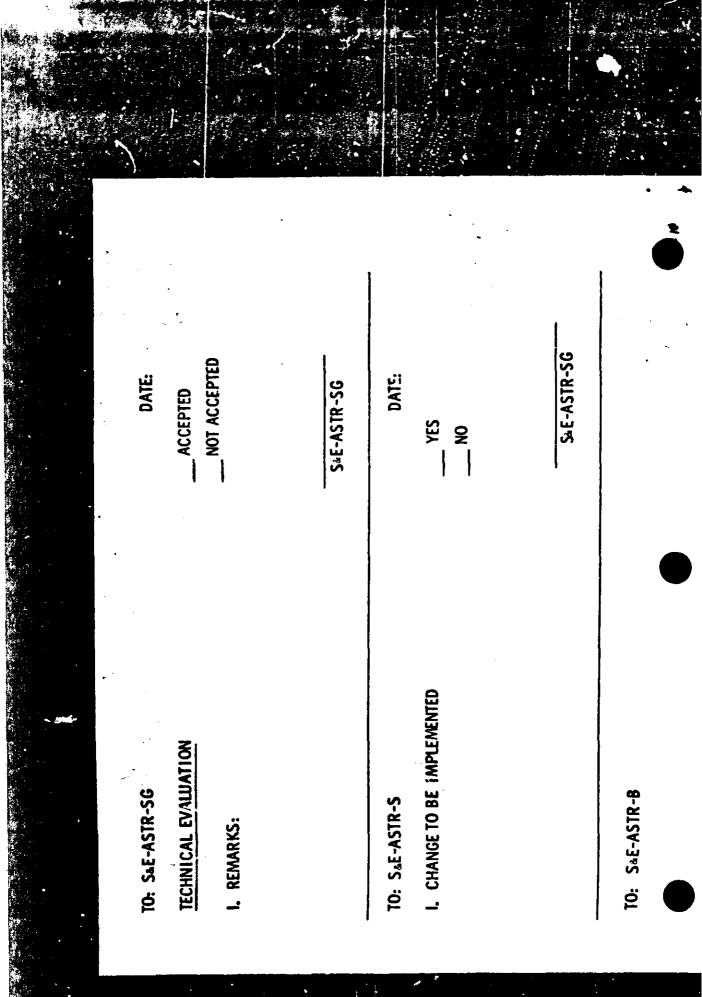
UPDATES AND COMPLEMENTS PDD

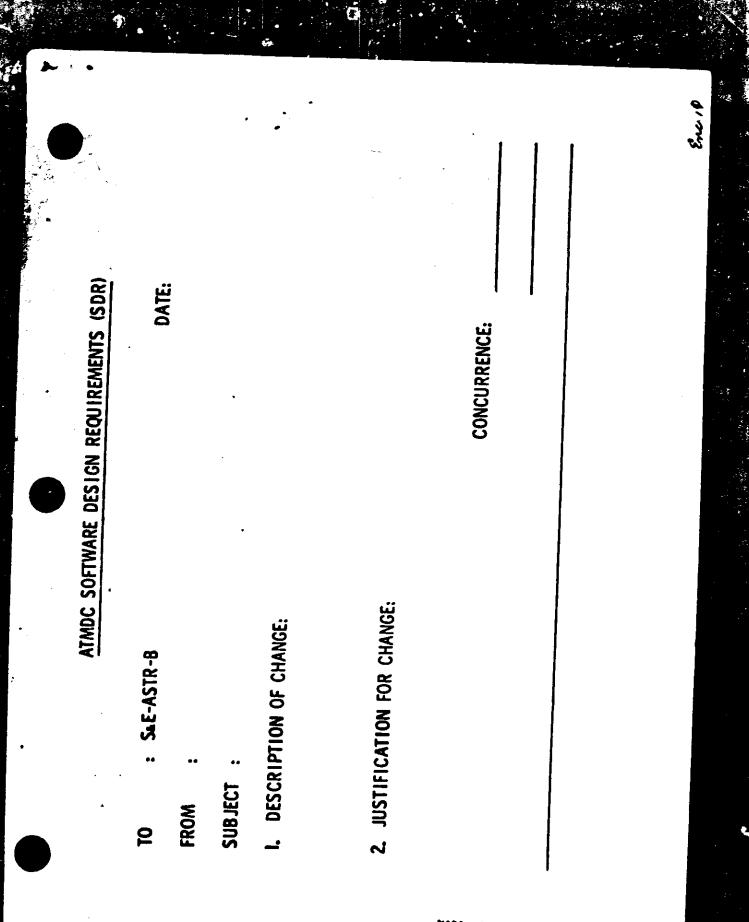
FINAL LOGIC REQUIREMENTS FINAL ORBITAL DATA OTHER CHANGED INPUT DATA 6.1

FINAL DATA DOCUMENT FINAL ORBITAL PARAMETERS, ETC.

OTHER PROGRAM CONSTANTS

Ere 9





WASA ---- MSC --- Comi, Hauston T.----

---- Comi, Her



Micolon Planning and Analysin Division NATIONAL AERONAUTICS AND SPACE ADMINISTRATION MANNED SPACEGRAFT CENTER HOUSTON, TERAS 27058

IN REPLY REFER TO: 70-TM-T-6

January 15, 1970

Mail Hga / 2 speare som

MEMORANOUM IT):	See list attached
FROM	ł	FM/Deputy Chief
SUBJECT	t	Cabbeges and Kings

During an informal conversation with a couple of different cuys, I have been asked if MFAD may have some suggestions in a couple of areas. I wouldn't be surprised if we do, so I thought I would send this little note around to ask you.

1. The other day Jay Honeycuit asked if we might suggest some neat situations he might include in the simulations to train the flight controllers and crew. You remember before the last mission we suggested several lulus for powered descent which were not only a lot of fun for us but quite profitable for the operations team. This time we should get our suggestions in much sooner and, of course, they need not be constrained to powered descent. Maybe we can strain the system for the DOI burn or entry. To be really dirty, it seems to me we should take advantage of our knowledge of limitations in the RTCC programs and tight spots in the mission plan itself.

2. As a result of my bellyaching about how our Mercury and Gemini experience with venting didn't seem to help in the design of the Apollo spacecraft. I was made aware of an on-going effort at MSC to develop a document called the "Manned Spacecraft Criteria and Standards." A guy from the Standards Engineering Office, Jim Donnell, came over to discuss modification to the venting standard and asked for suggestions regarding other things that have been bugging us. Plume impingment came immediately to my mind and I am going to write him one for that. According this document. It apparently becomes part of their contract. If that's the case, it struck me quite worthwhile to take this opportunity to put our complaints into this document. If you have any suggestions, why don't you get in 'ouch with me or Jim Donnell. If you're interested in what the document looks like, come by my office.

Howard W. Tindall, Jr.

FM: HWT: Ja



NATIONAL AERONAUTICS AND SPACE ADMINISTRATION MANNED SPACECRAFT CENTER HOUSTON, TEXAS 77058

IN REPLY REFER TO. 70-PA-T-BA

January 20, 1970

MENDRANDUN T	Dt	800	list	stached .
--------------	----	-----	------	-----------

PROM	ł	PA/Chief, Apollo Data Priority Coordination	
SUBJECT		The Apoll' perdension and be about a	

JECT : The Apoll: rendervous can be shortened by 2 hours

As you no doubt are sware, there is a movement affort to shorten the Apollo rendezvous by 2 hours. This would be fone by eliminating the CSI and CDH maneuvers and executing TPI about 3 hour after insurtion. I thought the reason this was being considered was to reduce the crew's workday, which has been pretty long. Apparently it is also to permit more EVA time on the lunar surface. In any cuse, a gang of us got together January 14 to talk it over. We were interested in hearing about what work has gone on, what the feasibility of doing this is, and to decide where to go from there. This memo 12 to briefly describe the technique (Ed Lineberry's people are documenting this in detail and if you are interested you should call him) and to let you know that it does appear feasible. I will also note what has to be done now - the first thing being, to obtain MBC management approval to go

Following is a brief description of what the technique is:

a. Both the CSM and IM platform are aligned prior to IM lift-off. They are not ordinarily realigned during the rendezvous.

b. The CBM orbital should be 60 n. mi. circular as before. The LM insertion orbit will be 10 x 48 n. mi., instead of 10 x 45 n. mi. This small change will cause the post-TPI trajectory to be virtually identical to that utilized in the past.

c. Lift-off will be timed to provide the proper relative position of the LM to the CSM at the time of TPI execution which will occur 38 minutes after insertion. Thus, lift-off would be about 25 minutes earlier than on previous missions.

d. It should be possible to obtain at least 25 marks by each spacecraft for their rendezvous navigation. Since we intend to always use the time option of the TPI targeting program, it should be possible to continue navigation significantly later than in the past. It can't slip early on us. e. The TPI maneuver is significantly different than before. It is shout 85 fps and rather than along the line-of-sight, it is almost perpendicular to it (i.e., pitched down about 45°). Also, in order to provide an in-plane braking, the TPI maneuver will be made to force a node 90° later, that is, at the second midcourse maneuver.

f. We concluded that, since the LM TPI meneuver is RCS, the probability of an unexpected LM inability to execute the maneuver is almost zero. Accordingly there should be no requirement for the CSN to prepare to execute a mirror image TPI meneuver. Of course, if a LN failure has occurred which would preclude its performing TPI, the CSN would do it. It was noted that, since a CSM TPI would result in a very low orbit, it must also be active for braking.

Although we probed all related areas, we could find very little adverse impact by going to this plan. Certainly we have not changed the descent aborts and their associated rendezvous techniques - that is, one and two rev plans, including the CSI and CDH would still be utilized exactly as before and, of course, the crew and ground control must be trained and prepared to do them. This plan essentially consists of eliminating part of that standard rendezvous and, therefore crew training is unaffected. One area that FCSD will proba 1. look into is the provision of TFI chart for the crew to backup the FGNCS and AOS. If these are required, they must be substantially different from the current ones.

The only other open area deals with changes to the RTCC. Only two were identified - the lift-off time computation and a program to determine a trim maneuver after LM insertion into orbit. The former should be extremely simple, if it is required at all. The need for the latter will depend to some extent on the sensitivity of the rendezvous to small errors in actual LM lift-off time and other insertion dispersions. Ed Lineberry's people will continue their work in pinning down this sensitivity. The three involved FOD divisionswill then establish whatever new RTCC requirements are really needed. This should be done within a week or so.

One pseudo-mission rule we agreed on was that this rendezvous approach nhould only be used in the nominal case when all important systems and trajectory conditions are as they should be. That is, if things like the rendezvous radar, the tracking light, or any of the other systems used for rendezvous are known to be broken, or if we have targeting problems, such as poor definition of the LM's position, or of the CSM orbital elements we would, in real time, switch from this quick rendezvous to the standard approach used on all previous flights. Of course, this switchover must be made before lift-off since after that time we will have created a phasing situation that pretty well commits us to go on with the shortened plan.

A CONTRACTOR OF A CONTRACTOR

, P

In summary, a simple approach to shortening the Apollo rendezvous by 2 hours was agreed upon by just about everyone interested in this subject. The impact seems quite limited and, to me, well worth paying for the rather attractive benefit. I would be surprised if we have overlooked anything that would change this pisture although, of course, it is possible, I suppose. Accordingly, we will continue working on this approach - cleaning up the locse ends noted above and will approach our leaders to see if it should be incorporated into the Apollo 14 mission. Essentially what we are offering is an increased capability which can be used either to extend the lunar surface work or to just shorten a long, tough day.

mda Tinde) Jr.

+ 14-14-14-3

PA:HWT:10

Memo of 1/7/70 removed + fled under APOLLO-11 RS made a note chat to would need at for APOLLO-11+12 Chronichnig: Subject: Important-LM Computer program change Yor APOLLO 13 descent



NATIONAL AERONAUTICS AND SPACE ADMINISTRATION MANNED SPACECRAFT CENTER HOUSTON, TEXAS 77950

IN REPLY REPER TO: TO-PA-T-2A

January 5, 1970

MENDRANDUM TO: See list attached

FROM : PA/Chief, Apollo Date Priority Coordination

SUBJECT

: A small change in CSM DOI confirmation procedures

We ran into a little snag on confirming the CSM DOI meneuver which has forced us to change the mission technique a little bit and I think you should know about it.

The CSM DOI burn brings perigee to about 8-miles sltitude and it only takes an overspeed of 10 fps to cause an impact. Accordingly, we must have absolute confidence that such an overspeed has not occurred. On the other hand, we strongly desire to give the G&N every chance to do its job since it almost certainly will do it right. For this reason we have retained the simple crew technique for protecting against a malfunctioning G&N by manually shutting down the engine if the predicted burn time is exceeded by 1 second, and we are not including the EMS in the logic. If at the conclusion of the maneuver the EMS confirms that the GAN did right, we should have confidence that everything is okay since that has got to be more than just coincidence. Our only problem occurs if both the GaN and EMS appear to be operating properly, but the EMS indicates an overspeed. Then something must be done to determine which of the two systems is correct. If the GaN proves to be correct, we should press on with the mission. If the EMS is right, an emergency maneuver must be executed within 1 hour to get out of there and, since the GAN must be broken, the landing will probably have to be abandoned. Originally we intended to solve this dilemma in the unlikely event it occurred by having the cr w note the time of earth rise. It was originally felt that this observation would provide the crew an absolutely dependable, simple onward technique for making this critical decision. We have since found that that is not so dependable and have chosen to use an alternate procedure. Namely, we have been unable to find dependable onboard techniques and have decided to depend on the MSFN tracking and NCC processing to determine which of the sources is correct if the GAN and EME disagree with each other. This can be done dependably to inform the crew in time for them to execute the bail-out maneuver. This procedure has been agreed to -

over the phone by key flight controllers and the prime Apollo 13 crew, and it will be used during the simulations starting this week. Work on earthrise procedures is being terminated.

NAŠA

- MBC

Howard W. Tindall, Jr.

PA:HWT:js