MSC-01286

NATIONAL AERONAUTICS AND SPACE ADMINISTRATION

MSC INTERNAL NOTE NO. 69-FM-327

December 31, 1969

RTCC REQUIREMENTS FOR MISSION H-3: LOI TARGETING

Lunar Missian Analysis Branch

MISSION PLANNING AND ANALYSIS DIVISION

MANNED SPACECRAFT CENTER HOUSTON.TEXAS

MSC INTERNAL NOTE NO. 69-FM-327

PROJECT APOLLO

RTCC REQUIREMENTS FOR MISSION H-3: LOI TARGETING

> By Robert F. Wiley Lunar Mission Analysis Branch

> > December 31, 1969

MISSION PLANNING AND ANALYSIS DIVISION NATIONAL AERONAUTICS AND SPACE ADMINISTRATION MANNED SPACECRAFT CENTER HOUSTON, TEXAS

-. Berry Annto Lunar Mission Analysis Branch Mut Approved aver, Chief Mission Planning and Analysis Division

BTOC REQUIREMENTS FOR MESSION H-3: LOI TARGETING

By Robert F. Wiley

1.0 SUMMARY AND INTORDUCTION

Because of apprince gained from previous lassr iseless, the GD targhing hadr should be updated. Evernth things witch are now being does inflight or is real time through use of graphs should be surposted, is addition, the explaints be changed from autocalic comparisons of solutions for a recev of arizents at the landing site to computation of solutions of the stress of arizents at the landing site to computation of solutions of the stress of arizents at the landing site to computation of solutions of the stress of arizents at the landing site to computation of

The present AGI Languing load angues several type of macrows ends are proved as a collation or the Dis produce p type has a charben of the presence of the second several type of the second backles the presences in only a fitcular with, presence with the hadden the presence of the second several type of the presence of the second second several type of the second second backles of the second secon

The same philosopy that we used for the present program is used in the sphate physics. This philosopy contrast of there thatse, "They," the sphate physics, "They," and the physical and complete the second that the sphate set of the sphate set of

2.0 LOI SOLUTIONS

Some terminology must be defined. A positive rolation is one whose perime is recarded measi (i.e., in the direction of motion) is a measure solution is one whose perlime is rotated build (i.e., apports to the direction of rotation. Fight sublices are computed and all strapping objects to be some willow in the loading site. That does not a propose the solution endpoint we solution. The four types are as a solution of the solution endpoint we solution.

a. Plane solutions: obtain the desired azimuth at the landing site siving up the lunar orbit perfine altitude if measury.

b. Coplanar solutions: obtain the desired lunar orbit shape in the plane of the approach hyperbols with a pre-hyperbolic perfume impulsive point for the positive solution and a post-hyperbolic impulsive point for the possive solution.

c. Minimum 0 solutions: obtain the desired lunar orbit shape and minisize the wedge angle between the actual and desired lunar orbit within an input wedgem allocable 4%.

 Intersection solutions: obtain the desired azimuts at the landing site and adjust the first lunar orbit perflume allutate to obtain an intersection yith a desired lunar orbit at some point part LGI.

For the intersection solutions, the means that perclame of the first lawar orbit may be above or below the second in perclame of the first is specifical by a full rand, with the humar perturb perlime attractive equal to the model attrace, if the perlime attracts is larger than the altracted attracts of the second law is no further conjustance and one

Note that this logic is like the one-arignth logic of the old program with intersection and positive-seguire solutions added and with a more soch attanted method of lumar orbit propagation.

3.0 DISCUSSION OF THE LOOIC

The LOI-L measurer is targeted hand on the following assumed trajectory parties to be heading site. All plane charge is accomplated and that a generalized them adjunts the implace orbital elements such that a generalized with the common site heading give. It is not always pessible to meet all desired end conditions, and thus the various soluions perimped performance computed. The time at the locales give is estimated from the two initial parting motion (Dec. 4 at 10-0-3) and the maker of two is each, because place perturbations are dependent on the other from the hyperbola to the first 10 s entered. (This logge at first only the estimated time at the first 10 s entered. (This logge at first only the estimated time at the first 10 s entered. (This logge at first only the estimated time at the first 10 s entered. (This second second

The backward integration from the landing site is done with the integrator to obtain the implane elements of 100-2 used to compute intermedian solutions and the plane used to determine the node between the hyperbols and 100-1.

A maximum allowable LGI AV for both positive and negative solutions is enterned (AV_{DAX+} and AV_{DAX+}) to calculate minimum 6 solutions. Unlike the old program, solutions will be computed here even if AV is less than δV_{max} .

The logic is divided into two major parts after the orbit has been backed up from the handing site and the coplanar solutions have been calcuisted. Go one path the HZO-1 place and hyperbols place are within none specified small angle of each other; on the other path, they are further spart.

To compute solutions for small plane changes, the capability is provided to compute intersection solutions in the minimum 0 solutions' planes. This capability is used when the planes of the minimum 0 solutions are so close to the desired lumar orbit plane that the difference is negligible.

The modal altitude and true showaly for the $\frac{v}{mx}$ and $\frac{v}{mn}$ lunar orbits are computed. The 7 at the LKS to give a mode at hyperbolic perglame is computed. However, no solutions are computed for these attention.

The flow charts at the end of this internal note give the detailed computations discussed above. There is a functional flow chart, followed by detailed flow charts.

4.0 MED INFUTS

LOJ targeting will require an initialization MED to enter the quantities that normally would not change. These quantities are as follows. 5. The lumar orbit parameters at the landing site except for azimuth: 4, A, R of surface, b_a, b_p, angle of perilume from the site, b_a (b_a is measure if the site is portperilume).

b. Sumber of revu in the first and second lunar orbits, revs 1 and revs 2. Revs 1 may have a fractional part.

c. True anomaly for transferring from the hyperbola to LPO-1, a

d. Altitude constraint of the intersection solutions, $\Delta h_{\rm bias}$ $\Delta h_{\rm bias}$ is negative if LPO-2 is to be below the LPO-1 perilume. The $\Delta h_{\rm brids}$ and n_1 should revert to zero.

e. A flag to specify if plane of minimum & nodes should be used to compute intersection solutions. This should revert to plane solutions.

The computational MED should have the following information.

a. Apolume and perilume altitudes of the first LPO

b. A maximum allowable AV for the positive solutions and a maximum allowable AV for the negative solutions

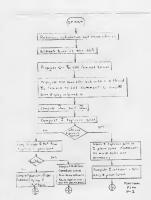
c. The maximum, desired, and minimum azimuths at the landing site

5.0 FLOW CHART NOTATION

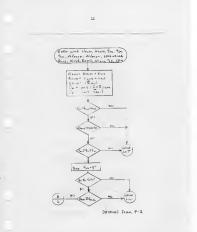
LLS	lunar landing site
Yes, Yas, Ymn	maximum, desired, and minimum azimuths at the Li
LPO	lunar parking orbit
"ALPO * "PLPO	spolume and perilume altitudes of the first LPO
∆V _{max+}	the maximum allowable LOI AV for the \ast solution
∆V _{aax-}	the maximum allowable LOI AV for the - solution
revs 1, revs 2	revs in the first and second LPO's

$\begin{array}{cccc} db_{nlow} & difference here parties or the second 270 that do be a parties on the second 270 that do be a second 270$		
$ \begin{split} 1 & \mbox{ and } for \end{tabular} \begin{tabular}{lllllllllllllllllllllllllllllllllll$	^h _{bias}	difference between the perilume of the first LPO and the position on the second LPO
$ \begin{array}{cccc} & & & & & & & & & & & & & & & & & $	⁵ 2	true anomaly at which to get on the first LPO. Used only for $\mathbb{T}_{\rm LLS}$ estimate
$ \begin{array}{cccccccccccccccccccccccccccccccccccc$	SPE	hyperbolic perilume state vector
$ \begin{array}{c} \overset{\mu\nu}{\int}^{\mu\nu} & \dot{\theta}_{\mu\nu} \cdot \dot{\theta}_{\mu\nu} & \dot{\theta}_{\mu\nu} + \dot{\theta}_{\mu\nu} & \dot{\theta}_{\mu\nu} + \dot{\theta}_{\mu\nu} & \dot{\theta}_{\mu\nu} + \dot{\theta}_{\mu\nu} & \\ & & & & & & & & & & & & & & & & & $	ΰ _H	unit angular momentum vector to SPH
$ \begin{array}{ccc} \begin{array}{c} \begin{array}{c} \begin{array}{c} \begin{array}{c} \begin{array}{c} \begin{array}{c} \begin{array}{$	û _{pe}	unit position vector to hyperbolic perflure
$ \begin{array}{llllllllllllllllllllllllllllllllllll$	$\hat{\boldsymbol{\upsilon}}_{nx},\hat{\boldsymbol{\upsilon}}_{ds},\hat{\boldsymbol{\upsilon}}_{m}$	orbits backed up to LOI, including propagation in
$ \begin{split} & \begin{array}{lllllllllllllllllllllllllllllllllll$	\$ _µ	
$\begin{array}{cccc} & & & & & & & & & & & & & & & & & $	û _n	unit $(\hat{\theta}_{RG} \times \hat{\theta}_{RCFA})$
$ \begin{array}{llllllllllllllllllllllllllllllllllll$	U _{XTRA}	unit angular momentum vector to the LPO at the LLS made from $\phi_{\rm HX}=5^\circ$ backed up to LDI
$ \begin{array}{cccc} v_{1} & v_{1} & v_{2} & v_{3} & v_{$	ΔW±	AV's for + and - solutions
$ \begin{array}{llllllllllllllllllllllllllllllllllll$	°, c ^H	n_{ϕ} \oplus of the hyperbols at perilume
$ \begin{array}{llllllllllllllllllllllllllllllllllll$	Û _s	unit normal to the solution plane
$ \begin{split} & \overset{-}{\operatorname{h}}_{\operatorname{det}} * \overset{+}{\operatorname{h}}_{\operatorname{det}} * \overset{+}{\operatorname{h}}_{\operatorname{det}} & \text{true subsalies of the } \overset{+}{\operatorname{g}}_{\operatorname{det}} * \overset{+}{\operatorname{g}}_{\operatorname{det}} * \overset{+}{\operatorname{h}}_{\operatorname{det}} & \operatorname{nodes} \\ & \overset{+}{\operatorname{g}}_{\operatorname{pops}} & \operatorname{computed} \; \forall \; \text{ at LLS to have node at hyperbolic perlime} \\ & \ast & \text{ denotes the positive solution} \end{split} $	Û _{pl}	
<pre>Ppays computed # at LLS to have node at hyperbolic perilumn + denotes the positive solution</pre>	$\hat{\boldsymbol{u}}_{\mathrm{L}}$	projection of $\hat{\boldsymbol{U}}_{p1}$ in the $\hat{\boldsymbol{U}}_{p}$ + or - planes
+ denotes the positive solution	"mx" "ds" "mp	true anomalies of the ${\Psi}_{\rm max},~{\Psi}_{\rm ds},~{\Psi}_{\rm man}$ modes
	° peyn	computed $\ensuremath{\vec{\tau}}$ at LLS to have node at hyperbolic perilumn
- denotes the negative solution	+	denotes the positive solution
	-	denotes the negative solution

6.0 FLOW CHARTS FOR LOI TARGETING PROCESSOR



"I MARKET OPE OF BOCH place Silve 1. exicent adams & to an Areases Bren MALDIN ELEMENT: the pole should be ruce 1 mores er er investing as the small add place change Compute & more reading aging agine T m o P Salah, COMMENT: FR. + ar - NO O SUL S FUE AVE INTI the corresponding to re - intersections Sele . I Are be remainded ... Transfer to the MPT FUNCTIONAL FLOW Exit (215918

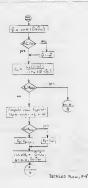


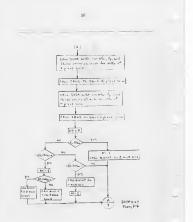


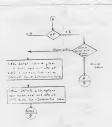
DETAILED FLOW, P-3

STORE ± coplaner solas Un I place sales CALL INTER with + plane Solo hode state and als LOO AB IN LEW (few fine car En BRIEDS - + Internets " CALL IN'ON WES- prost pt LLIE East for - Interve h . ..

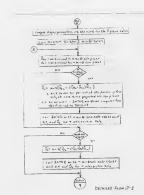
DETHILED FLOW, P-4

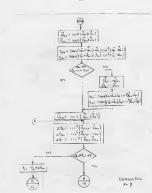


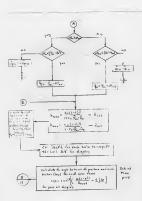





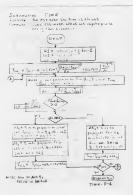
DETRILED FLOW, P-7



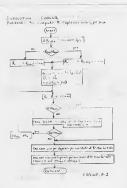


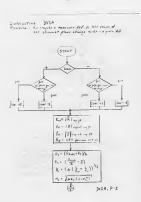


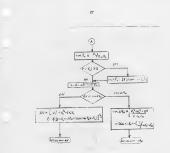




Roz + option roburg 10 bearing for set Rea . parises . 2 . Des : priver were then mar sund yours has a palace radius of LOO backed of to LOT Roy - portaon up a permenentedo a a m ala - Ros-Ros ADO' RA-RAS Aug + SIGN ((Up + + Up) + (+++) +) ++++ (Gg - Gg) Manur Part






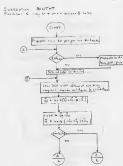


DVDA, P.Z.

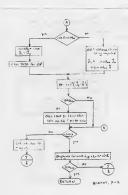
& move alvinay at sith a in







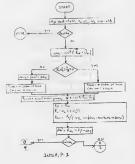
MINTHT, P-1



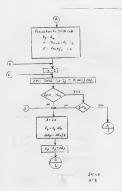
SUBDOUTINE Puzznak: to compute dan)/dap where the wathe difference between a postion on the second LPD and Ro of the fine LPD. commun Used - computing intersection solves ante . or of LPO backed of from LES to Lot 2 Rui IRlewride Dille . Septente or of the node and person of the LPD Donkering from the LLS (LAS) o, + of present in mallero Ru present problem a spor Findet Rp 26 , 1 2 610 80 +2 in -1 Set 4, Jull 1 per provert Re if mend chu NO EN DHDR. P-1




DHOR, P-2



SUBROUTINE INTER PORTONE. tor- INHUSELEN SUBS



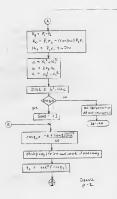





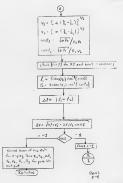


INTER D-4 SUBROUTINE DELNZ . PURPOSE: To support the AV for the menouser often Lal









ARA --- Mid ---- Carel Heynton, Tanan

Addressees: _IBM/J. Hoskins (5) H. Norman S. Jeres M. Jones THW/J. NcNahon -D. Gafford (3) MR/L. Dungeith J. Stokes (3)-- PM/J. P. Mayer-R. P. Parten -Aranch Chiefe - FM6/R. Regelbrugger -7EW Library (1) -TEM/C. W. Pittman (4) - THE Library - N6/Tuchnical Library-(2) CEPh/P. C. Kramen-.(934/J. B. Jones-EG/R. G. Chilton -R. A. Cardinar "D. C. Cheathan MD/D. E. Marnard. FD12/8. Mars-SD7/R. V. Batter W. G. Rose C/S. F. Kranz G. S. Lunney-S. C. Bostick (?) C. E. Charlesworth -T./J. B. Hapmack-fel WES/L. Dungan W. Reynolds VM5/J. D. Yencharis-R. F. Wiley-Q. A. Holmes-K. T. Zeiler R. S. Davis FM 54:JDYencharis:jrh

FM15/Report Control(30)

Dist. 12/31/69 9:15 HH 10/31/69 M.+ 9:25

NASA	- Menned Spacacraft Conter	1. Type of		
RELEASE APPROVAL			ntification	
		69-326-	of Pages	
TO:		3.FRCH:	of rages	
			plauning and analysis sion Analysis	
4. Title or Su			Date of Paper	
5. Author(s)	ANTS FOR MISSION N-3: LOI !		December 31, 1969	
	Robert F. W1			
Number of	6. Dis	tribution	Special Handling	
Copies	Addresse	65	Methods	
	_	-	-	
This is Signature of Ag	opropriate Assistent Director	on Release Approval d of Division Chief		
This is Signature of Ag	an addition to distribution Branch Head Signature	on Release Approval d of Division Chief	ated, Date	

Memorandum

TO Sae list celow

DATE: Dec. 22, 1969

FROM : FUS/Chief, Lunar Mission Analysis Branch

69+F1(54+320

suspect: RFCC requirements for Mission H-3: LOI targeting

The enclosed MSC Internal Note No. 69-3M-327 contains detailed RTGC requirements for the LOI targeting processor for Mission M-3.

The major changes incorporated in this new targeting logic are:

 Delation of the automatic computation of the range of azimuths at the landing site solutions.

 Addition of "intersection solutions", to insure intersection between the first and second lunar parking orbits.

3. Sotation of the LOI-1 ellipse, both forward and backward.

 Incorporation of the BTCC integrator in a more sophisticated approach to the propagation of the lunar parking orbits.

Rented & Burg

Chief, Mission Flanning and Analysis Division

The Flight Software Branch concurs with the above recommendations.

Junes C. Stokes, Chief

Flight Software Branch



Buy U.S. Saving Bonds Regularly on the Payroll Savings Plan