MIT/IL PRESENTATION FOR THE MISSION "H" APOLLO 12

FLIGHT SOFTWARE READINESS REVIEW HELD AT NASA/MSC ON 15 OCTOBER 1969

CONTENTS

R. LARSON

SECTION I CSM COLOSSUS 2C (COMANCHE 67)

A. Summary of COLOSSUS 2C Development

B. PCR/PCNs and Anomalies Incorporated

C. Performance Testing

D. Procedural Testing

E. STG Testing

F. RTCC Testing

G. Documentation Review

H. Anomalies Existing

J. MIT Recommendations

SECTION II LM LUMINARY 1B (REVISION 116)

A. Summary of LUMINARY 1B Development

B. PCR/PCNs and Anomalies Incorporated

C. Performance Testing

D. Procedural Testing

E. STG Testing

F. RTCC Testing

G. Documentation Review

H. Anomalies Existing

J. MIT Recommendations

SECTION 1

CSM PROGRAM

SUMMARY OF COLOSSUS 2C DEVELOPMENT

Establishment of a COLOSSUS 2C Assembly	
Release of COLOSSUS 2C (Comanche 67) for Rope Manufacture	
Completion of Mission "H" Level 6 Testing 8 October 1968	9*
Total Number of PCR/PCNs Accomplished in the COLOSSUS 2C Release	
Total Number of Anomalies Fixed in the COLOSSUS 2C Release	

C-2

* Pending completion of Rendezvous and RTE with "H" trajectory

COLOSSUS 2C PCR/PCNs IMPLEMENTED

278 A Fixed DUMPCNT.

781.1 PIPA Bias Compensation Scale Change.

- 785 Reverse V50N18 Logic in P20.
- 787 Make N63 Count during P61.
- 791.1 Do Not Allow a Proceed Response to a V21, V22 or V23.
- 798.1 Reset GLOKFAIL in R00.
- 799 V82 Time Option.
- 801.1 Make BAILOUT Alarms Start with 3XXXX and POODOO Alarms with 2XXXX.
- 802.1 Save Alarm Data after "Error Reset".
- 803 Change Entry Final Phase Table.
- 807.1 Add Present Time Option to P21.
- 809 Error Variance Computation for VHF Range and Alternate Line-of-Sight Measurements.
- 810 YAW DAP CDU Sampling.
- 811 TVC DAP Gain Change.
- 812.1 Resetting and Setting the EXTERNAL ΔV Flag.
- 815 Digital Autopilot Barbecue Mode Routine.

- 825.1 Display Option 3 in P52/P54.
- 826.1 Reverse P76 Display.
- 831.1 Lambert Overflow Protection.
- 832.1 Reduce Restriction of Running R05 Only in P00.
- 833 SWTOVER Check.
- 835 Change Recycle Point on N63 in P61.
- 837 Change Constant Drag Controller Gains.

PCR/PCNs INCORPORATED IN COLOSSUS 2B

C-4

- 773.1 Fix Constants for Planetary Inertial Orientation Subroutine.
- 776.1 Improve Timing for R2 Lunar Potential Model Integration.

ANOMALIES FIXED IN COLOSSUS 2C FOR COMANCHE 67

C-5

COM 12, REV 1	Improper REPFRAC Values.
COM 13	V78 Does Not Terminate.
COM 14	P17 Does Not Terminate.
COM 15	Coding Error in Restart Tables.
COM 16	$\Delta V \neq 0$ at First Mark.
COM 17	Error at Ranges Greater than 163.83 NM.
COM 18	Software Restart (BAILOUT or POODOO).
COM 20	Anomaly COL 69 Not Completely Fixed.

÷.

PERFORMANCE TESTING

Boost Takeover during Polynomials.

CSM Active from Insertion (Nominal Tracking Schedule) (LM in 10 x 45 Orbit).

CSM Passive from Insertion (Nominal Tracking Schedule).

CSM Active from Insertion (Optics Only).

CSM Active from Insertion (VHF Only) (Use "H" Pad Load Data).

Rescue #1 - Aborts from PDI₂ + 2 Min.

Rescue #2 - Aborts from PDI₂ + 2 Sec.

Rescue #3 - Aborts from PDI₂ + 700 Sec.

Rescue #4 - Aborts from PDI₂ + 21 Min , 24 Sec.

Landing Site (Zero W-matrix) Auto-optics and Downlink Verification.

RTE (EI - 30 Hours) (To Splash).

TEI - No Communication Followed by P23 Out Past Sphere and then P37/P 40 (To Splash). Entry

C-6

CMC TAKEOVER OF SATURN GUIDANCE DURING BOOST

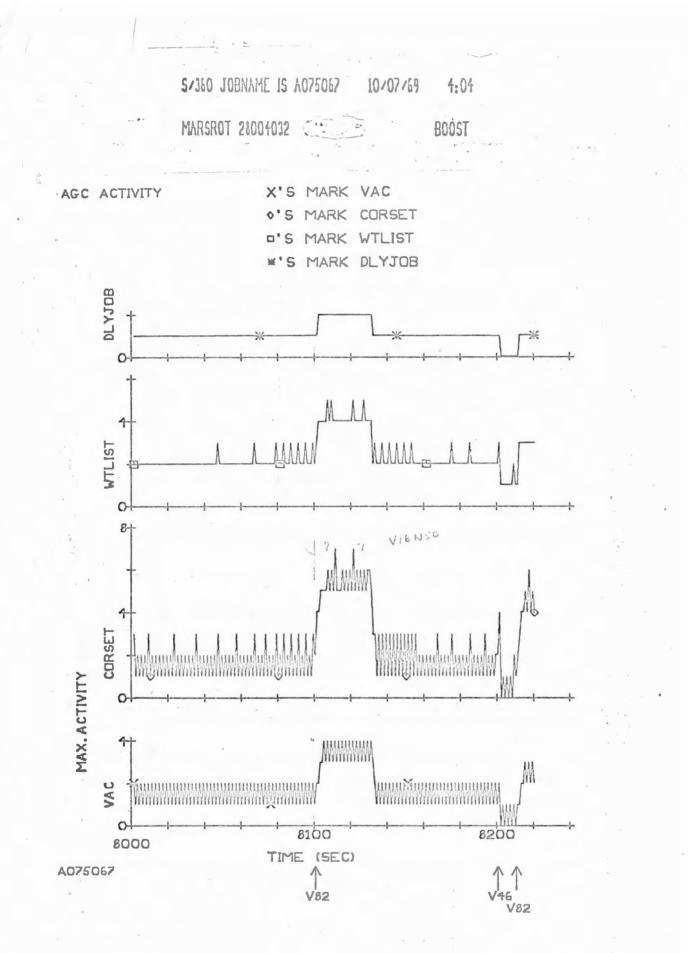
 This run was made with padloads for both the "F" and "G" Missions, using Revision 67 of COMANCHE. The L/V switch was set to "CMC" at 40 seconds after liftoff.

Performance of the simulated Saturn Launch vehicle under CMC control was documented to be stable during all stages of boost.

- 2. The following items were also documented to be well within acceptable limits:
 - (a) Liftoff REFSMMAT calculation.
 - (b) P11 N62 DSKY display.
 - (c) State vector errors.
- 3. No discrepancy in the form of alarm, abort, or loss of downrupts was noted for the 6.1.1 run.

In order to document the AGC loading during boost and verb 82, plots of AGC Activity and Duty Cycle are attached.

C-1



010

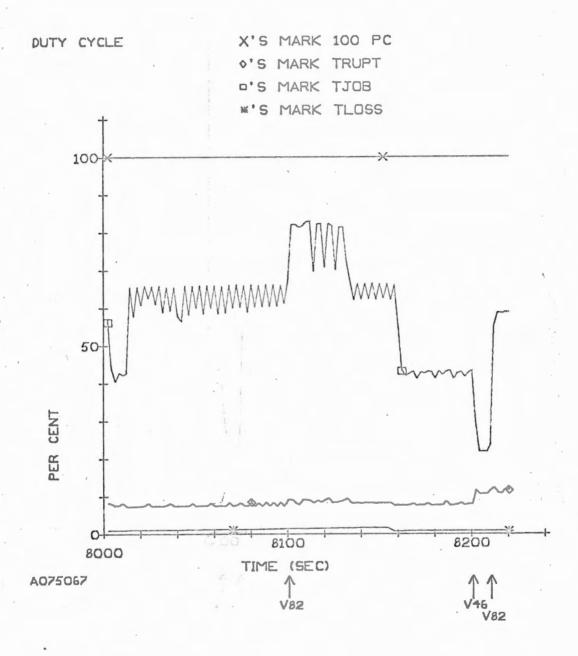
. 1

North State

 \$/360 JOBNAME IS A075067
 10/07/69
 4:04

 MARSROT 28004032
 B005T

6-5



it

COLOSSUS 2C COMANCHE 67 RENDEZVOUS TESTS

 All the G Mission level 6 tests (except RVARMIN study) were run with the H1 rope. The navigation and targeting results were all satisfactory and negligibly different from G rope results.

The trajectories were G Mission as were the state error vectors. These still represent valid tests for H1 Mission since the relative geometry is identical and the LM state errors will be basically the same. The CSM state errors for H1 should be slightly smaller so that the above tests are conservative.

- 2. One of the above tests was run with the H1 Mission pad load. This was the VHF only CSM active mission and the results differed negligibly from G rope test.
- 3. The H1 pre-CSI tracking schedule (VHF + optics all the way) was used in the tests with no serious degradation in CSI targeting accuracy.
- 4. The nominal CSM active mission will be run with H1 trajectories and state errors.

C-10

M. Herl us : :

minal Mult antrea music

COLOSSUS 2C COMANCHE 67 TEI CONTINGENCY BURN

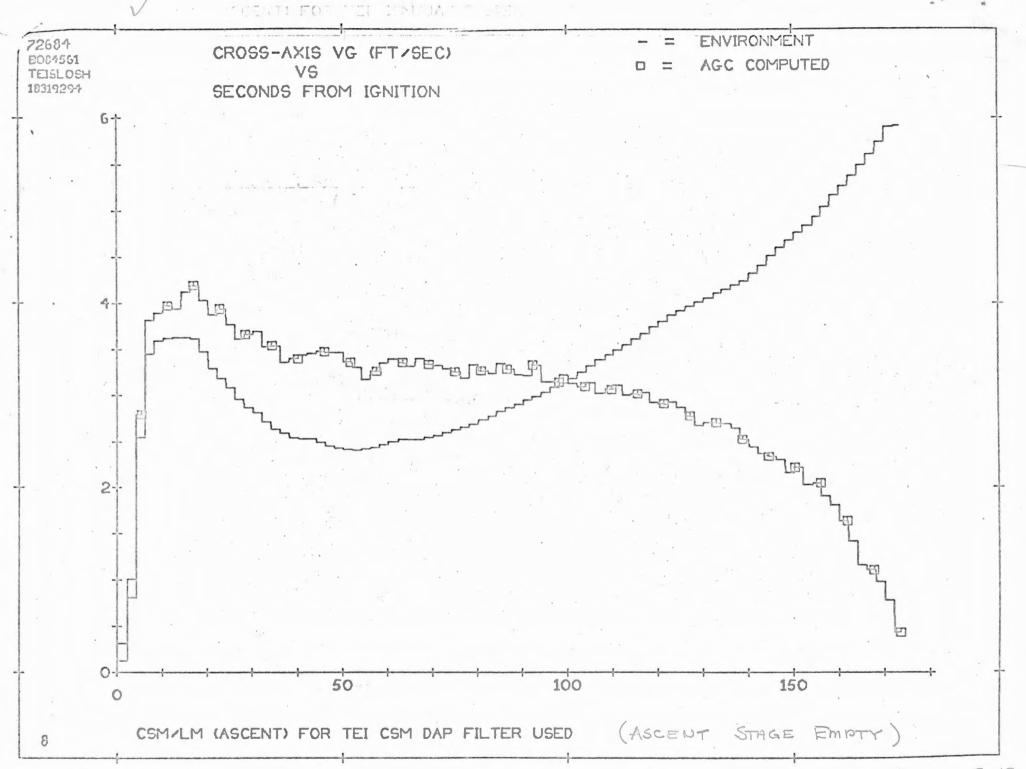
LM ASCENT STAGE (EMPTY OR FULL) DOCKED TO CSM

- I. Use of the nominal CSM/LM high-bandwidth filter will result in Slosh Instability in SPS sump tanks.
 - A. Light weight vehicle means high acceleration and high slosh frequency (up to 4.5 rad/sec for an empty Ascent stage).
 - B. Large moment arm from vehicle c.g. to slosh mass attach point increase the divergence rate of the slosh instability.
- II. The recommended procedure for this case is to use the <u>CSM DAP</u>. This is done by using routine 03 (the DAP data load) as follows:
 - A. Load N46 DAPDATR1 with (1XXXX).
 - B. Load N47 CSMMASS with total vehicle mass (this insures the correct central angle calculation in the P40 targeting).

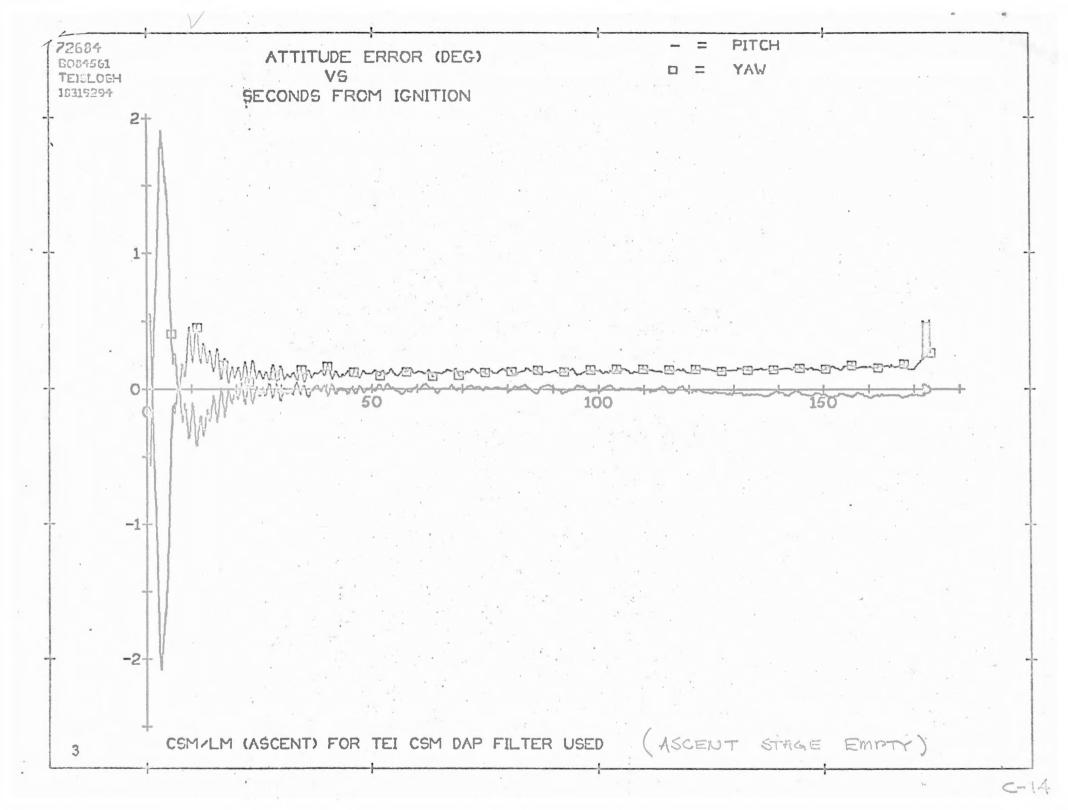
C-11

- C. Load N48 PTRIM and YTRIM.
- D. All other procedures remain unchanged.

- III. Performance using CSM DAP.
 - A. TVC performance will be roughly equivalent to undocked TEI burn.
 - 1. TVC DAP filter gain will be in error by a maximum of about -36% (full Ascent stage) but gain margin is more than adequate.
 - 2. The bending frequencies and slopes are satisfactory for CSM DAP compensation.
 - 3. The slosh modes are stabilized well beyond the expected frequency range for this contingency case.
 - B. RCS performance should be close to nominal.
 - 1. The MASSPROP mismatch produces errors of up to -60% (full Ascent stage) in the moments of inertia, but because the errors are on the low side the RCS DAP is stable.
 - 2. The extra fuel usage due to the inertia mismatch is 1 2 lbs. or less for the pre-burn attitude maneuver and ullage.



C-13



s the direct crassing ican report stand dischicOLOSSUS 2C = COMANCHE 67

PASSIVE THERMAL CONTROL

STOTRA 1

R64 - V79

General

In N79

Rl rate: max value that can be loaded ±8.9999 deg/sec. Pinball constraint.

R2 deadband: max value 30 deg because DAP becomes unpredictable at larger values.

min value .4 deg because DAP phase plane becomes distorted at smaller values. R3 option: $\pm 0 \implies PTC$

any nonzero =>Y axis

Independent of rate selected PROCEEDING on N79 will command a forced firing; roll for PTC option, pitch for Y axis option.

R64 - V79

For PTC

R64 eliminates the direct erasable loading to start PTC motion. It does <u>not</u> eliminate the need to damp rates and disable and enable jets in the proper sequence to establish the proper physical conditions for PTC.

> V37EXXE does a STOPRATE and resets deadband so will kill PTC if any jets are enabled

R64 - V79

Y-axis

The rotation is about Y stable member and CDUX should = 7.25 deg and CDUZ should = 0 deg in order that Y RCS CONTROL be aligned with $Y_{S,M}$.

Using R64 at other CDUX and CDUZ values will degrade performance and increase fuel consumption as a function of CDUX, CDUZ, and command rate values. For certain combinations instability probably will result.

c.f. Colossus Memo #217

R64 - V79

For changing deadbands

Load RATE = 0

All R64's in PTC option will command a roll forced firing.

All R64's in Y axis option will command a pitch forced firing. To inhibit these firings, disable the appropriate channel or jets.

R64 does not recenter the DAP deadband. To decrease deadband

go to FREE use R64 go to HOLD

MISSION PROCEDURAL TESTING

LOI-1

Docked DPS TEI Monitor LM Initiation, Undocking and SEP CSM Lunar Oribt Plane Change Post Insertion to TPF-CSM Passive Post Insertion to TPF-CSM Active CSI to TPF - CSM Active CDH to TPF - CSM Active TPI to TPF - CSM Active P22 LM Tracking (Landing Site) P37 RTE - Inbound - Longitude Control Earth Orbit Abort (P37) and Entry High Velocity Entry High Velocity Entry (-P65-) High Velocity Entry (-P65-P66-)

COLOSSUS 2C MISSION PROCEDURAL TESTING

LOI:

Test completed: no procedural problems.

Docked DPS Burn: Test not completed.

Undocking and Separation Maneuver:

r: Test completed; no procedural problems.

Plane Change:

No procedures available.

Rendezvous:

Testing incomplete - V64 (R05) during VHF marking sequence causes 31201 alarm.

P22 Landmark Tracking:

Testing completed. Anomaly V79 performed on V06 N92 display.

P37 Longitude Control:

Earth Orbit Abort (P37) and Entry:

- High Velocity Entries:

Test not completed.

Test completed; no procedural problems.

Tests completed; recommend that coarse align of optics be performed at N60 display in P61 (no extended verbs allowed at N61 display). Jume

7070

SYSTEM TEST LAB TESTING

Test of P20 Test of P52 Test of P22 Test of IMU Compensation Alarm Test

SYSTEM TEST LAB. VERIFICATION OBJECTIVE COLOSSUS 2C

- 1. Demonstrate continuing compatibility of Software and Real Hardware.
 - A. Software control of IMU and Optics.

.

- B. Hardware inputs to Software for polarity, approximate scaling, and proper operation.
- 2. Demonstrate operation of the Prelaunch Alignment Programs in nominal and stressed environment.
- 3. Verify that System Test Programs for spacecraft checkout work as intended in nominal and stressed environment.
- 4. Demonstrate compatibility of system with simulators.

SYSTEM TEST LABORATORY VERIFICATION TEST CATEGORIES

- 1. Prelaunch checkout systems tests (lab hardware).
- 2. Stress test of system test (digital simulator).
- 3. Prelaunch alignment functional test (lab hardware).
- 4. Prelaunch alignment performance and stress test (digital simulation).
- 5. Optics operational programs (lab hardware).
- 6. Alarms test (lab hardware).
- 7. IMU operational programs.
- 8. Hardware control extended verbs.
- 9. Gyro and accelerometer compensation.

SYSTEM TEST LAB. PROGRAM VERIFICATION

TEST EQUIPMENT USED - LAB TESTS

- 1. Block II system nearly identical to flight system. Mounted fixed in roll but rotatable in pitch.
- 2. Core rope simulator with COLOSSUS 2C (similar to that used in hybrid simulation).
- 3. Collimated targets carefully aligned with respect to fixture.
- K-start tape reader simulation allows convenient loading of
 E-memory and simulates ACE uplink used in spacecraft testing.

C-22

5. Simulated VHF ranging input circuits.

SPECIAL EMPHASIS ON:

	THE TAKE A	
	PIPA	
-	~ 7 77 77	

1

Compensation Scale Factor Changed so that as much as \pm 9 cm/sec² can be compensated.

New

Octal Loads Given in STG Memo No. 1366.

Tested

ICP 4 and Special Test (STG Memo No. 1365).

SYSTEM TEST LAB PROGRAM VERIFICATION

CONCLUSIONS:

- 1. Prelaunch alignment programs shown to work in nominal environment in lab and on simulator with "stress".
- 2. System test checkout programs shown to work in nominal environment in lab and with stress on digital simulator.
- 3. Polarities and scaling between program and real hardware verified.
- 4. Inflight compensation correctly compensates selected IMU errors.
- 5. Complete test documentation available in STG Memo No. 1401.

COLOSSUS 2C REVISION 67 MISSION "H" RTCC TESTING

POWERED FLIGHT

DOI (DPS) PDI (DPS) TEI Backup (DPS) ASC for CSM Inplane (APS) ASC for CSM Out-of-Plane (APS)

ALIGNMENT

P57 Star and Gravity (Deleted) P57 2 Stars

on (new) enjur mole non on H diets

RENDEZVOUS

Pre-CSI (CDH: 1/2T, 3/2T) Pre-CDH Pre-TPI

run on 6 date

Rin on 6 data with

6 Engine Model - No Problems - Yet to rees,

C-25

UPLINK

All Options (9) Eur DV PREF REFSMMAT LM NAU (2) CM NAV RLS TIME (2) BLOCK

COMANCHE 67 DOCUMENT REVIEW CHRONOLOGY

1. CSM 108 AOH Vol. 2 dated 8/13/69.

Received 9/18/69. Informal Transmittal of Comments 10/3/69. Formal Transmittal (POPC 500-504) 10/7/69.

2. CSM 108 Operations Checklist dated 9/8/69.
CSM 108 Launch Operations Checklist dated 9/8/69.
CSM 108 Alternate and Contingency Checklist dated 9/8/69.
CSM 108 Operations Checklist dated 9/8/69.

Checklists Received 9/13/69. Informal Transmittal of Comments Not Completed.

Formal Transmittal (Not Required).

Updated to Apollo 12 Baselines Checklist dated 9/26/69. Received 9/29/69. Informal Transmittal Not Completed.

 H-1 CSM Rendezvous Procedures Document dated 9/22/69. Received 10/6/69. Informal Transmittal 10/10/69. Formal Transmittal (Est) 10/15/69.

 H-1 Entry Summary Document dated 9/15/69. Received 10/6/69. Informal Transmittal 10/10/69. Formal Transmittal (Est) 10/15/69.

ANOMALIES EXISTING IN COLOSSUS 2C (COMANCHE 67)

	Anomaly	Description	Disposition
5	COM 21	Backwards Integration Can Occur in P27 Uplink.	Program Note (Fix for 2D)
	COM22	V79, V41, V55 and V42. Do Not Perform CCS New Job.	Program Note (Fix for 2D)
	COM 23	Optics in CMC Mode during TVC Use of DACs.	Program Note
	COM 24	Coding Error in Iterator.	(Fix for 2D)
when har	COM 26	V92 FLAGWD 6 is Changed While the Job is Not in Inhint.	(Fix for 2D)
	COM 27	V32E Response to FLV16N45 in P37 will Result in Indeterminate Program Transfer.	Program Note (Fix for 2D)
note very	COM 28	GSOP Section 4 Does Not Indicate Constant Change from 1.3 to 2.4 in R52.	Correct GSOP Section 4 for 2D (PCR 960)
pervite	COM 29	N70 instead of N71 Display In P23.	

CONCLUSION

BASED ON THE PRECEDING DATA, MIT/IL RECOMMENDS THE USE OF COLOSSUS 2C (COMANCHE 67) FOR MISSION "H".

SECTION 2

.

LM PROGRAM

. L-1

SUMMARY OF LUMINARY 1B DEVELOPMENT

Establishment of a LUMINARY 1B Assembly	2 June 1969
Release of LUMINARY 1B (Revision 116) for Rope Manufacture	12 August 1969
Completion of Mission "H" Level 6 Testing	15 October 1969
Total Number of PCR/PCNs Accomplished in the LUMINARY 1B (Revision 116) Release	40
Total Number of Anomalies Fixed in the LUMINARY 1B (Revision 116) Release	25

--2

LUMINARY 1B PCR/PCNs IMPLEMENTED

277	Affixed DUMPCNT.
279	Variable Insertion Computation.
284	VGTIGs on C/A Downlist.
773.2	Fix Constants for Planetary Inertial Subroutine.
776.2	Improved R2 Model Timing.
779	Leave Track Enable Set when R29 is Terminated.
780	Provide Pure RR Range, Range Rate and Time Lag during P20, P22, and P25.
781.2	PIPA Bias Compensation Scale.
.791.2	Do Not Allow a PROCEED Response to V21, V22 or V23.
798.2	Reset GLOKFAIL in R00.
801.2	Make BAILOUT Alarms Start with 3XXXX and POODOO Alarms with 2XXXX.
802.2	Save Alarm Data after "Error Rest ".
805	Don't Allow V66 on the Surface.
807.2	Add Present Time to P21.
812.2	Resetting and Setting of the External ΔV Flag.
-814 (Rev.)	Reduce Keystrokes Required to Check and Approve LR Data.

GNUS Modify R03 to Permit Astronaut Setting of 1^o Deadband. 816 817 Eliminate Undesirable LR Position Alarms from R12. Permit Rejection of Individual Measurement Incorporations in P20. 818 820 Eliminate Lighting of ALT Light when Low Scale Discrete is Absent. 823 Delete P31 from LUMINARY 1B. 825.2 Display Option 3 in P52/P54. √ \$ Reserve P76 Display. 826.2 827 Add ZDOTD to Ascent-Descent Downlist. 830 Supplementary ASTEER Modification. 831.2 Lambert Overflow Protection. 832.2 Define Actual Restrictions on Running R05. 838 Prevent RCS Jet on Lunar Surface. 839 R12 and LR Repositioning Routines Improvements. -840 Reduce Oscillation in P64/P65. PGNCS Derived Vehicle Attitude Rate on FDAI Error Needle. -841 842 Modification of Criteria Used to Determine DAP Phase Plan Parabola Intercept. Deletion of P38/P78 and P39/P79. 844 845 Do Not Turn on R29 during P70/P71. 847 Eliminate Possible Lockout of Pitchover from P12, P70 and P71.

Reduce to Health

George

1-4

848	Prevent RR ECDU's from Stealing LGC Memory Cycles.
853	Restrict V35 to P00.
854	Provide a Flexible Method for Crew to Modify RLS.
855	Begin Reading LR Velocity as soon as Velocity Data Good Appears.
856	Change 1502/1206 from POODOO's to BAILOUTS.
	Provide CH13STAL Coding

1-5

ANOMALIES FIXED IN LUMINARY 1B FOR REV 116

55 Errors in Fixed Constants

58 RDRUSECK Bug R76.

61 Restart Protection P20 and P22.

62 P70 and P71 Select 1^o Deadband.

63 P40 Recycle.

—64 Restart in P63.

66 R04 Erasable Conflict with R65.

67 Make ATTSTALL 1210 into BAILOUT Instead of POODOO.

68 P57 IMU Compensation Conflict.

69 Coding Error, Downward Jet Firing.

71 P22 Lunar Surface Navigation.

72 511 Alarm after V32E.

73 Correct Location of V06N61.

74 Erasable Conflict.

76 Wrong Erasable in Pinball.

78 Non-zero Attitude Errors near Orbit Insertion.

79 Crossplane Vertical Oscillations during P64/P65.

80 V63E with LR Power Off Causes Improper RADMODES BIT 6.

1-6

81	Erasables Shared between Radar Tasks and Jobs.
82	Max DB only when P68 Running.
87	Coding Error in P22.
 88	Landing Radar Repositioning Routine is Not Restart Protected.
89	Backwards Integration can Occur in P27.
90	V97N63 Display Overwritten by V06N63 Display.
91	CDU Fail Program Alarm in P20 When Not an Alarm Condition.

--7

PERFORMANCE TESTING

RENDEZVOUS

LM Active-Nominal

P00, P52, P20, P32, P41, P30, P41, P33, P41, P34, P41, P35, P41, P35, P41, P47

Abort Insertion Profile to Rendezvous

P00, P52, P20, P32, P41, P32, P41, P33, P41, P34, P41, P35, P41, P35, P41.

Lunar Surface Ascent

P68, P00, P12, P57 (2 Stars), P06, P57 (Gravity/Star), P57 (Gravity/Refsmmat), P22, P12, P20, P32 (Initialized with 5° Pitch, 15° Yaw).

Aborts from Descent

Early - P00, P63, P70 (at 30 kft), P20 (11 mks), P32 (1st solution).

Mid - P00, P63, P70 (at 10 kft), P71 (at FV97), P20 (11 mks), P32 (1st solution).

Late - P00, P63/P64, P71 (at 500 ft), P20 (11 mks), P32 (1st solution).

Landing

Enter P66 at 700 ft altitude; null all velocity components Redesignations and Noun 69 Deltas Nominal Error-free Run-automatic LR Position Check

All nuns with H data except where noted H data

LEVEL 6 TEST DESCRIPTION

LANDINGS

A. Noun 69 alone - loaded at PDI+3 Min. +10kft Down Range +5kft DUNS Cross Range +5kft +5kft · P66 at 700 ft _ P65 No state errors initially on Surface 500 see in PONCS B. ACA Redesignations + +4kft Down Range +5kft 2 RUNS Cross Range -5kft -3.5kft P65 No state errors initially C. Noun 69/ACA Redesignations 1. Noun 69 (+35kft DR) PDI + 3 Min (+10kft CR) RUN ACA (-3kft DR) (-5kft CR) hinher 1 & state errors - lower than estimated P65

to to 2. Noun 69 (+25kft DR) (+5kft CR) PDI - 3 Min. (+10kft DR) PDI + 3 Min. (+5kft CR) ACA (-3kft DR) (-6kft CR) No state errors 3. Noun 69 (-35kft DR) PDI + 3 Min. (-5kft CR) A CA (-3.5kft DR) (-8.5kft CR) 1201 with high ACA activity, (2/sec) 15 state errors - higher than estimated D. TLOSS Effects 10% TLOSS until H = 12kft 5% TLOSS to TD ACA (+4kft DR) (-3.5kft CR) E. Nominal Landing \downarrow No state errors 24 P65 2 VAC * REAS) and not problem PLOT No Redesignations F. Landing Radar Fail 1/15/TLOSS 70 T LOSS 2 UN Alarm 523 at HIGATE. V58E, PROCEED · PLOT

ACT

ACT

ABORTS

HA-101

P-10)

HA - 61

HA 37

- A. DPS Abort at 30kft altitude Lock-on w/RR and CSI solution
 - B. DPS Abort at 10kft altitude
 APS Abort at DPS fuel depletion
 RR lock-on and CSI solution
 - C. APS Abort at 500 ft altitude RR lock-on and CSI solution

SURFACE OPERATIONS

- A. Realignments
- B. Alignments after IMU power down/up
- C. RR tracking.
- D. Ascent to Insertion; +20° Yaw at TIG+4 Min RR lock-on and CSI solution Initialized with -5° P, 15° Y. RT

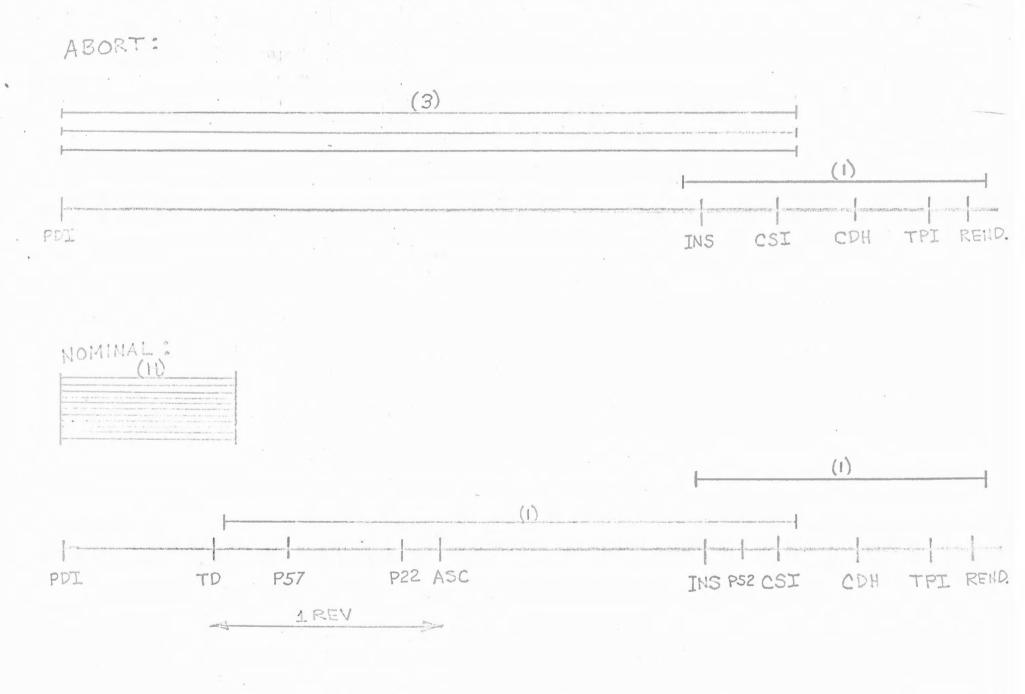
RENDEZVOUS

- A. Nominal LM-active from "G" Trajectory; Insertion to TPF
 - B. Rendezvous from "G" Abort Trajectory; Insertion to TPF

results similar to 14

late tarys

LUMINARY SIMULATION TIMELINE COVERAGE



L-12

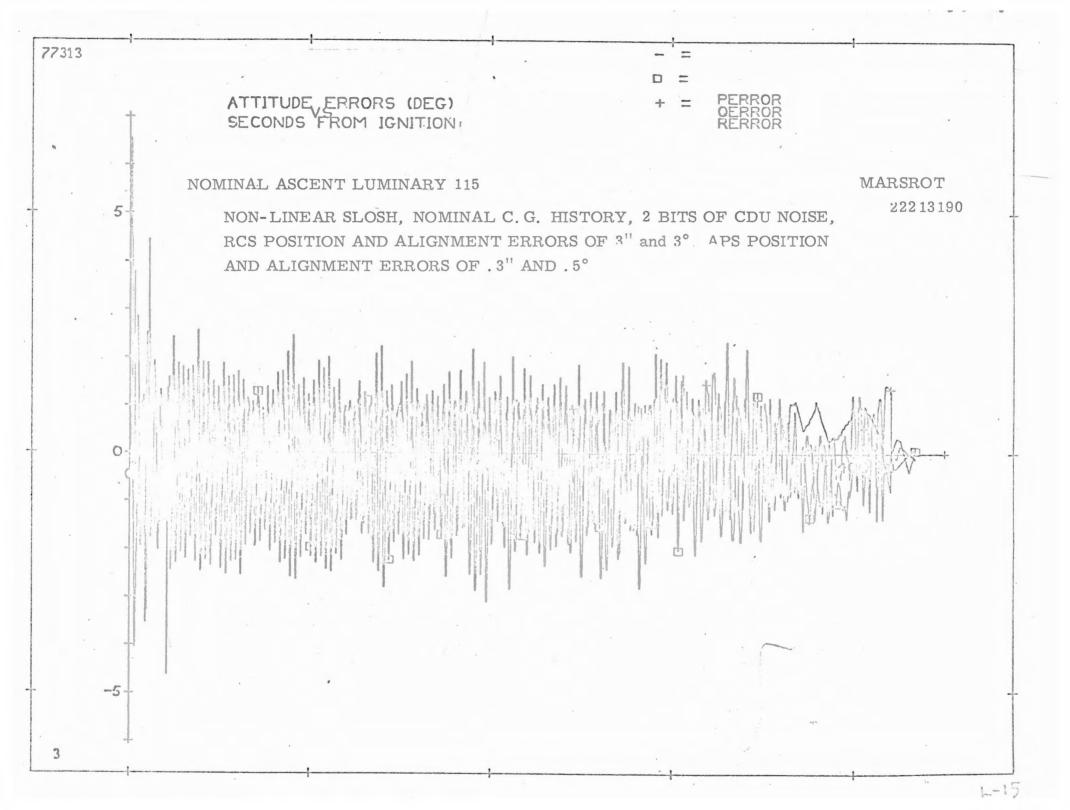
George Kalen

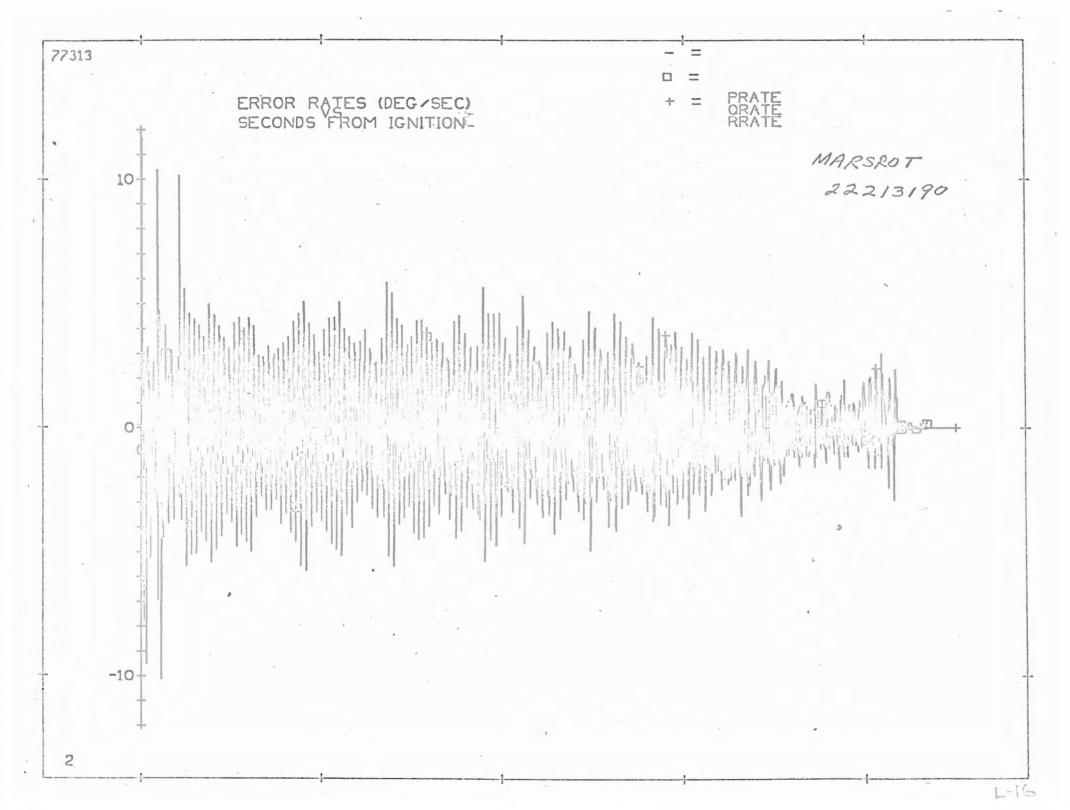
I. DAP RELATED DIFFERENCES BETWEEN LUMINARY 1A AND LUMINARY 1B

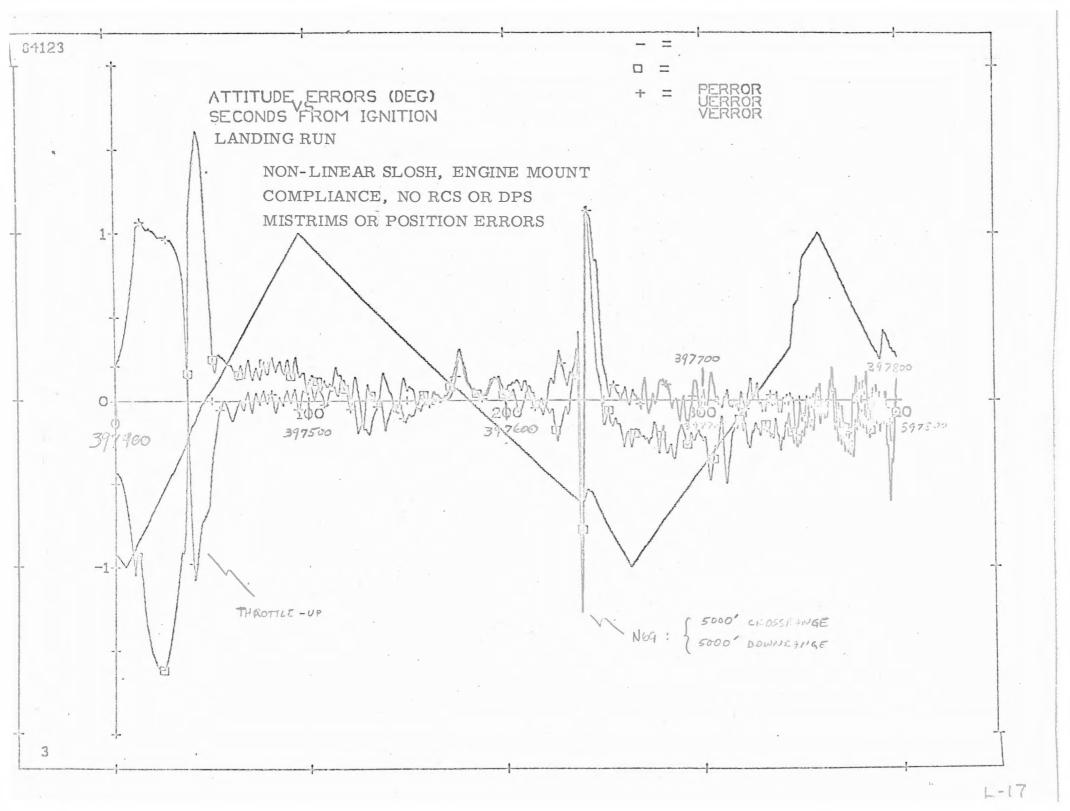
- A. ANOMALY LMY-69 (" A SPURIOUS COMMANDED FIRING OF A DOWNWARD FORCING RCS JET IN POWERED ASCENT") CORRECTED
- B. CRITERIA USED TO DETERMINE DAP PHASE PLANE PARABOLA INTERCEPTS MODIFIED (PCR 842)
- -C. 3° DEADBAND SET AT INITIATION OF P-64 (PCR 840).
 - D. DAP DERIVED RATE DISPLAY PROVIDED WITH FDAI ERROR NEEDLES (PCR 841)
 - E. R 03 MODIFIED TO PERMIT SELECTION OF 1° DEADBAND (PCR 816)
 - F. CHANNEL 13 STALL ROUTINE CALLED BEFORE WRITING INTO CHANNEL 13 ALSO ONE UNNECESSARY RESETTING OF CHANNEL 13 BIT 15 IN T6RUPT ELIMINATED
 - G. ATTITUDE ERROR AND DESIRED RATES ZEROED ON PROCEED IN P-65, P-66,
 P-67. ALSO PULSES BIT SET IN P-68 AND RESET AT TIG FOR ALL BURN PROGRAMS (PCR 838)

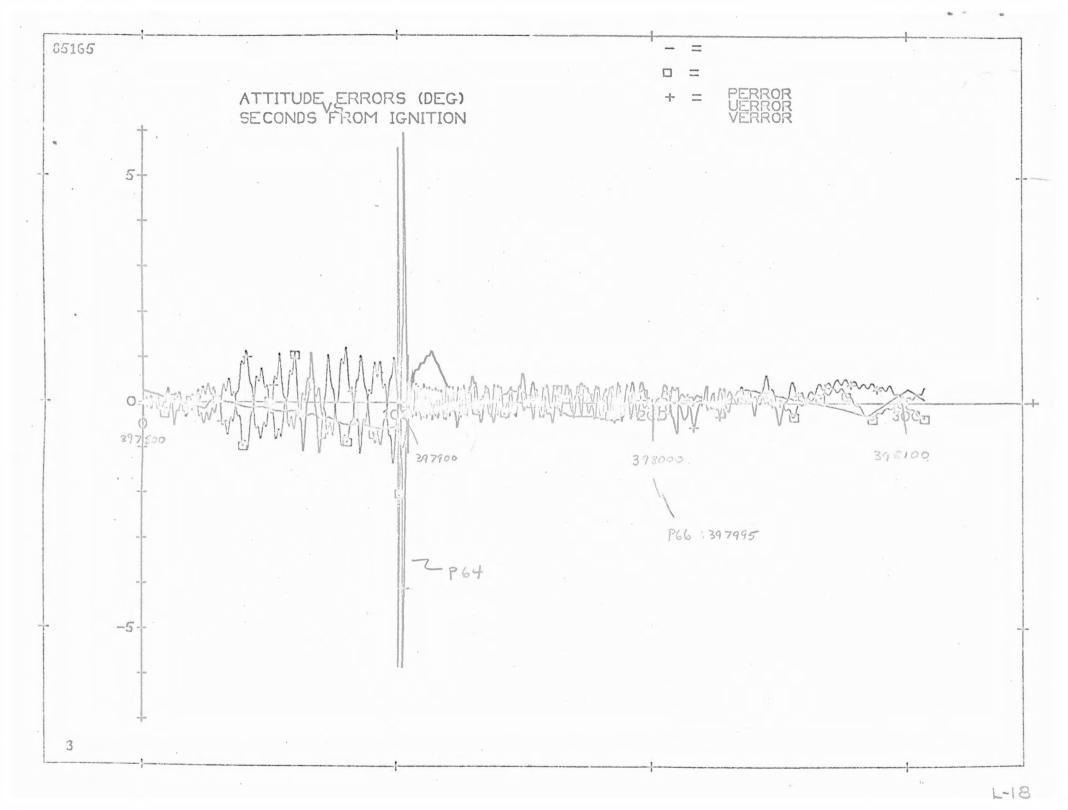
II. · TESTING

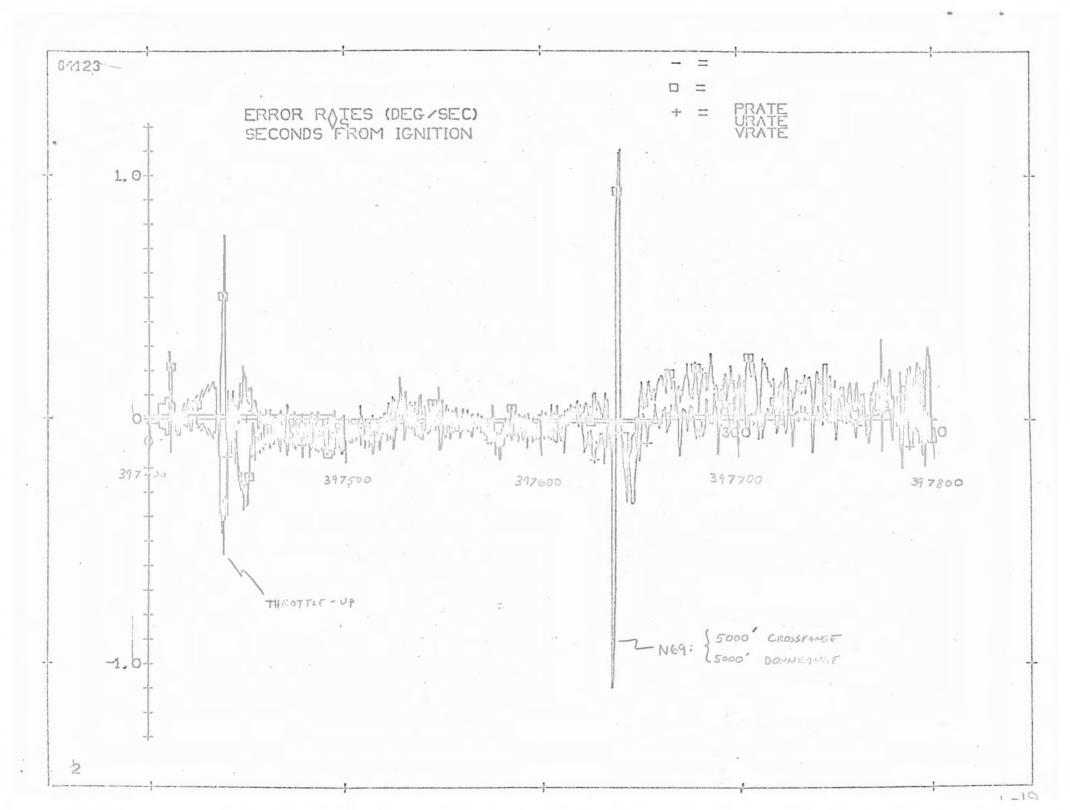
- A. VERIFICATION AND PERFORMANCE TESTS RUN FOR LMY-69, PCR 842, PCR 841, and PCR 816 (PERFORMANCE TESTING OF OTHER DAP RELATED CHANGES INCLUDED IN SPECIAL STUDIES)
- B. DAP PERFORMANCE DURING ASCENT AND LANDING TESTS OF FINAL LUMINARY 1B ASSEMBLY EXAMINED

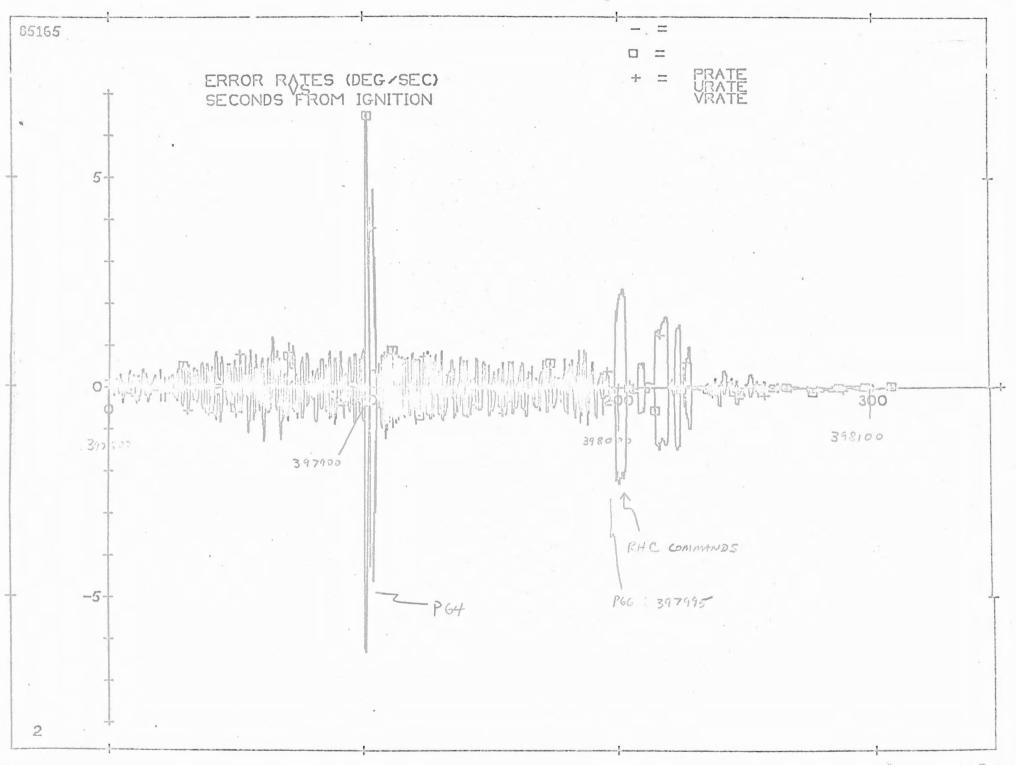












1-20

III. SPECIAL STUDIES

- A. DETERMINE FUEL PENALTY FOR USING . 3° DEADBAND DURING AND AFTER P-64
- B. DETERMINE IF THERMAL CONSTRAINTS ARE EXCEEDED DURING LANDING DUE TO USE OF . 3° DEADBAND DURING AND AFTER P-64
- C. DETERMINE THE EFFECTS OF AN ACCIDENTAL ZEROING OF ATTITUDE ERROR AND DESIRED RATED IN P-66 OR P-65
- ---- D. TEST GIMBAL FAIL LOGIC
 - E. TEST DAP RESPONSE TO LARGE MANUAL RATE COMMANDS

IV. SPECIAL STUDY RESULTS

A. RCS FUEL CONSUMPTION

· · · · · · · ·

- 1. NOMINAL AUTOMATIC LANDING
 - .3° DEADBAND SET IN P-64 22.1 LB
 - 1° DEADBAND RETAINED 15.8 LB
- 2. LANDING WITH P-66, P67
 - 3° DEADBAND SET IN P-64 16 LB
 - 1° DEADBAND RETAINED 30.4 LB
- B. TOTAL JET ON TIME DID NOT EXCEED 16 SEC. IN ALL LEVEL 6 LANDING RUNS OBSERVED
- C. THE ACCIDENTAL ATTITUDE ERROR AND DESIRED RATE ZEROING HAD NO HARMFUL EFFECTS IN P 65 OR P 66
- D. DAP LOGIC FUNCTIONS PROPERLY WITH GIMBALS DISABLED
- E. DAP RESPONDS TO LARGE MANUAL RATE COMMANDS WITHOUT OVERSHOOTING

MISSION PROCEDURAL TESTING

Docked DPS, SPS Backup. Pre-DOI to Touchdown. Auto Landing. Manual Attitude Control Landing. Full Manual Landing. Redesignate Landing. N69 Revision of Landing Site. DPS Abort from Descent. DPS-APS Abort from Descent. Pre-Liftoff to Rendezvous. Pre-CSI to Rendezvous. Pre-CDH to Rendezvous. Pre-TPI to Rendezvous. Lunar Surface Operations.

LUMINARY 1B MISSION PROCEDURAL TESTING

HLMV 2.0 Docked DPS, SPS Backup

Low priority run. Has not yet been performed.

HLMV 3.0 Pre-DOI to Touchdown

All DOI burns were nominal; see the following simulations for powered descent comments.

HLMV 3.1 Auto (P65) Landing

31201 Alarm: With one less VAC area than normal in the LGC, a 31201 alarm can be generated at the transition of P63 and P64 by entering R31 or V57.

Cross Pointers: Anomaly L-1B-04 was observed.

HLMV 3.1A Rate-of-Descent (P66) Landing

ROD Switch: The ROD switch was cycled as quickly as the pilot was able. All ROD pulses were accepted by RODCOUNT, and H-DOT changed accordingly.

HLMV 3.1B Manual (P67) Landing

Nominal run.

HLMV 3.1C Redesignation Landing

Nominal run.

HLMV 3.1D N69 Revision of Landing Site

Nominal run.

HLMV 3.2 and 3.2A Aborts from Powered Descent

Nominal run.

HLMV 4.0 Lift-off thru Rendezvous

31201 Alarm: With one less VAC area than normal in the LGC, a 31201 Alarm can be generated by entering R05 while a targeting program and P20 are running.

HLMV 4.01 Post Insertion thru Rendezvous (Linked Run)

Not run.

HLMV 10.0 Lunar Surface Operations

Nominal runs.

SYSTEM TEST LAB TESTING

Polarity and Scaling Test for Accelerometers. Alarm Code Test. Anti-Max Limit and Remode. LR + RR Data R04. P20 Options. Operations of Lunar Surface Prog. P22. R29 Test. R77 Test. LGC/CMC Clock Synch (R33) Including V55. AGS Initialization Prog. Nominal Turn On. Turn On with Failures Test. Gimbal Lock Protection Test. Cage Test. IMU Error Monitor Test. P51-IMU Orientation Determination. P51 Options Case.

SYSTEM TEST LAB TESTING

P52 - IMU Realign Prog.
P52 - Options Case.
AOT Bias Calibration Test.
P57 - Lunar Surface Align.
Verb 40 Zero IMU-CDU.
Verb 41 Coarse Align IMU.
Verb 42 IMU to Inertial Mode.
Verb 43 Load IMU Error Needles.
Free Fall Bias Comp. Test.
Thrusting and Comp. Test.
Gyro Drift and Acceler. Comp. Test.

SYSTEM TEST LAB VERIFICATION LUMINARY 1B

OBJECTIVES:

- 1. Demonstrate continuing compatibility of software and real hardware
 - A. Software control of IMU and Radar.
 - B. Hardware inputs to software for polarity, approximate scaling, and proper operation.
- 2. Verify that system test programs for spacecraft checkout work as intended in nominal and stressed environment.
- 3. Demonstrate compatibility of system with simulators.

SYSTEM TEST LABORATORY LUMINARY PROGRAM VERIFICATION

DESCRIPTION OF TEST CATEGORIES:

- 1. IMU functions and I/O
- 2. IMU alignment using AOT
- 3. Radar functions and I/O
- 4. System operation extended verbs.
- 5. System test programs.
- 6. IMU in-flight compensation polarity.
- 7. Alarm and abort branches.

SYSTEM TEST LAB VERIFICATION OF LUMINARY 1B

TEST EQUIPMENT USED:

- 1. Lab system nearly identical to flight system mounted on a rotary table or on radar fixture.
- 2. Rendezvous radar simulator.
- 3. Landing radar interface simulator.
- 4. Core rope simulator LUMINARY program (similar to that used in hybrid simulation).
- 5. K-start tape reader simulation. Allows convenient loading of E-memory and simulates ACE uplink used in spacecraft testing.

SPECIAL EMPHASIS ON:

- PIPA Compensation Scale Factor Changed so that as much as ⁺/₂ 9 cm/sec² Can Be Compensated.
 <u>New</u> Octal Loads Given in STG Memo No. 1366.
 <u>Tested</u> ICP 4 and Special Test (STG Memo No. 1365).
- 2. CH13STAL Routine
 - Tested Special Glitch Detector and Program to Write into Channel 13 often (STG Memo No. 1388).

-21

 RR CDU Zero when Mode Switch Not in LGC.
 <u>Tested</u> Proper Setting of Bits Observed and CDU Zero Obtainer (STG Memo No. 1388).

SYSTEM TEST LAB VERIFICATION OF LUMINARY 1B

CONCLUSIONS:

- 1. The compatibility between the LUMINARY program and the G&N hardware was again demonstrated (except for reported anomalies).
- 2. The compatibility of the flight type radar with the LUMINARY radar programs was demonstrated.
- 3. The prelaunch checkout programs continue to function as intended.
- 4. Complete documentation of results is available in STG Memo No. 1405.

LUMINARY 1B REVISION 116 MISSION "H" RTCC TESTING

POWERED FLIGHT

Abort (SPS 20 Hours GET) LOI 1 (SPS) LOI 2 (SPS) TEI (SPS) PC (RCS, Deleted) TEMCC (RCS)

ALIGNMENT DETERMINATION P51 (Two Cases)

BOOST

Nominal Liftoff Delayed Liftoff

ENTRY

Lo-speed Deorbit Hi-speed Lunar

UPLINK

All Options

DOCUMENTATION REVIEW FOR LUMINARY 116

The following documents have been reviewed by MIT/IL to ensure inclusion of software changes which updated LUMINARY 99 to LUMINARY 116:

LM6 AOH Vol. 2 dated 8/18/69.

LM6 Flight Crew G&N Dictionary dated 8/26/69.

Activation Checklist dated 8/27/69.

Contingency Checklist dated 9/2/69.

LM Rendezvous Procedures dated 9/26/69.

The following H-1 Mission Procedures Documents will be reviewed upon their receipt:

LM Descent/Ascent Procedures.

Lunar Surface Procedures (G&N).

In addition, the inclusion of information related to outstanding anomalies and current program notes (published by FSB on 9/18/69) has been assured.

For Detailed Status of Documentation Reviewed, See DG Memo #1444 dated 10/9/69.

LUMINARY 116 DOCUMENTATION REVIEW CHRONOLOGY

1. LM6 AOH Vol. 2 dated 8/18/69.

Received 9/9/69.

Informal Transmittal of Comments 9/22/69 and 10/3/69. Formal Transmittal (POPC LUM 300) 10/7/69.

2. LM6 Flight Crew G&N Dictionary dated 8/26/69.

Activation Checklist dated 8/27/69. Contingency Checklist dated 9/2/69. Checklists received 9/13/69. Informal transmittal 9/29/69. Formal transmittal (not required). Update dated 9/19/69. Received 10/1/69. Transmittal 10/3/69.

 LM Rendezvous Procedures dated 9/26/69. Received 10/9/69. Informal Transmittal 10/10/69. Formal Transmittal 10/15/69.

ANOMALIES EXISTING IN LUMINARY 1B (REVISION 116)

Anomaly	Description	Disposition
12	V06 Flash during V97NXX	Program Note
.31	Use of V30 and V31	Program Note
75	Radar Self-test Routine	Work Around in 1B Fix in Subsequent
83	Inconsistency between N63 and N43 (in P68)	Insufficient Data
81	H_a and H_p Discrepancy in P30 versus DOI	Insufficient Data
85	Restart and Alarms at TIG (PDI) - 4:30	Insufficient Data
92	V41 and V42 Do Not Perform CCS New Job before Final Display	Fix for 1C
L-1B-01	Selection of P22 before CSM is within RR Coverage	Work Around in 1B Fix for 1C
L-1B-02	R20 Will Not Achieve RR Lock-on	Work Around in 1B Fix for 1C
L-1B-03	Quantity COEFFR Discrepancy when 1JACCQ and 1JACCR are Equal	Fix for Subsequent Programs
L-1B-04	Switching RR Mode Control into LGC Disables X-pointer	Fix for 1C
L-1B-05	R60 Mode 11 Attitude Errors Placed in FDAI Needles before Desired Attitude.	Fix for 1C

1-26

Anomaly

Disposition

L-1B-06	LR Had Been Failed in Position One Causing a 523
	Alarm in P64.

L-1B-07 Problems Occurred in LM Descent Prior to PD1.

L-1B-08 520 Alarm Occurred at Time of Abort (to P70).

CONCLUSION

BASED ON THE PRECEDING DATA, MIT/IL RECOMMENDS THE USE OF LUMINARY 1B (REVISION 116) FOR MISSION "H".