

CANNON COMPANY, INFANTRY REGIMENT

WAR DEPARTMENT • 28 MARCH 1944

WAR DEPARTMENT FIELD MANUAL FM 7-37

This manual supersedes War Department Training Circular No. 121, 9 November 1943.

CANNON COMPANY, INFANTRY REGIMENT



WAR DEPARTMENT

28 MARCH 1944

United States Government Printing Office Washington: 1944

WAR DEPARTMENT, Washington 25, D. C., 28 March 1944.

FM 7-37, Infantry Field Manual, Cannon Company, Infantry Regiment, is published for the information and guidance of all concerned.

[A.G. 300.7 (9 Mar 44).]

BY ORDER OF THE SECRETARY OF WAR:

G. C. MARSHALL, Chief of Staff.

OFFICIAL:

J. A. ULIO, Major General, The Adjutant General.

DISTRIBUTION:

Bn and H 7(5); IC 7(10).

(For explanation of symbols see FM 21-6.)

TABLE OF CONTENTS

CHAPTER 1.		raphs	Page
Section I.	Composition, armament, equip-		
<i>Decement</i> 1.	ment. and transport	1-5	1
II.	Tactical employment	6-11	14
III.	Protective measures	12-17	20
CHAPTER 2.	Supply, medical service, and evacuation.		
Section I.	Supply	18-21	30
II.	Medical service and evacuation	22-26	38
CHAPTER 3.	Marches and bivouacs.		
Section I.	Marches	27-30	41
II.	Bivouacs	31	44
CHAPTER 4.	Offensive combat.		
Section I.	Approach march and assembly		
	area	82-33	45
11.	Employment in the attack	34-37	46
III.	Special operations		50
CHAPTER 5.	Defensive combat.		
Section I.	General	46	63
II.	Employment in defense	47-49	64
III.	Retrograde movements	50-54	68
IV.	Special operations	55-60	72
APPENDIX I.	Stream crossing expedients for	•	
	howitzers and vehicles.		76
H.	Directives for tactical training of	of	
	cannon company, infantry regi-		
	ment.		88
INDEX			127

This manual supersedes War Department Training Circular No. 121, 9 November 1943.

Chapter 1 GENERAL

Section I. COMPOSITION, ARMA-MENT, EQUIPMENT, AND TRANSPORT

1. COMPOSITION. The cannon company of the infantry regiment consists of a company headquarters and three cannon platoons. (See figure 1.) The company headquarters is composed of a command group and an administration group.

a. The command group. The command group includes the company commander (regimental howitzer officer), reconnaissance officer (second-in-

NOTE: For definition of military terms not defined in this manual, see TM 20-205.

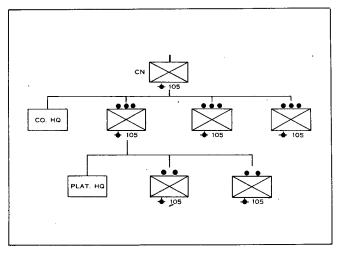


Figure 1. Composition of the cannon company.

command), 1st sergeant, reconnaissance sergeant, communication sergeant, transportation sergeant, radiotelephone operators, automobile mechanic, bugler, messengers, truck driver (who drives the company headquarters $1\frac{1}{2}$ -ton cargo truck), and basic privates. The company commander employs the command group primarily to assist him in making the necessary preparations for employing the company in combat and in controlling it during combat. Duties of individuals are as follows:

(1) (a) The company commander is responsible for the training, discipline, control, administration, and supply of his company. He is also responsible for its tactical employment in conformity with orders received from the regimental commander.

(b) Through timely reconnaissance, he assists the regimental commander in the development of the plan for employing the weapons of the company, and is usually required to submit recommendations to the regimental commander for their employment. Thereafter, he issues the necessary orders to his platoon leaders for the employment of their platoons.

(c) During combat the company commander also----

- 1. Maintains liaison with the regimental commander; keeps him informed of the situation insofar as it pertains to the employment of the cannon company; and keeps himself prepared to submit recommendations for changes required in its employment or disposition.
- 2. Exercises initiative of a high order in bringing about the proper employment of the cannon company, and encourages the platoon leaders to do likewise, by advising the supported unit commanders appropriately, and by seeking and proposing missions when none are assigned or requested.
- 3. Establishes an observation post near that of the regimental commander in order that he may effectively employ the platoon(s) held under his control, and makes timely recommendations to the regimental commander for changes in the employment of the company.

- 4. Maintains contact with his platoons.
- 5. Makes, or causes to be made, the reconnaissance required for new position areas, sectors of fire, and routes of displacement for weapons and vehicles. (See par. 11.)
- 6. Orders and supervises the displacement of weapons in accordance with the regimental plan of action.
- 7. Insures the maintenance of an adequate supply of ammunition.

(2) The reconnaissance officer, who is second-incommand of the company, keeps abreast of the tactical situation as it affects the company. His primary duty is reconnaissance for initial and subsequent firing position areas, targets, and routes for displacement and ammunition supply. He is assisted by the reconnaissance sergeant, messengers, and such other personnel as the company commander may designate.

(3) The first sergeant is the principal enlisted assistant of the company commander. Under the supervision of the latter, he establishes and operates the company command post. His duties will vary widely during combat, from administrative and supply matters to actual command of a platoon, if casualties necessitate such replacement. When the communication sergeant is performing duties away from the company command post, the first sergeant may be required to operate or supervise the operation of the company message center.

(4) The reconnaissance sergeant performs such

reconnaissance as may be assigned to him by the company commander or reconnaissance officer. He may assist in the establishment of the observation post, and may also act as a guide.

(5) The communication sergeant is responsible for the establishment and operation of the unit message center at the company command post, and the operation and maintenance of communication equipment throughout the company. In performing this mission, he is assisted by the bugler, messengers, and such other personnel as the company commander may direct. He is charged with the training of the personnel engaged in the installation, operation, and maintenance of the communication equipment issued to the company.

(6) The transportation sergeant is in charge of the company transport. He supervises the operation and maintenance of the motor vehicles of the company. During combat he assists the supply sergeant and controls the movement of vehicles engaged in ammunition supply between the regimental ammunition supply point and platoon areas. (See par. 21.) He supervises the camouflage and concealment of vehicles and takes steps to insure their maximum protection against enemy air and mechanized attack.

(7) The radiotelephone operators are responsible for the operation and maintenance of their sets.

(8) The automobile mechanic performs company maintenance of company transportation under the supervision of the transportation sergeant. He drives the ³/₄-ton weapon carrier. (9) The bugler is trained to act as a signalman, foot or motor messenger, and observer. He drives one of the company headquarters $\frac{1}{4}$ -ton trucks.

(10) The messengers may be employed as foot or motor messengers, observers, guides, and assistants to other personnel at the company command post. Each drives one of the company headquarters 1/4-ton trucks.

(11) Basic privates are trained as replacements and as messengers. Until assigned as replacements, they are employed as directed by the company commander.

(12) The bugler, messengers, automobile mechanic, and driver of the company headquarters 1½ton truck are responsible for the habitual camouflage, concealment, and driver maintenance of their individual vehicles.

b. The administration group. The administration group consists of the supply sergeant, mess sergeant, company clerk, armorer-artificer, two cooks and two cooks' helpers. Personnel of the administration group are employed by the company commander to assist him in the execution of the supply and administrative functions of the company. Their duties are as follows:

(1) The supply sergeant is responsible for receiving, checking, and distributing supplies, except rations and water, and for supervising the activities of the armorer-artificer. He keeps the company commander informed of the needs of the company. During combat he will usually be in the forward area

assisting the company commander in matters relating to supply, or at the company ammunition supply point supervising the supply of ammunition. The armorer-artificer will usually be located in the train bivouac, where he assists in the checking and distribution of supplies, executes minor repairs on weapons, and performs simple carpentry tasks.

(2) The mess sergeant is responsible for receiving and checking the rations and water issued to the company, the division of rations into meals, the supervision of the cooks and cooks' helpers in the preparation of meals, and the preparation and distribution of meals to the company. Except while distributing meals in the forward area, he and his assistants are usually in the regimental train bivouac, working under the direct supervision of the service company commander.

(3) The company clerk keeps the company records. As a member of the regimental personnel section, he functions under the military personnel officer. In combat, the personnel section may be separated from the regiment, and operate and move with the rear echelon of the division or corps; otherwise, it operates in the regimental train bivouac.

2. COMPOSITION OF CANNON PLATOON.

Each platoon is composed of a command group (headquarters) and two sections. The command group consists of a platoon leader, platoon sergeant, agent corporal, instrument operator, radiotelephone operator, artillery mechanic, ammunition handler, messenger, and ammunition truck driver.

a. Each section consists of a sergeant chief of section, corporal gunner, seven cannoneers, and driver of the prime mover.

b. The platoon leader is responsible for the training, discipline, control, and tactical employment of his platoon. He receives his orders from the company commander, except when the platoon is attached to another unit. Assisted by his command group, he controls the action of the platoon through timely orders and instructions. For communication he employs foot messengers, vehicle drivers, telephone equipment, radiotelephones, and visual signals. He executes fire missions specifically assigned to the platoon or required by mission-type orders, and coordinates the action of the platoon with that of the supported unit.

c. The platoon sergeant is second-in-command of the platoon. He takes charge when the platoon leader is absent, and commands the rear elements of the platoon during displacements. He supervises ammunition supply and communication within the platoon. When the platoon fires as a unit, he supervises the action at the firing position and controls the firing through transmission of orders from the observer.

d. The agent corporal is the liaison agent for the platoon. He maintains liaison between the platoon and the unit which it supports or to which it is attached, or between the platoon and the company commander. He also assists the platoon leader in .reconnaissance, and is trained to assume the duties of the instrument operator.

e. The instrument operator has charge of and

operates the fire control instruments of the platoon. He assists the platoon leader in reconnaissance, preparing firing data, the search for targets, surveillance of the progress and safety of friendly troops, and fire control. He establishes platoon observation posts as directed, and assists in liaison duties.

f. The radiotelephone operator operates the platoon radiotelephone set and is responsible for the maintenance and operation of signal equipment within the platoon. He accompanies the platoon leader and maintains communication with the company commander and the company command post.

g. The artillery mechanic performs and supervises such maintenance and service operations for the howitzers as may be performed by the using arm. He is furnished with tools and spare parts, which are usually transported on the ammunition truck.

h. The ammunition handler ordinarily remains with the platoon ammunition truck. He, assisted by the driver, loads and unloads ammunition. He assists the platoon sergeant in maintaining the supply of ammunition to the sections.

i. The messenger drives the ¼-ton truck assigned to platoon headquarters and is charged principally with the transmission of oral or written messages. He is responsible for driver maintenance of his vehicle and for its concealment and camouflage when halted. In addition, he will often act as a guide for the sections, operate telephones and other signal equipment, and act as an observer or liaison agent.

He may also perform security missions when so directed.

j. The truck driver drives the platoon ammunition truck and trailer and is responsible for driver maintenance, concealment, and camouflage of his vehicle. He assists the platoon sergeant and the ammunition handler in supplying ammunition to the sections.

3. ARMAMENT. a. General. The armament of the cannon company includes crew-served and individual weapons.

(1) The crew-served weapons are the 105-mm howitzer, the antitank rocket launcher, and the caliber .50 machine gun.

(2) The individual weapons are the carbine and rifle.

b. Crew-served weapons.

(1) THE 105-mm HOWITZER. For a description of this weapon, see FM 23-105 and TM 9-326.

(2) ANTITANK ROCKETS, 2.36 INCH. (a) Rocket launchers and high explosive rockets are provided primarily for close-in protection against tanks and other armored vehicles; secondary targets are crew-served weapons, embrasures, pillboxes, and grouped personnel. Ammunition must be conserved to insure effective use against primary targets.

(b) Rocket launchers, issued to the company on the basis of one to company headquarters and one to each platoon, are normally carried on organic

transportation. For necessary assistance in loading and reloading, they are normally operated by teams of two men each. Four men per launcher are trained to fire the weapon. A practice rocket is provided for instruction in mechanical use, marksmanship, estimation of leads, and technique of fire. The rocket may be fired from the prone, standing, sitting, or kneeling positions; it may also be fired from the pit-foxhole and pit-type emplacements (figs. 5 and 6). (See also FM 23-30.)

(c) The rocket has a maximum range of 650 yards. It is reasonably accurate against moving targets at ranges up to 300 yards. In order to achieve surprise, fire against moving targets should be withheld until the last practicable moment.

(d) Higher-numbered cannoneers or other personnel not required for service of the piece will be designated as rocket teams by platoon leaders. They will normally function in their primary duties until a threat of mechanized attack becomes imminent or use against a secondary target is indicated. Timely warning must be received in order that rocket teams may secure their launchers and ammunition and move to their assigned positions (see par. 12). In both offensive and defensive combat, likely avenues of approach for armored vehicles should be reconnoitered and firing positions for rocket teams selected and prepared as soon as practicable after occupation of howitzer positions. Positions for rocket teams should be selected with particular attention to the necessity for protecting the howitzers against attack from the flanks and rear.

(3) MACHINE GUN, HB, CALIBER .50, M2, FLEXIBLE. A caliber .50 machine gun is mounted on the $\frac{1}{4}$ -ton truck in each platoon. Its primary use is the antiaircraft defense of the platoon transport; its secondary use is the local protection of such transport from ground attack. All personnel are trained to fire the weapon. For conditions governing antiaircraft fire, see paragraph 13.

c. Individual weapons. (1) CARBINES AND RIFLES. These weapons are employed for the emergency defense and local protection of individuals, groups, howitzers, and company installations. When elements of the company are operating in exposed positions, it is imperative that additional riflemen be detailed for their close-in protection.

(2) RIFLE GRENADES. (a) The antitank rifle grenade is used against tanks and armored vehicles. (See FM 23-30.) This grenade is fired from such rifles and carbines in the company as are equipped with grenade launchers. Within its effective range, approximately 75 yards, this high explosive grenade is effective against all known light and medium tanks; it may also be used as an antipersonnel grenade, employing high-angle fire, at ranges up to 260 yards. With the use of the auxiliary grenade cartridge, ranges up to 380 yards are possible.

(b) The reconnaissance sergeant, communication sergeant, bugler, and messengers are each armed with a carbine and grenade launcher, and the automobile mechanic and truck drivers with a rifle and grenade launcher. Chiefs of section may utilize the truck drivers, when not required with the vehicles or

engaged in their defense, to assist in protecting the howitzers and crews against mechanized attack.

(c) Pyrotechnic ground signals may also be fired from the grenade launchers. These signals are particularly valuable in acknowledging calls for delivering or lifting of supporting fires, in identifying a unit's location, and in air-ground liaison.

4. EQUIPMENT. For equipment of the cannon company, see Table of Organization and Equipment.

5. TRANSPORT. a. The company transport comprises the vehicles organically assigned to the company. These vehicles are used for command, communication, and maintenance; as prime movers; and for transportation of ammunition, equipment, and company personnel.

b. Whenever the terrain is suitable and hostile fires permit, howitzers and ammunition are moved by prime movers. When effective hostile fire prevents movement by vehicles, the howitzers and ammunition are moved for short distances by hand. Individual arms, except those of truck drivers, are habitually carried by the individuals to whom assigned.

c. One truck and trailer of the transportation platoon, service company, are allotted to the company as the cannon company section of the regimental kitchen and baggage train.

13 ·

Section II. TACTICAL EMPLOYMENT

6. CHARACTERISTICS. The cannon company is characterized by tactical mobility and flexibility of fires. Mobility results from the use of a prime mover permitting rapid movement of the howitzer over considerable distances; manhandling is practicable for short distances. Flexibility results from the howitzer's suitability for direct or indirect laying, for the engagement of targets at long or short ranges, and for the rapid shifting of fires. The proper exploitation of these capabilities necessitates adequate observation, careful selection of firing positions, and an efficient communication system.

7. MISSIONS. a. The general mission of the cannon company is to provide close and continuous fire support to the regiment. This is accomplished by the maintenance of close liaison with supported units, and the rapid delivery of fires, either on call or on the initiative of platoon or section observers, against hostile targets immediately opposing the regiment. Fire plans are coordinated with those of other supporting weapons within the regiment and with the combat team artillery commander or the commander of the direct support artillery. The artillery commander is promptly notified of any changes in the plans or dispositions of the cannon company.

b. The company's weapons are employed primarily to destroy or neutralize hostile troops and weapons which at the time offer the greatest threat to the accomplishment of the regimental mission, and which cannot be engaged as readily by the supporting artillery. Exceptionally, units of the cannon company may engage area-type targets; however, artillery is usually employed against such targets, while cannon company elements are employed principally against point targets. Appropriate targets for the howitzers of the cannon company are automatic weapons, antitank guns, mortars, infantry howitzers, troop concentrations, road blocks, pillboxes, strongly fortified buildings, and armored vehicles. (See fig. 2.) Exceptionally, the company may be employed to supplement the antimechanized defense of the regiment or other supported unit. The cannon company commander coordinates with the regimental antitank officer (who is responsible to the regimental commander for the antimechanized defense of the regiment) in order that he may be informed of the antimechanized defense plans whenever cannon units are directed to supplement such defense. Because of the high trajectory and low muzzle velocity of the infantry howitzer, and the difficulties of tracking a moving vehicle, cannon units may best be employed during an enemy mechanized attack to destroy or neutralize tanks temporarily halted, or accompanying guns which are supporting advancing tanks.

c. The infantry howitzer is primarily a weapon of opportunity for prompt action against transient targets. It is not intended that it take the place of field artillery, but rather that it supplement, when necessary, the fires of other heavy weapons of the regiment.

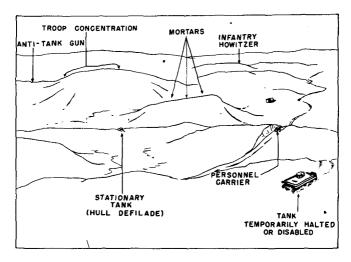


Figure 2. Appropriate targets for the infantry howitzer.

8. ASSIGNMENT OF COMPANY MISSIONS BY REGIMENTAL COMMANDER. The regimental commander assigns general missions to the cannon company and designates its initial position areas within the regimental zone of action or sector. Frequently, he will direct that each cannon platoon support a designated infantry unit. Exceptionally, he may direct that one or more cannon platoons be attached to an infantry unit or to an attached artillery unit. He anticipates, plans, and orders any changes required in the employment of the cannon company in order to meet changes in the tactical situation. 9. ASSIGNMENT OF PLATOON MISSIONS BY COMPANY COMMANDER. a. In accordance with the regimental commander's order, the company commander assigns each platoon its mission and initial position area, unless the platoon is attached to a subordinate unit of the regiment.

b. A platoon may be directed to provide close support to a particular unit of the regiment. In this case, it is not usually assigned a sector of fire or target areas. However, if two platoons are assigned the mission of furnishing close support to the same unit, the company commander will ordinarily fix the responsibility of each platoon.

c. One or more platoons may be directed to support the action of the regiment as a whole. In such cases the company commander usually designates the unit of the regiment or the sector of fire (or target area) which will receive priority in supporting fires. The company commander may change this priority as the situation changes, or he may from time to time designate specific targets to be engaged.

d. The detailed fire control connected with the preparation and actual delivery of fire on a target is ordinarily exercised by platoon leaders or chiefs of section.

10. ORDERS OF COMPANY COMMANDER. a. Whenever possible, the company commander should personally issue orders to platoon leaders, or to each platoon leader individually, at a location from which terrain features referred to in the orders can be pointed out. Frequently, orders will be issued in fragmentary form.

b. The regimental zone of action, or sector, normally covers such a large area that it is rarely possible for the company commander to retain centralized control of all his platoons. In most situations, mission-type orders are issued to platoons furnishing close support to particular units of the regiment and, in some situations, to the platoon(s) supporting the action of the regiment as a whole.

c. Mission-type orders assign a definite mission to a subordinate unit, but leave some or all of the details of execution to the judgment of the unit leader. By issuing mission-type orders the company commander decentralizes control to the platoon leader. However, even when the company commander has issued such an order, he may restrict the platoon leader's freedom of action by prescribing some or all of the following details:

(1) The earliest time or conditions for opening fire.

(2) Limits on ammunition expenditure.

(3) Conditions under which displacements are to be made.

(4) The position area to which the platoon is to displace.

11. RECONNAISSANCE. a. General. Reconnaissance prior and subsequent to entry into combat is a responsibility of the company commander and platoon leaders. It must be timely, carefully planned,

continuous and progressive throughout the action, and so conducted as to take full advantage of cover and concealment.

b. Initiation of reconnaissance. Upon receipt of the regimental field order, or on the basis of prior instructions of the regimental commander, the company commander should analyze all parts of the order or instructions which affect the cannon company; briefly consult with other appropriate officers concerning details of cooperation and fire support; plan the reconnaissance: issue early instructions for any preparatory movement or dispositions of the company; and inform the second-in-command or the senior platoon leader, of his route of reconnaissance and the place and time subordinates are to assemble to receive the company field order, if such assembly is practicable. Platoon leaders take similar steps upon receipt of the company order, or, if attached to a unit, the order of the unit commander.

c. Examination of terrain. Reconnaissance executed by cannon company personnel includes the examination of the terrain for locations of observation posts; locations of initial and subsequent position areas as well as primary, supplementary, and alternate howitzer positions and routes thereto; locations of targets or of areas in which targets are likely to appear; locations of elements of other supporting units and of nearby friendly troops and installations; locations of command posts, communication routes, and initial and subsequent ammunition supply points.

Section III. PROTECTIVE MEASURES

12. WARNING SYSTEM. a. General. The regimental antiaircraft-antimechanized warning system includes an intelligence system and a signal communication system, both coordinated to insure early and continuing information of the presence and action of hostile air, armored, and motorized forces. (See FM 7-40.)

b. Regimental antiaircraft-antimechanized warning system. (1) The regimental S-2 is responsible for the establishment and supervision of the regimental warning system, and for its coordination with the observation system of the supporting artillery and the warning systems of adjacent and higher units.

(2) The regimental warning system includes all reconnaissance and security detachments operating under regimental control, all observation facilities within the regiment, and air-antitank guards equipped with means for giving the alarm. All elements in the system make immediate report of air and mechanized threats by the most expeditious means available. All warning messages are classified as urgent.

c. Local warning systems. Air units and motor reconnaissance elements usually give the first warning of the presence of hostile tanks in the vicinity of the regiment. However, the cannon company commander is responsible that an effective local warning system is constantly in operation within the company. He insures that air-antitank guards are posted by each section and that warnings received from the regimental warning system and from such guards are promptly transmitted to all elements of the company.

d. Warning signals. To give warning of the approach or presence of hostile aircraft or mechanized vehicles, the following standard warning signal is prescribed: three long blasts of a whistle, vehicular horn, siren, or klaxon, repeated several times; or three equally spaced shots with a rifle, carbine, or pistol; or three short bursts of fire from an automatic weapon. In daylight, the individual giving the signal indicates, by pointing, the direction of the impending danger. At night, the alarm signal will be supplemented by voice to indicate the direction. In addition to the standard signals, other available means, such as radio and pyrotechnics, may be employed.

13. ACTION IN CASE OF AIR ATTACK.

a. Regardless of the effectiveness of the security measures taken by higher command through the offensive action of combat aviation, all units must consider the probability of air attack and reconnaissance, and employ appropriate security measures. Passive measures include dispersion, concealment, and camouflage. Active measures comprise firing at attacking airplanes.

b. Fire will not be delivered on any aircraft unless

it is clearly recognized or positively identified as hostile, or unless it attacks with bombs or gunfire. Concealment and camouflage are used whenever possible to prevent detection. If concealment is believed to have been achieved, no weapons are fired at approaching enemy aircraft.

c. (1) On the march, upon receipt of warning of hostile air attack, prime movers and other vehicles are driven off the road; whenever terrain and time permit, they are driven off the road far enough to clear the probable impact area. Maximum use is made of any available cover and concealment. All men, except those designated as crews for the caliber .50 machine guns, dismount and take cover, but remain close enough to their vehicles to resume movement as soon as the attack has passed.

(2) In other situations, upon warning of air attack, personnel of the cannon company disperse and take cover.

(3) Caliber .50 machine guns and individuals armed with rifles and carbines open fire upon attacking planes only upon command or prearranged signal of the company commander or responsible unit leader, as soon as the planes are within effective range.

14. CLOSE-IN DEFENSE AGAINST MECHA-NIZED ATTACK. Elements of the cannon company must be continually prepared to defend themselves against mechanized attack by the fires of the howitzers and employment of antitank rifle grenades and rockets provided for this purpose. If tanks succeed

 $\mathbf{22}$

in approaching within 300 yards of a howitzer position, personnel not engaged in operating and serving the howitzer, or in firing at accompanying foot troops, employ rockets and individual weapons against the tanks. Doors and turrets, if open, offer particularly favorable targets to small-arms fire, as do also vision slits and periscopes. Should tanks succeed in approaching close enough to warrant such action, incendiary grenades, antitank bombs, and smoke grenades may be used. Personnel forced to take cover to avoid the crushing action of tanks return to their firing positions as soon as the tanks have passed and continue their fire on these vehicles or on other approaching tanks or accompanying infantry.

15. INDIVIDUAL PROTECTION. a. Full advantage should be taken of available cover and concealment, both while in movement and while halted.

b. Whenever troops are halted in a combat zone, individual protection will be sought and improved, or excavated. When the halt is expected to be brief, troops will take advantage of such natural protection as is afforded by the terrain. When the halt is expected to be for a longer period, as, for example, a halt in an assembly area, foxholes will be dug. Full advantage will be taken of natural cover and concealment in the construction of foxholes.

16. EMPLACEMENTS. Emplacements for howitzers and rocket launchers are dug and concealed whenever time permits. a. Howitzer. The emplacement for the howitzer (fig. 3) is a circular pit with parapet, and permits all-around fire. A ramp for the movement of the weapon into and out of the emplacement is dug to the rear. One or more ammunition shelters are dug in the forward wall of the pit deep enough to be secure against surface explosions. Foxholes for members of the crew are dug in the immediate vicinity of the emplacement. The circular type emplacement can be developed from a hastily-prepared shallow gun pit, in which the spoil is thrown up as a frontal parapet only (fig. 4).




Figure 3. Circular emplacement for howitzer. The pit is 19 feet in diameter and 2 feet deep. In this and succeeding figures of emplacements the camouflage net is omitted for purposes of clarity.




Figure 4. Development of circular emplacement for howitzer.

b. Rocket launcher. The two types of emplacement for the rocket launcher are the pit-foxhole type and the pit type.

(1) PIT-FOXHOLE TYPE (fig. 5). This emplacement is a circular pit, with parapet, 3 feet in diameter and about $3\frac{1}{2}$ feet deep. It is large enough for two men. It permits the assistant rocket gunner to rotate as the rocket gunner traverses the weapon so that the former may avoid being in rear of the weapon when it is fired. Its depth is such that the rear end of the rocket launcher at maximum elevation in any direction will be clear of the parapet, thus insuring that the back blast from the rocket will not be deflected into the emplacement and burn the occupants. Except in firm soil, this requirement can be met only by an emplacement which is too shallow to give protection against the crushing action of

tanks; in such a case, foxholes for the rocket gunner and assistant rocket gunner are dug nearby. As the antitank mission of the rocket launcher requires that it be kept in action against hostile tanks until the last possible moment, these foxholes will be occupied only as a last resort when a tank is about to overrun the emplacement.

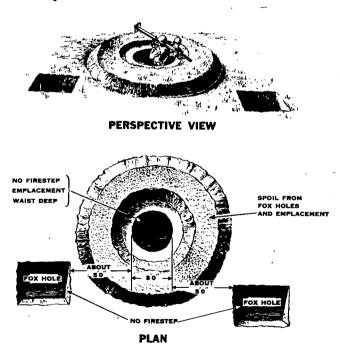


Figure 5. Pit-foxhole type emplacement for rocket launcher.

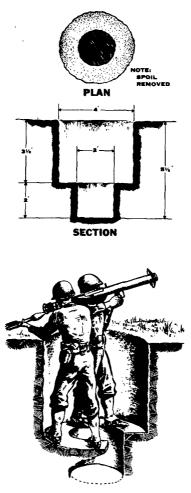


Figure 6. Pit-type emplacement for rocket launcher.

(2) PIT TYPE (fig. 6). In firm soil, the pit of the pit-foxhole type emplacement can be enlarged from 3 to 4 feet in diameter, with an additional circular pit 2 feet deep and 2 feet in diameter excavated in the center. This provides a circular fire step 1 foot wide and about $3\frac{1}{2}$ feet below the surface. When tanks appear about to overrun the position, the rocket gunner and assistant rocket gunner crouch with the rocket launcher in the lower pit. When the tanks have passed, the rocket launcher is promptly returned to action.

17. CONCEALMENT AND CAMOUFLAGE. a. Concealment and camouflage are of prime importance in constructing defensive works. Measures for concealment from aerial observation must be planned from the beginning and maintained continuously. From both the area to be excavated and that on which spoil is to be piled to form a parapet, all turf, sod, leaves, or forest humus are removed carefully, set aside, and replaced over the spoil when the emplacement is finally completed.

b. In order to prevent discovery of the work during the process of excavation of howitzer emplacements, garnished camouflage nets should be suspended from stakes or trees *before* any excavation is undertaken. Excavation should be confined to the area beneath the camouflage net. The net is suspended at such a height above the ground as to permit the workers to excavate the emplacement without snagging equipment or intrenching tools on the net. After the excavation has been completed and the spoil covered with sod or other natural camouflage material, the net should be lowered close to the ground so as to be inconspicuous from ground observation. Nets are kept in position so as to conceal the emplacement when the weapon is not being fired. Arrangements must be made to lift or withdraw the net during action in order not to interfere with firing.

c. Personnel, weapons, and equipment are camouflaged whenever this will assist in concealing them from the enemy, or misleading him as to their true nature.

Chapter 2 SUPPLY, MEDICAL SERVICE, AND EVACUATION

Section I. SUPPLY

18. RESPONSIBILITY. Supply is a responsibility of command which cannot be delegated. The company is the basic unit with administrative functions. The company commander is responsible for the initial supply and, except as indicated below, the replenishment of all classes of supply to the company and any attached units. Requisitions must be forwarded sufficiently in advance to enable the regimental supply officer to make supplies available for distribution in time to meet the requirements of the company.

19. MEANS. a. To effect supply, the company commander is assisted by the supply sergeant, transportation sergeant, mess sergeant, armorer-artificer, and such additional personnel as he may designate. (See par. 1.)

b. Transportation for supplying the company other than by organic company vehicles is furnished by the regimental train.

20. CLASS I, II, III, AND IV SUPPLY. a. Definitions and methods. For definitions and methods relating to class I, II, III, and IV supply, see FM 7-30.

b. Feeding of distant elements of the company. When elements of the company are employed at a considerable distance from the company mess location, it will often be impracticable for them to be fed by their own company. In such instances, they will be fed either by the units to which they are attached, or, if not attached, by nearby supported or other units. In either instance, the cannon company commander will insure, by careful planning and coordiation with the regimental S-4 and appropriate commanders, that men are fed adequately and on time. If, through lack of time, or for any other reason, it is impracticable to establish such measures in advance, leaders of cannon company elements attached to or supporting other units will themselves contact the commanders of these units, and insure that their personnel are fed.

21. CLASS V SUPPLY. a. General. (1) Class V supplies include all classes of ammunition, antitank mines, chemicals, antitank rockets, grenades, and pyrotechnics.

(2) Sufficient howitzer ammunition to enable the cannon company to initiate combat is carried for each howitzer on its prime mover and on platoon ammunition vehicles. Ammunition for other weapons within the company is carried by individual soldiers, on prime movers, and on platoon and company headquarters vehicles.

b. Replenishment during offensive combat.

(1) During route marches the platoon vehicles usually move under control of the company commander with the regimental motor column, as directed by the regimental commander. When combat is imminent, these vehicles are released to platoons. During combat. platoon ammunition vehicles usually remain under platoon control and are held in platoon position areas as close to the firing positions as the terrain permits, except when engaged in the resupply of ammunition, or when control is reassumed by the company commander. Section prime movers are refilled from platoon ammunition trucks or from platoon reserves established in the vicinity of the platoon or section firing positions. When a platoon ammunition truck is emptied, the trailer (with a full load of ammunition) may be kept in the platoon position area, and the emptied truck dispatched by the platoon leader to the company ammunition supply point.

(2) When the situation warrants, the platoon $\frac{1}{4}$ -ton truck may be used in replenishing the supply of a section. This truck may also be used to tow the ammunition trailer for short distances.

(3) The company commander is responsible for the initial supply and resupply of ammunition for the company, except when a platoon is attached to a unit operating separately from the regiment, in which case the commander of that unit is responsible. He maintains a record of ammunition expenditure to insure continuous accurate information as to the status of ammunition supply within the company. He selects and establishes the company ammunition supply point. (See g, below.) He may also assume control of platoon ammunition vehicles at any time. When a platoon is confronted with emergency ammunition requirements or has lost an ammunition vehicle, the company commander may divert ammunition to such platoon from another platoon whose ammunition requirements are less pressing.

(4) When an emptied platoon ammunition vehicle reports to the company ammunition supply point, it is directed or conducted to the regimental ammunition supply point. (See fig. 7.) At this point ammunition may be replenished by refilling the vehicle from a reserve which has been dumped previously, or by exchange of the emptied vehicle for a filled one. If no ammunition is available at the regimental ammunition supply point, the emptied vehicle may be conducted to the army ammunition supply point under regimental control, refilled, returned to the regimental ammunition supply point, and released with all or part of its load to the platoon from which it was dispatched.

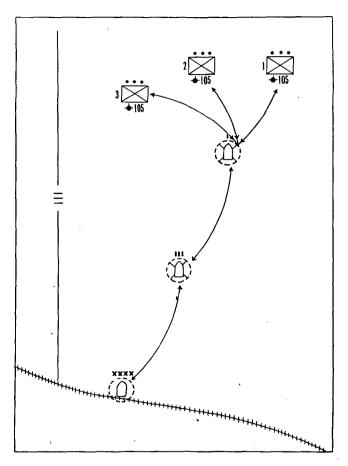


Figure 7. Ammunition supply. (Schematic) Platoon ammunition vehicles are routed through the company ammunition supply point to the regimental ammunition supply point, where they are either refilled, exchanged for filled vehicles, or dispatched to the army ammunition supply point for refill.

(5) The regimental commander is responsible for making howitzer ammunition available at the regimental ammunition supply point in adequate amounts for the replenishment of the platoons of the cannon company. Procurement of this ammunition is effected by the use of available regimental train vehicles and cannon platoon ammunition vehicles.

(6) The tonnage involved in the supply of ammunition for the cannon company is so great that requirements must be anticipated. When the regiment develops for combat, the munitions officer, on the basis of recommendations of the cannon company commander, takes the necessary steps to establish a reserve of ammunition for release to the platoons of the cannon company. When a loaded vehicle is available at the regimental ammunition supply point, it is dispatched to the platoon from which an empty platoon vehicle reports. When the regiment uses vehicles other than those assigned to cannon platoons for hauling howitzer ammunition from the army ammunition supply point, these vehicles are usually released to the cannon company commander until their loads have been distributed in order to avoid transloading.

(7) When a platoon is attached to a battalion operating separately from the regiment, its emptied ammunition vehicles are dispatched for refill to the battalion ammunition supply point or to the cannon company ammunition supply point, whichever offers the greatest facility for resupply.

35

c. Replenishment during defensive operations. (1) In the defense, platoon ammunition vehicles will be employed for the establishment of small dispersed section or platoon ammunition reserves dumped in concealed and defiladed locations close to and readily accessible to the firing positions of the howitzers.

(2) After ammunition has been dumped, platoon ammunition vehicles revert to control of the company commander, at which time they are dispatched to the regimental ammunition supply point for refill. Since it will be exceptional for the regiment to have a resupply of howitzer ammunition available at the beginning of any operation, these vehicles generally will be dispatched under regimental control to the army ammunition supply point. Upon return to the regimental ammunition supply point, they will be released to the control of the company commander. The number of trips necessary will be determined by the amount of ammunition to be placed on the position. After the required amount of ammunition has been placed on the position, the platoon ammunition vehicles will be refilled, and guided or conducted to the regimental train bivouac. The ammunition on these vehicles will then constitute a part of the regimental mobile ammunition reserve.

d. Replenishment during rapidly moving situations. In a rapid forward movement, such as with an advance guard or in pursuit, the system of ammunition supply is similar to that in attack. When distances from army ammunition supply points are so great as to make replenishment difficult, requirements are determined and additional quantities of ammunition and transportation secured from higher headquarters.

e. Replenishment in retrograde movements. During retrograde movements, sufficient amounts of ammunition for the contemplated action are retained with each unit. Resupply may be effected by releasing regimental ammunition carrying vehicles to the platoons on rear positions or by the establishment of reserves by higher headquarters on rearward positions or enroute thereto. The regimental commander will inform the company commander as to the location of such reserves.

f. Records and reports. (1) An accurate record of expenditures and receipts of howitzer ammunition will be maintained at all times as follows:

(a) By the chief of section.

(b) By the platoon sergeant under the supervision of the platoon leader.

(c) By the supply sergeant under supervision of the company commander.

(2) Platoon leaders will render daily reports to the company commander. The company commander will make a daily ammunition report to the regimental commander.

g. Company ammunition supply point. (1) The company ammunition supply point is selected and established by the company commander. It may be located near the company command post in order to take advantage of the company communication net.

Vehicles proceeding to and from the company ammunition supply point will be routed so as to avoid passing close to the company command post. Desirable characteristics of a company ammunition supply point are:

(a) Location at or in rear of the point where covered routes diverge to platoons.

(b) Facility of motor movement to the rear.

(c) Concealment from air and ground observation.

(d) Defilade from enemy flat-trajectory fire.

(e) Difficulty of enemy identification by day or night.

(f) Ease of identification for friendly troops.

(2) The company ammunition supply point is operated by the supply sergeant or other personnel designated by the company commander.

Section II. MEDICAL SERVICE AND EVACUATION

22. REGIMENTAL MEDICAL DETACHMENT. For composition and duties of the regimental medical detachment, see Table of Organization and Equipment and FM 7-30.

23. AID STATIONS. a. Elements of the cannon company utilize the aid stations of battalions in whose areas they are operating. If not operating in

38

battalion areas, they utilize the regimental or nearest battalion aid station.

b. At the beginning of an action, the cannon company commander contacts the regimental surgeon to insure a clear understanding as to which aid stations are to be utilized by the elements of the company; thereafter, he keeps the surgeon informed of changes in the location of these elements, since such changes may require corresponding changes in designation of aid stations which they are to utilize.

24. COMPANY AID MEN AND LITTER BEAR-ERS. a. Company aid men. The three Medical Department enlisted men serving with the cannon company are known as company aid men. They are attached to the company when it is on the march, in bivouac, and in combat, and may in turn be attached to platoons of the company. Each of these men carries two pouches containing medical equipment such as bandages, dressings, tourniquets, etc. Their duties are:

(1) To administer emergency treatment when needed.

(2) To maintain contact with the cannon company.

(3) To inform walking sick and wounded of the route to, and the exact location of, the battalion or regimental aid station.

(4) To send information to the aid stations by litter bearers and walking wounded. This information includes the location of cannon company elements and the approximate number and location of casualties in the areas occupied by such elements.

(5) To place all seriously wounded in defilade locations along the axis of advance.

b. Litter bearers. Leaders of cannon elements desiring litter evacuation of wounded personnel contact appropriate aid stations and request such evacuation.

25. ORDERS. The cannon company order will include the designation and locations of aid stations to which casualties will be evacuated. All members of the company will be informed of these designations and locations. If, during the course of the action, the casualties of any element of the company are to be evacuated to a different aid station from that originally announced, or any other changes in the system of evacuation are to be made, the company commander issues the necessary additional instructions.

26. SANITATION. The cannon company commander is responsible for the sanitation within his company and the area which the company occupies. He is also responsible for the formation of an antimalaria detail, to consist of a minimum of two enlisted men, including a noncommissioned officer. The detail will be made up of nonmedical personnel, and will be trained and will function as outlined in War Department directives. Medical Department personnel act as advisers in the technical aspects of sanitation and malaria control.

Chapter 3 MARCHES AND BIVOUACS

Section I. MARCHES

27. ROUTE MARCH. In the route march, the cannon company, less any detachments on security missions, normally marches well forward in the regimental motor column. The company commander, together with the reconnaissance sergeant, communication sergeant, a radiotelephone operator, and messenger, usually accompanies the regimental command group. The reconnaissance officer (second-incommand) conducts the march of the company (less detachments). Contact is maintained between the company commander and the reconnaissance officer by radiotelephone or motor messenger.

28. ADVANCE GUARD. a. Elements of the cannon company may be attached to the regimental advance guard. (See FM 7-20.) Ordinarily not more than one cannon platoon is attached to an advance guard consisting of one battalion. During the march.

the platoon leader, together with the agent corporal. radiotelephone operator, and messenger, usually accompanies the advance guard commander. He is responsible for continuous reconnaissance for the selection of firing position areas, observation posts. and routes thereto. He is frequently assisted in this reconnaissance by a detail (reconnaissance sergeant and one or more messengers) from the company command group; this detail is also employed to guide the sections into successive position areas. In addition, the company commander will usually furnish the platoon leader with additional transportation and communication facilities (particularly radiotelephones), to assist in reconnaissance and in controlling the fire of the platoon.

b. The platoon advances by bounds in the interval between the rear of the advance guard and the head of the main body. Its movement is supervised by the platoon sergeant, who maintains communication with the platoon leader by radiotelephone or motor messenger.

c. As soon as the advance guard encounters enemy resistance which is apparently of sufficient strength to warrant the employment of the howitzers, the platoon leader directs the platoon to occupy selected firing positions. Guided by members of the reconnaissance detail, the platoon then moves into position and executes any required fire missions.

29. FLANK GUARD. a. A flank guard consisting of an infantry battalion is usually the smallest unit to which a cannon platoon is attached. **b.** A cannon platoon attached to a flank guard moves by bounds to successive firing position areas, prepared to furnish close support in the accomplishment of the flank guard mission.

30. REAR GUARD. a. As part of an advancing force. Elements of the company are not normally employed to reinforce the rear guard of an advancing force.

b. As part of a retiring force. (1) Cannon company units are well suited for reinforcing the rear guard of a retiring force. (See FM 7-20.) Depending upon the strength and composition of the rear guard, one or more cannon platoons may be attached thereto.

(2) Howitzers are employed from positions permitting long-range fires and affording covered routes of withdrawal. The primary mission of cannon company units attached to a rear guard is to slow down the enemy pursuit. Fire is opened at long ranges and may frequently be used to cover road blocks and other obstacles. Withdrawal to successive positions will be made in accordance with instructions from the rear guard commander; the withdrawal being timed, first, on the rate of withdrawal of the main body, and second, on the rate of advance of the enemy force. Close combat is avoided whenever the main body retires rapidly enough to make this possible.

Section II. BIVOUACS

31. BIVOUAC. a. The regimental commander assigns an area for the bivouac of the company. The company commander in turn allots portions of the area to the respective platoons and designates the location of the command group. Chief reliance for antiaircraft security in bivouac is placed upon concealment and the digging of foxholes for individual protection; advantage is taken of all natural protection afforded by the terrain.

b. Elements of the company may be attached to the bivouac outpost established by the regimental commander. The cannon company, less any elements attached to the outpost, is located so as to permit the delivery of effective defensive fires and to supplement the antitank defense of the bivouac area.

Chapter 4 OFFENSIVE COMBAT

Section I. APPROACH MARCH AND ASSEMBLY AREA

32. APPROACH MARCH. a. From route march the cannon company enters the approach march as directed by the regimental commander. (See FM 7-40.) His development order prescribes the march objective, or the successive march objectives; the zone or axis of advance; the base unit (if any), and the units to be supported by the cannon company or elements thereof. The cannon company, less units attached to or assigned missions of supporting the leading battalion(s), usually moves by bounds in rear of the foot elements of the regiment, available for prompt employment as the situation develops.

b. A night approach march is executed at reduced distances along routes which have been reconnoitered and marked in daylight. The cannon

45

company usually marches as a unit with the regimental motor elements.

33. ASSEMBLY AREA. During occupation of an assembly area, elements of the cannon company may be attached to, or placed in support of the covering force, while the remainder of the company usually is assigned the mission of supplementing the antimechanized defense of the area.

Section II. EMPLOYMENT IN THE ATTACK

34. MISSIONS. a. The howitzers of the cannon company are employed principally against targets immediately opposing the advance of supported units. Targets may also include those within effective range in rear of enemy front-line elements or in adjacent zones of action.

b. Exceptionally, the cannon company may be assigned the mission of supplementing artillery preparatory fires. Determining factors which may justify such a mission are:

(1) An existing deficiency in artillery support.

(2) The ability of the cannon company to provide its normal close supporting fires to the attacking battalion(s) at the proper time.

(3) The availability of an extra supply of ammunition at the positions from which the prepara-

46

tory fires are to be delivered, thus insuring to the platoons their full organic supply of ammunition for the subsequent accomplishment of their normal missions.

c. When tanks are attached to an infantry regiment or are operating in its zone of action, the cannon company may be employed principally to destroy enemy antitank guns discovered during the attack. For employment of artillery in support of infantry-tank action and support of tank attack by infantry, see FM 17-36.

35. RECONNAISSANCE PRIOR TO ATTACK. Prior to the attack, the regimental commander may direct the company commander to accompany him on reconnaissance or to meet him at a designated time and place, prepared to submit recommendations for the employment of the company. (See par. 11.)

36. LOCATION OF PLATOON POSITION AREAS. a. The position area assigned to each of the cannon platoons usually should be well forward, near observation, and yet not so far forward as to involve undue exposure. (See fig. 8.) Such position areas must permit the selection of firing positions from which fire can be placed on all assigned targets, sectors of fire or target areas. In general, suitable firing positions can usually be found between battalion and regimental reserves. Whenever practicable, firing positions should permit concentration of the fires of both howitzers of the platoon on a single target.

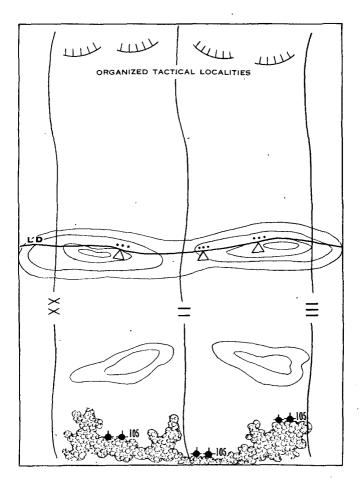


Figure 8. Initial support of an attack. (Schematic)

b. The position area assigned each platoon should provide cover from flat-trajectory fire and, if possible, concealment from aerial observation for howitzers, crews, and vehicles.

c. Suitable sites for observation posts must be available for the conduct of fire and for observation of the advance of friendly troops. Observation posts must be located so that adequate and continuous communication may be maintained with the firing positions. Normally, such communication will be by telephone within each platoon.

37. CONDUCT OF THE ATTACK. a. During the attack, one cannon platoon is usually directed to follow and provide close support to each forward battalion, while the remainder of the company, (if any) is placed in support of the regiment as a whole. To support the initial phase of the attack, each platoon is normally placed in a defiladed firing position from which fires may be delivered into any part of the zone of action of the supported unit.

b. In order to assure continuing close support of the attacking rifle units, the platoon leader, when the progress of the attack warrants, prepares for the forward displacement of his platoon. The company commander may order the displacement or may delegate this decision to the platoon leader. In either case, the platoon leader plans ahead for the timely displacement of the platoon by constant observation of the progress of supported units, by close liaison with the company commander, and by reconnaissance to the front, executed by the platoon leader himself or by designated personnel from the platoon or company command group. Displacement by platoon is normal.

c. During the attack, the company commander remains with the regimental commander, except when combat duties require his presence elsewhere. During such absence he designates his reconnaissance officer or other available member of the command group to maintain liaison with the regimental commander and the combat team or direct support artillery commander. Similarly, a platoon leader maintains liaison with the commander and artillery liaison officer of the unit which his platoon is supporting or to which it is attached, or with the cannon company commander when the platoon is supporting the regiment as a whole. Such liaison is maintained by the platoon leader personally or by directing the agent corporal to perform this duty.

d. During the progress of the attack, cannon elements engage appropriate targets on call from supported units or on the initiative of cannon observers.

Section III. SPECIAL

OPERATIONS

38. ATTACK IN WOODS. a. The conduct of the attack against the near edge of a woods is similar in its early stages to that described in paragraph

37. Howitzer fires are delivered against hostile supporting weapons located in the near and lateral edges. Special attention is devoted to the destruction or neutralization of enemy automatic weapons located outside the woods in positions from which flanking fires can be delivered against the attacking forces.

b. The effective employment of the howitzers of the cannon company in woods is limited by the following factors: difficulty in maintaining direction, contact, and control; short and obstructed fields of fire; scarcity of suitable routes for the movement of vehicles; lack of adequate observation; difficulty of adjusting fire on targets without endangering friendly troops; difficulty of ammunition supply; and vulnerability of howitzers to by-passed enemy ground elements.

c. Every effort should be made to locate successive firing positions affording adequate mask clearance for the howitzers. Such positions may be found in the edges of existing clearings while, at times, it may be necessary to clear openings from which fires can be delivered. At other times, the action of howitzers may be restricted to the delivery of direct fires across clearings or along roads and trails for the engagement of targets of opportunity.

d. During the advance through the woods, elements of the cannon company may be attached to designated infantry units in order to facilitate control and to insure local protection of the cannon units by rifle troops.

e. The exit from the woods and the continuance

of the attack is conducted generally as an attack in any other open terrain. Since the edge of the woods is a favorable target for enemy artillery, cannon company howitzers should be emplaced as far within the woods as is practicable, and should displace rapidly to new positions outside the woods as soon as the tactical situation permits.

39. ATTACK OF TOWNS. a. In the attack of towns, a large proportion of the supporting weapons of an infantry regiment will ordinarily be attached to battalions. (See FM 31-50.) The determining factor in the decision will be whether control and close support can best be obtained by such attachment. Steps must be taken to insure that the attached weapons are provided with closein rifle protection.

b. The employment of the cannon company during the attack of the near edge of a town and during the exit from the town, is similar to that described for an attack in woods and the exit therefrom.

c. During the advance toward the town, howitzer fires are delivered against the near edge, with particular attention to enemy automatic weapons occupying positions which permit flanking fires. Concentrations of fire are also placed on predetermined key points of the hostile defenses within the town, thereby neutralizing or destroying enemy supporting weapons and emplacements and driving enemy troops into dugouts and other shelters. The howitzers will also be prepared to deliver fires to the flanks of the attacking force for protection against enveloping counterattacks by enemy reserve units. Fires are lifted on prearranged signals or other means of communication. Cannon units displace promptly in order to continue their close support of the leading friendly elements.

d. Within the town, neutralization of hostile fire is of paramount importance. Due to the proximity of forces in fighting within built-up areas, much of the close fire support will be furnished by infantry cannon, using direct fire. Howitzers furnishing such close support deliver fires to destroy or neutralize emplaced automatic weapons, strongly fortified buildings, and stationary or slowly-moving armored vehicles. They may also employ high-trajectory fire against targets sheltered behind distant buildings. Because of its low silhouette, the howitzer may take advantage of cover afforded by the walls of partially demolished buildings or piles of debris. Fields of fire and observation are obtained along streets or across open areas such as parks and squares. Observation may also be obtained from upper stories or roofs of buildings. Control and the provision of close support will often be facilitated by the attachment to designated units of such cannon platoons or sections as were not attached to battalions prior to the attack of the near edge of the town. In order to afford protection from attack by enemy groups which may have been by-passed during the advance through the town, local security for howitzers and crews should be provided by friendly riflemen.

40. ATTACK OF A RIVER LINE. a. In supporting the attack of a river line during daylight, such preparations as are possible in the time available, and as can be concealed from enemy observation, are completed on the day of the attack.

b. If the crossing is to be made at or just before dawn, all preparations, except the forward movement of weapons, are completed during daylight of the previous day. Howitzers are moved into firing positions immediately prior to the hour of attack. but do not open fire until the attack is discovered. and then only upon appropriate targets. (See par. 7.) Cannon company elements are placed as near the river as possible in order to cover effectively the principal crossing, but not so far forward that the noise made by the prime movers destroys the element of surprise. Position areas and observation posts are located with particular reference to the actual or probable locations of enemy supporting . weapons, reserves, and observation posts on the far side of the river.

c. The wide crossing front of the regiment frequently requires wide separation of cannon platoons, and precludes effective control by the company commander. This difficulty is offset by the issuance of mission-type orders to platoons to provide close support to designated units, or by the attachment of cannon platoons to leading infantry battalions. Orders and instructions are issued in minute detail.

d. Reconnaissance elements of the company cross the river with the attacking echelon. Howitzers should be transported across the stream as soon as the attacking echelon has seized the first objective. This objective is a position the occupation of which will secure the crossing against effective direct small-arms fire. (See FM 7-40.) When ponton ferries or bridges are not in operation, howitzers may frequently be crossed by improvised means. (See Appendix I.)

e. After the crossing is effected, the howitzers provide close support to infantry units during the advance to the second objective. If attached to infantry units, they remain attached until the second objective is captured, at which time they usually revert to company control and support the attack against the next objective as in any other coordinated attack.

f. Throughout the crossing, one platoon is usually held under company control in support of the regiment as a whole. After this platoon has crossed, its primary mission is to engage targets in the zone of action of the battalion making the main effort.

g. At the time of crossing, howitzers must have full organic loads of ammunition on prime movers; provision for early replenishment must be made in advance.

41. ATTACK OF A FORTIFIED POSITION. a. When the isolation of a fortified position by an initial enveloping maneuver is impossible, it must be reduced by a direct attack against a weak point. The attack may be divided generally into four phases: (1) Reducing the enemy outpost system and developing the main position.

(2) Breaking through the fortifications at the most favorable point.

(3) Extending the gap by isolating and reducing hostile emplacements on its flanks.

(4) Completing the action by moving mobile reserves through the gap to complete the encirclement and isolation of the remaining emplacements, while continuing the attack against them from the front. (See FM 31-50.)

b. In the attack against a fortified position, assault battalions are usually reinforced. Each assault infantry battalion may include cannon company elements which are employed to provide close support to the attack. Each weapon is initially given a specific mission.

c. The indirect-fire missions of the cannon company include destruction or neutralization of supporting weapons in areas between fortified emplacements, and interference with movements of hostile reserves. By using smoke shell, cannon company howitzers may also be employed at times for screening enemy observation.

d. Direct-fire missions may include the delivery of fires against loopholes or openings in embrasures for the neutralization of weapons and the breaching of steel embrasure doors. Normally, direct-fire positions should be within 1,500 yards of the targets. In the ideal position, the howitzer is defiladed, or at least screened, from all works other than those on which it is to fire. e. All means of communication must be employed to insure that howitzer fires can be opened or lifted as required. Fire is usually lifted as soon as the attacking infantry is ready to assault the target upon which a howitzer is firing.

f. Positions should be prepared before occupation. They will normally be occupied under cover of darkness, smoke, fog, artillery fire, or any combination thereof. Concealed routes to positions should be used. Every precaution must be taken to prevent premature discovery of weapons by the enemy.

42. RAIDS. a. For classification of raids, and the organization and conduct of raids by the infantry battalion or elements thereof, see FM 7-20.

b. The cannon company or cannon elements supporting a raid may be assigned either or both of the following general missions:

(1) Participation in artillery preparatory fires on the objective to be raided, with particular attention to the neutralization of known and suspected enemy supporting weapons.

(2) Delivery of fires on adjacent or rear enemy positions and on avenues of enemy approach to the objective, for the purpose of assisting in isolating the objective, both during the raid and during the subsequent withdrawal. During the withdrawal, smoke may be employed to assist in screening the operation. Cannon units will be alert to engage enemy weapons capable of rendering support to the raided position. c. The targets to be engaged and the time or signals for commencing and lifting fires are prescribed either by the commander ordering the raid or by the commander of the raiding force.

d. Unless the raid is to be conducted by a very small force, heavy weapons participate in the preparatory fires and in those fires delivered to isolate the objective. The fires of all cannon company elements will be closely coordinated with those of other supporting weapons and with the fires and maneuver of the raiding force.

e. Prior registration, preferably from one or more positions other than those which howitzers are to occupy for support of the raid, should be effected whenever possible. To preserve secrecy, registration should be spread out over a considerable period of time, and should include fires on points other than the assigned targets.

f. Firing positions occupied for the support of the raid should permit the rapid shifting of fires for the engagement of widely dispersed targets of opportunity, as well as the delivery of preparatory and protective fires.

43. DESERT OPERATIONS. a. Deserts vary greatly in character. The surface may consist of loose sand and dunes over which the movement of motor vehicles is greatly impeded, or it may be hard enough to permit free movement of mechanical transport at considerable speed. There are seldom any well-defined roads, but trails often exist between water sources. Owing to the scarcity of distinctive landmarks, maintenance of direction is often difficult. Mirage is a constant source of error. Distances are deceptive and are frequently underestimated.

b. When the surface consists of loose sand, operations in deserts will probably involve chiefly the use of foot troops, animals, and tracklaying vehicles. In such operations, use of the cannon company may be restricted because of reduction in the speed of its vehicles and added difficulties of movement.

c. Operations in deserts with a hard surface will permit the employment of all types of vehicles. In such operations, weapons of the cannon company can furnish powerful support because of their mobility and the flexibility of their fires.

d. Enemy air operations are very effective unless the most vigorous defensive measures are employed. While on the march, the fire of every available rifle, carbine, and machine gun should be brought to bear upon attacking enemy aircraft. (See par. 13.) While halted, vehicles and howitzers should be well dispersed. Foxholes and emplacements should be dug; garnished camouflage nets should be used, as well as any available natural camouflage materials.

e. The tactical employment of the cannon company in desert terrain is similar to that in other types of terrain, except that the requirements for cover and concealment may require the occupation of firing position areas at greater distances in rear of the forward elements of supported units. 44. TACTICAL EMPLOYMENT IN THE ESTAB-LISHMENT OF A BEACHHEAD. a. Since amphibious warfare takes on the characteristics of land warfare once the landing has been effected, cannon support for infantry troops attacking inland becomes an important factor in landing operations. Reduction of shore defenses prior to and during the initial stages of a landing constitute a separate phase of the landing, executed by naval gunfire and bombardment aviation. The mission of cannon company elements is to provide timely and effective fire support in close liaison with attacking infantry units to assist them in extending the beachhead inland once the landing has been effected.

b. Cannon units should be landed as soon as practicable in order that they may take over the closeup support missions that are not within the capabilities of naval gunfire, and to supplement the supporting fires of artillery units. Plans should provide for the landing of a cannon platoon with each infantry assault battalion, after the assault echelon has secured the beach and the first terrain mask, or has moved inland a sufficient distance to remove small arms fire from the beach. Cannon elements landing with reserve infantry battalions should be prepared to fire without delay in support of the assault battalions.

c. A reconnaissance party consisting of personnel detailed from company and platoon headquarters should precede the landing of the platoons themselves. This party, under control of the reconnaissance officer, may be subdivided into two or three groups in order to select observation posts and fir-60 ing position areas for each platoon. As the platoons are landed, they are guided into their respective positions by members of the reconnaissance party, who also assist in the establishment of wire communication between observation posts and firing positions.

d. Full organic loads of ammunition are landed with each platoon; arrangements are made in advance for additional ammunition to be unloaded at the earliest practicable moment.

e. While control of individual platoons is necessarily decentralized to platoon leaders during landing operations and during the initial stages of the attack inland, the company commander must promptly establish and maintain contact with all elements of the company. While the platoons will frequently be operating under mission-type orders, the company commander will retain such control as may be necessary in order to provide the maximum support to the regimental plan of action.

45. MOUNTAIN OPERATIONS. a. Mountain warfare is characterized primarily by the difficulties which the terrain offers to movement and observation. The inaccessibility of certain regions restricts areas in which units are able to operate. The tactical employment of the cannon company in mountain warfare corresponds to that in other types of operations, with the necessary modifications and restrictions necessitated by the terrain.

b. Mountain warfare usually requires a decentralization of operations. Tactical groups frequently operate semi-independently within terrain compartments in order to carry out the plan for the force as a whole. Control of the cannon company is decentralized; the attachment of cannon elements to infantry units is frequently necessary in order to insure the most effective support and control.

c. The infantry howitzer attains increased importance as a close-support weapon because of its capabilities of clearing masks and of delivering fires against defiladed targets.

d. Lack of adequate observation and communication facilities will often require extensive reconnaissance. Personnel in the company command group must be utilized to the maximum to assist the platoons in the selection of observation posts, firing positions, and routes for the movement of howitzers and vehicles.

e. Howitzers will be emplaced near existing roads and trails, if practicable, in order to minimize the difficulty of movement to and from position and to facilitate the supply of ammunition.

f. In addition to the more usual missions of engaging enemy supporting weapons, cannon units may also be assigned the missions of neutralizing enemy observation posts and delivering interdiction fires. The effectiveness of interdiction fires is increased because of the number of definite points which the enemy is compelled to pass.

Chapter 5

DEFENSIVE COMBAT

Section I. GENERAL

46. GENERAL. a. In the defense, the combat action of the cannon company is not static in the sense that the howitzers remain constantly in one position, or that sections prepare to expend all of their power on a single target area or sector of fire. Platoons take full advantage of the flexibility and mobility of the howitzers.

b. In supporting the defensive action of the regiment, cannon company howitzers are capable of delivering long-range, mid-range, and close-protective fires by indirect laying from defiladed positions in the regimental sector. They may also be employed to engage appropriate targets by direct laying. In the usual situation, targets should be mainly close-in targets of opportunity.

63

Section II. EMPLOYMENT IN DEFENSE

47. MISSIONS. a. The principal mission of the cannon company in defense is to provide close support to front-line infantry units by destroying or neutralizing hostile troops and weapons which threaten the friendly defensive position. This mission involves, primarily, the engagement of targets of opportunity which are not being effectively engaged by other supporting weapons. (See FM 7-40.) In addition, the platoons must be prepared to deliver concentrations of fire, on call, from prepared data on predetermined localities. Such concentrations are planned in order to permit the rapid placing of howitzer fires on areas likely to be occupied by enemy troops or supporting weapons, the covering of road blocks and demolitions, the blocking of narrow defiles, or the denial to the enemy of certain critical areas for short periods of time. Concentrations should also be prepared for the purpose of supplementing the close-defensive fires of the 81-mm mortars and supporting artillery. (See par. 7.)

b. As a secondary mission, the regimental commander may direct that elements of the cannon company be employed to supplement or add depth to the antimechanized defense of the regiment. To accomplish this mission, the howitzer officer, after consultation with the anti-tank officer, selects supplementary positions to which howitzers may be moved, if necessary, to engage penetrating enemy armored vehicles. (See FM 7-35.)

48. DISTRIBUTION OF CANNON ELEMENTS. The howitzers of the cannon company are distributed within the regimental sector of the battle position. One platoon is usually placed in support of each front-line battalion, while the remainder of the company, if any, is placed in support of the regiment as a whole. (See FM 7-20.) Whenever the terrain permits, howitzers are initially emplaced in carefully concealed or camouflaged firing positions. prepared to deliver indirect fires either by platoon or by individual section; or the howitzers are held in cover positions from which they may be moved quickly by hand into firing positions in partial defilade for the delivery of direct fires. Observation posts are installed and telephone communication established with the howitzer firing positions for the control and conduct of fire. Whenever the tactical situation permits, the data for prearranged fires should be corrected by registration on a base point. Platoon leaders prepare overlays for their platoons. Copies are submitted to the company commander and combined to show the fire plan of the company. This fire plan is submitted to the regimental commander.

49. CONDUCT OF THE DEFENSE. a. During the enemy's approach to the battle position, cannon observers are alert to discover and engage appropriate targets for the purpose of assisting in delay-




Figure 9. Support of a regiment in the defense. (Schematic) Flat-trajectory weapons cover gaps in concentrations in front of the main line of resistance. Howitzer concentrations other than those in front of the main line of resistance cover points likely to be occupied by supporting weapons or observation posts of the enemy when he launches his coordinated attack. Figure to the left of the dash in concentration symbol indicates number of cannon platoon; that to the right, number of concentration for that platoon.

ing the advance of the enemy, disorganizing his formations, and forcing him to deploy prematurely. This may be accomplished by the interdiction of routes of approach to the battle position along which enemy movement is detected; by the delivery of concentrations of fire against known or suspected assembly areas; or by the neutralization or destruction of hostile long-range supporting weapons. (See figs. 2 and 9.) Cannon company elements may also be employed to provide close support to combat outposts or to cover their withdrawal.

b. During the course of the enemy's coordinated attack against the battle position, the principal mission of cannon company elements is the neutralization or destruction of weapons supporting the hostile attack. Fires against such targets of opportunity may be delivered upon call from the commanders of supported units or upon the initiative of individual cannon observers. A cannon platoon leader or a liaison agent from the platoon is usually with the commander of each front-line battalion for the purpose of providing close liaison and insuring the prompt delivery of fires which may be requested by the battalion commander. The cannon company commander also maintains close liaison with the regimental commander and the artillery commander, either personally or by designating some member of the company command group as a liaison agent.

c. If the enemy succeeds in effecting a close approach to the main line of resistance, the primary mission of cannon company elements is still the

neutralization or destruction of hostile supporting weapons. However, they should be prepared to deliver concentrations of fire rapidly on call for the purpose of supplementing the prearranged close defensive fires of 81-mm mortars and supporting artillery. (See fig. 9.) Such concentrations are delivered from fire data which has been previously computed and recorded within each platoon and coordinated with that delivered against primary target areas by the mortars, and with the normal artillery barrages. (See par. 7.)

d. In the event of a counterattack against enemy elements which may have penetrated the battle position, cannon company units will normally support such a counterattack by the rapid delivery of a heavy concentration of fire on remunerative targets within the penetrated area, and the prompt lifting or shifting of such fire upon signal or request from the counterattacking force. Such support requires careful advance planning and coordination between reserve infantry units and supporting artillery, and the cannon elements which are to provide the fire support.

Section III. RETROGRADE MOVEMENTS

50. GENERAL. For the fundamental doctrines governing retrograde movements, see FM 100-5. For principles and methods applied by the infantry regiment and battalion, see FM 7-40 and FM 7-20.

51. NIGHT WITHDRAWAL. During a night withdrawal, elements of the cannon company will frequently be attached to the covering force. Cannon elements located in the areas of front-line battalions will usually be attached to such battalions for withdrawal to battalion assembly areas. Further withdrawal will be under cannon company control. Cannon elements not attached to the covering force will withdraw with the remainder of the regiment.

52. DAYLIGHT WITHDRAWAL. a. During a daylight withdrawal, the regiment may be assigned in whole or in part to the general covering force, or it may be required to break contact with the enemy and withdraw, protected either by the general covering force or solely by designated elements of the regiment.

b. The covering force for a regiment will ordinarily not be larger than a reinforced battalion. One cannon platoon will frequently be attached to the battalion executing the covering mission in order to provide close support to the battalion in its initial delaying position and in such successive delaying positions as it may occupy.

c. When the regiment acts as the general covering force of a larger unit, one cannon platoon will normally be attached to each battalion occupying delaying positions, while the remainder of the company will support the action of the regiment as a whole. Particular attention will be devoted to covering the withdrawal of troops in forward delaying positions, and to the support of counterattacks. When a counterattack is executed by the regiment as a whole, the cannon company is employed as indicated in paragraph 37.

53. RETIREMENT. a. If a regiment in contact with the enemy is to execute a retirement, it must first execute a withdrawal from action. During the withdrawal, the cannon company is employed as indicated in paragraphs 51 and 52.

b. After contact is broken, the regiment is regrouped in assembly areas and the march column formed.

c. During the retirement, elements of the cannon company will usually be attached to the regimental rear guard, and will engage appropriate targets at long ranges in order to force the enemy to deploy and thus delay his advance.

54. DELAYING ACTION. a. The purpose of delaying action is to gain time while avoiding decisive action. It is characterized by a maximum of longrange fire action and a minimum of close combat.

b. When the regiment is conducting a delaying action on one position, the employment of the cannon company is not materially different from that in a sustained defense, except that cannon elements will normally be attached to designated units of the regiment, especially when a withdrawal over widely separated routes is contemplated.

c. (1) When successive positions are to be occupied, and a portion of the company remains under direct control of the company commander, he employs his reconnaissance personnel to reconnoiter the first delaying position for tentative firing positions. As time permits, this reconnaissance is extended to the rear to include the next delaying position and routes thereto. When all platoons are attached to subordinate units of the regiment, the company commander employs his reconnaissance and other command group personnel to assist the platoons in reconnaissance, as guides, in control, and in ammunition supply.

(2) If practicable, position areas should be such that firing positions may be located near topographical crests, with nearby cover for prime movers to facilitate withdrawal. Fire is opened on hostile elements at the longest practicable ranges in order to disorganize and delay the attack. During the withdrawal from one delaying position to another, cannon elements, protected by riflemen, may occupy intermediate positions to harass the enemy, slow down his advance, and cover road blocks and other obstacles.

d. In open country, where the hostile forces have great freedom of maneuver, cannon company elements, in-addition to executing long-range fire missions, will also devote particular attention to the interdiction of any detected enemy movement toward the flanks.

Section IV. SPECIAL OPERATIONS

55. DEFENSE IN WOODS. a. When the regiment occupies a defensive position in woods, cannon elements may be attached to forward battalions (see FM 7-20); otherwise, the company is employed under the command of the company commander in accordance with the regimental plan of defense.

b. Facilities for observation, locations affording mask clearance for indirect fire and those with adequate fields of fire for direct fire vary according to the density and nature of the woods. Observation may frequently be obtained from some point on commanding ground within the woods, frem positions in trees, or along the edges of large clearings. Positions both for indirect and direct firing may be prepared by clearing openings and lanes in the trees.

c. Adequate local protection against attacks by infiltrating enemy groups must be provided for all cannon company elements.

56. DEFENSE OF TOWNS. a. In the defense of towns, cannon company elements may be attached to battalions. (See FM 31-50.) Elements so attached may in turn be attached to rifle companies.

b. Howitzers of the cannon company are employed to cover roads, bridges, defiles, and other

avenues of approach toward the edge of the town, as well as streets and open areas within the builtup area. In order to engage attacking enemy elements as they approach the edge of the town, howitzers may be emplaced initially in positions outside the town with observation posts located on prominent terrain features or in windows and on roofs of buildings overlooking the approaches. Howitzers may also be employed from positions within the town, such as the edges of open parks or squares, or on terrain features affording clearance over surrounding buildings.

c. After the attacking enemy forces have entered the town, howitzers are employed principally in close support of the defense by direct fires at comparatively short ranges. These weapons cover bridges, barricades, street intersections, and open areas, and are particularly alert to engage any enemy supporting weapons located in buildings, behind piles of debris or rubble, or in the cellars of demolished buildings.

57. DEFENSE OF A RIVER LINE. a. When the regiment is defending a normal frontage along a river line, elements of the cannon company are employed as in the normal defense of the regimental sector of a battle position. (See FM 7-20.) Howitzers and observation posts are located in positions which will permit the engagement of enemy troops and supporting weapons beyond the far bank of the river, and which will also permit the delivery of close defensive fires on the far bank and on the river itself.

b. When wide frontages have been assigned, the near bank of the river may be lightly held by outguards. In such defense, the bulk of each frontline battalion is held mobile, prepared to occupy any one of several possible defense areas so as to block attempted enemy crossings. Cannon company elements are usually assigned missions with one platoon in support of, or attached to, each front-line battalion and the remainder of the company supporting the regimental reserve. Prior to the enemy attack. all cannon elements must carry out extensive reconnaissance for the selection of supplementary firing positions and routes thereto, in order that their fires may be delivered against an attempted crossing at any point. (See par. 40.) Counterattacks made by a battalion reserve will be supported by the cannon platoon supporting or attached to that battalion. If the enemy threatens to gain a foothold on the near bank and a counterattack is made by the regimental reserve, the counterattack may be supported by the fires of all three cannon platoons.

58. DEFENSE AGAINST AIRBORNE OPERA-TIONS. a. In general, security measures against all enemy landing forces are designed to isolate and destroy such forces by immediate attack before they can be resupplied and reinforced with supporting weapons or before they can occupy any critical terrain features.

b. When the number and size of probable landing areas for airplanes and gliders are so limited that

an effective defense of each area can be established, all troops may be distributed for static defense of these areas. When possible landing areas are so numerous that an effective static defense of each area cannot be provided, the entire force may be held mobile.

c. Elements of the cannon company may be attached to any unit of the regiment employed as a task force in defending areas against airborne attack. Howitzer targets include airplanes and gliders as they land, and areas defiladed from flat-trajectory fire in which enemy landings have been observed or reported, or in which enemy airborne troops are reorganizing preparatory to an attack. (See FM 7-20.) Firing positions should permit the delivery of observed fires on possible landing areas for hostile aircraft, and the support of friendly counterattacks.

d. Riflemen should be detailed for the local protection of all cannon company elements. When an enemy attack develops, such troops, together with all cannon personnel not immediately required for operation of the howitzers, coordinate their fire with that of the friendly troops in the immediate vicinity. Unless otherwise directed, drivers remain with and defend their vehicles.

59. DESERT OPERATIONS. For a discussion of desert operations, see paragraph 43.

60. MOUNTAIN OPERATIONS. For a discussion of mountain operations, see paragraph 45.

75

Appendix I

STREAM CROSSING EXPEDIENTS FOR HOWITZERS AND VEHICLES

1. GENERAL. It is frequently necessary to cross howitzers and vehicles to the far bank of an unfordable stream when no bridges are available, and before engineer troops can establish bridges or vehicular ferries. The expedients described herein may be employed in such a situation.

2. FLOTATION OF HOWITZERS — GENTLY SLOPING BANKS (fig. 10). a. The howitzer can be floated and towed across a stream by the use of three brush rafts. The procedure is as follows:

(1) The canvas cover of a $1\frac{1}{2}$ -ton truck is used for each of two large rafts. The canvas cover of a $\frac{3}{4}$ -ton truck is used for one small raft. Brush bundles are built of sufficient size so that, when laid side by side in the center of the canvas, the canvas will extend beyond them about 18 inches on all four sides. The sides and ends of the canvas are then raised to form side walls, and are secured by tie ropes. The walls of the canvas should be as nearly vertical as possible.

(2) It is desirable to tie the brush in separate bundles of such size that each can be conveniently moved by one man, before placing on the canvas. The bundles should be made the full length of the area to be filled, but not more than 2 feet wide and 16 inches high. To build such a bundle, stakes are driven into the ground to outline the desired size of the brush bundle. Either green or dry brush is piled between the stakes and bound with rope, marline or old telephone wire. The ends of the brush are trimmed by cutting with a machete or other cutting tool so as to provide a square end to the bundle.




Figure 10. Flotation of howitzer.

(3) A pole 10 to 12 inches in diameter, and about 14 feet long, is cut. The trails of the howitzer are locked. The firing base is unlocked and lowered until its elbows can be fitted around the center of the pole. After they have been so fitted, the muzzle is depressed until the barrel is horizontal, and the barrel and firing base are lashed to the pole (fig. 10).

(4) A sandbag ramp should be constructed to facilitate the movement of the piece into the water (fig. 11). The howitzer is moved into the water




Figure 11. Flotation of howitzer.

by hand, trail first, and the end of the trail placed on the small raft, with spades clear of the raft and projecting just beyond its edge. The large rafts are floated into position close to and parallel with the wheels, and with their centers under the pole. As the howitzer is moved into the water, the rafts are kept in the same relative position until they support the pole, and with it, the piece. When the howitzer is completely floated, it-is towed across the stream.

b. If available, a rubber boat of the five-man reconnaissance type may be used instead of the small raft. Otherwise, the arrangement is similar to the above method. Somewhat higher flotation is thus provided.

c. Ammunition and personnel must be separately crossed, utilizing brush rafts or boats, if available.

3. FLOTATION OF 1/4-TON TRUCKS-GENTLY SLOPING BANKS. A 1/4-ton truck with three men and its normal load of ammunition and equipment can be floated across the stream by the use of four small brush rafts, employing the canvas covers of ³/₄-ton or 1¹/₂-ton trucks. (See fig. 12.) Two poles, each 16 or 18 feet long, are cut. One is securely fastened with wire or rope to the front bumper of the truck so that it projects approximately equally on each side; the other is similarly fastened to the rear bumper. Two brush rafts are spotted in the water so that the truck can be driven between them. The fan belt of the truck is disconnected to avoid flooding the motor with water. The truck is then moved under its own power until the front pole rests on the center of the rafts. This will float the front end of the truck. It is then moved, under its own power, still farther into the stream until the other two brush rafts can be placed in

79

like manner under the ends of the pole fastened to the rear bumper. If the banks shelve so rapidly as to make the above method impracticable, the brush rafts may be lashed to the ends of the saplings before the vehicle is moved into the water. With the entire load floating, the truck is towed across the stream. On arrival at the opposite bank, the brush rafts are removed from the front end of the vehicle and the truck is pulled out of the stream or run out under its own power.




Figure 12. Flotation of ¹/₄-ton truck on brush raft.

4. FLOTATION OF 3/4-TON TRUCKS—GENTLY SLOPING BANKS. The 3/4-ton truck can be ferried across a stream in a manner similar to that described for the 1/4-ton truck. Brush rafts employing canvas covers of 11/2-ton or larger trucks are used, constructed as described for the flotation of the howitzer. The poles fastened to the front and rear bumpers of the truck must be somewhat longer than those used for the 1/4-ton truck, and not less than 8 inches in diameter.

5. FLOTATION OF LARGER VEHICLES. Flotation by rafts of vehicles larger than the $\frac{3}{4}$ -ton truck is usually impracticable. However, flotation of such vehicles, as well as $\frac{3}{4}$ -ton trucks, may be effected by the employment of canvas tarpaulins. Although infantry units are not equipped with tarpaulins of suitable size for this purpose, large tarpaulins, 20 feet 6 inches by 40 feet, are issued to each field artillery battalion in the division. These tarpaulins may be used to float trucks as follows:

a. A launching site is selected which provides access to the stream at a point where the drop-off is free from stumps, rocks, and roots, and deep enough under the center of a tarpaulin (placed as described in b below) to float the vehicle. Empty vehicles float with the waterline approximately 6 inches below the top of the fender. It may be necessary to deepen the stream at the launching and beaching points.

b. The tarpaulin is spread at the water's edge and dragged over the water with a few feet of one end resting on the bank. (See fig. 13.) Men should be stationed about every 3 feet around the tarpaulin to hold the edges out of the water.

c. A piece of canvas or a folded truck cover should be stretched underneath the truck from bumper to bumper to prevent U-bolts, spring shackles, and other sharp projections from tearing the tarpaulin.

d. Except with an extremely sharp drop-off, the truck should be driven onto the canvas front end first, using rear drive only. Men hold the sides and end of the tarpaulin out of the water as the truck is driven onto it. After the front wheels are afloat and the rear wheels lose traction, the tarpaulin is folded about the vehicle; the corners are tied diagonally. The tie ropes along the sides and ends of the tarpaulin are tied to convenient points on the body of the vehicle.

Caution.—If the front wheel drive is engaged, and the front wheels slip, there is danger of tearing the tarpaulin.

e. When wrapped in the tarpaulin, the truck can be pushed outward by the crew until it floats. The truck may then be towed across the stream by a truck winch or by hand.

f. Flotation of the $\frac{1}{4}$ -ton truck in the cover of a $2\frac{1}{2}$ -ton truck may be effected in a manner similar to that described above.

82




Figure 13. Flotation of 11/2-ton truck with tarpaulin.

6. AERIAL CABLE-WAYS. a. General. When the banks of a stream are high and steep, it is frequently impossible to launch or land heavy flotation equipment. For such streams and for ravines, up to widths of 200 feet, an aerial cable-way may be used to make a crossing. Ordinarily, this is prepared by attached engineers or members of battalion ammunition and pioneer platoons.

b. Equipment. The following equipment will be required:

Two 21/2- or 11/2-ton winch trucks.

Four 8-inch steel snatch blocks suitable for use on winch truck cables.

300 feet 34-inch manila rope.

Two towing chains from $2\frac{1}{2}$ - or $1\frac{1}{2}$ -ton trucks.

c. Selection of site for an aerial cable crossing. The best site for an aerial cable crossing is one in which the loads can be taken from a high bank to a low

bank, or between banks of equal height. To go from a low bank to a high bank is very difficult, and should not be attempted unless absolutely necessary. For a double-cable crossing (the kind described herewith) the site should have two large trees on each bank to support the cables. Each pair of trees should be located approximately 12 feet apart, and in such a place that the cables can be rigged directly in line with the winches on the trucks. The trees on the near bank should be not less than 30 feet and those on the far bank not less than 50 feet from the edge of the water. The farther away from the edge of the water the cables can be rigged on the far bank, the easier will be the crossing. If the center point of the cables is the point at which the equipment is to be landed, the crossing will be quickly effected and very easily controlled.

d. Safety precaution. It is possible to overload the cables. For this reason, it is essential that they be properly rigged to keep the loads within their carrying capacity. To be sure that they are properly rigged to carry loads up to 2,674 pounds (the weight of the howitzer) in double-cable crossings, allow 5 feet of slack for every 100 feet of cable. This limit is based upon a cable and winch capacity of 7,500 pounds. Slack must always be measured or estimated at the mid-point of the cables. (See fig. 14.) Additional slack in the cables will decrease the load thereon, and increase the factor of safety for the crossing. The cables must be in good condition, and free from kinks and snarls.

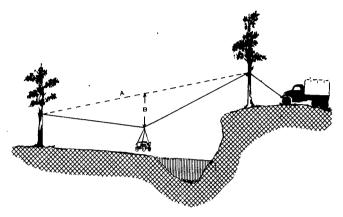


Figure 14. Method of measuring slack. Amount of slack, B, is measured or estimated at center of cable.

e. Rigging. (1) Drive the winch trucks into position so that their winch drums are in line with the cableways. Anchor both winch trucks firmly in place. Trucks can be anchored by butting them against trees, or by installing dead men or other suitable anchorages. For each cable, place a snatch block well up on the two trees on the bank of the stream where the trucks are located. These snatch blocks should be located high enough to allow for the slack required for the crossing. Place the cables through the snatch blocks, take them to the far bank and fasten them well up on the anchor trees which have been selected on that bank.

(2) To cross the $\frac{1}{4}$ -ton truck, place one snatch block on each cable. Take a pole 4 inches in diameter, 12 feet long, and notched near each end, and fasten one end to the hook of each snatch block. This is the spreader pole, and should be wired to the hooks at the notches in order to keep the blocks from sliding together. (See fig. 15.) Fasten a holdback line to the snatch blocks by tying the rope around them with a bridle. Fasten another rope in a similar manner and carry the free end to the far banks, where it is used to pull the load across the stream. A howitzer, in which the weight is distributed unevenly, will require two pairs of snatch blocks and two spreaders. With this rigging, the holdback line is fastened to the near snatch blocks and the pulling rope is fastened to the far snatch blocks. (See fig. 16.)




Figure 15. Aerial cableway showing movement of 4-ton truck by double-cable crossing.




Figure 16. Aerial crossing of howitzer.

Appendix II

DIRECTIVES FOR TACTICAL TRAINING OF CANNON COM-PANY, INFANTRY REGIMENT

1. GENERAL. a. The directives which follow are designed to assist the commander of the cannon company and his subordinates in the preparation and execution of tactical exercises in which the company will participate with the regiment as a part of its field training. The directives are based on the tactics prescribed for the company in this manual and in FM 7-40. They are to be considered as guides only, and may be expanded or modified as local situations and the particular needs of individual units may warrant. However, a cannon company will not be considered as being fully trained until it has participated in exercises covering all phases of each type of operation outlined in these directives.

b. In addition to serving as guides for the tactical training of units, the directives stress essential items which should be covered by higher commanders in testing the tactical efficiency of cannon companies.

2. PREPARATION. a. For a general discussion of the preparation of field exercises and field ma-

neuvers, see FM 21-5. The directives which follow show the definite phases of combat to be covered in each exercise. Thus, an officer drawing up an exercise need only find terrain suitable for the operation outlined in the directive. In doing so, he visits the terrain under consideration, where he makes a detailed reconnaissance by actually going over the ground and studying it from the point of view of the participants in the exercise. The location having been decided on, the officer conducting the exercise formulates a situation which will confront the unit at the beginning of its participation. He also determines the actions to be required of those elements which are to represent the enemy and the control measures and safety precautions which are essential. A unit should be told no more than would be known in similar situations in actual combat. An elaborate background of events leading up to the initial situation is unnecessary.

b. Prior to the conduct of the exercise on the ground, it should be conducted in unit schools either as a map exercise, a sand table exercise, or a tactical walk, thereby giving subordinate officers and noncommissioned officers a clear understanding of what is expected of the unit. In addition, this preliminary study of the problem will probably result in less stringent control measures during the conduct of the exercise on the ground. When the directives are being used to test the tactical efficiency of the unit, this preliminary study will not be made.

3. CONDUCT. a. For the control and conduct of field exercises and maneuvers, see FM 21-5. The

unit should be allowed to solve the problem as its leader sees fit. The officer conducting the exercises should have in mind solutions to the various situations that will confront the unit, but must not force the unit or any parts of it to follow his preconceived ideas as to what actions should be taken. Umpires may assess penalties or inject events which will cause the units to act in a suitable manner should the need arise. These control measures, however, must be logical and appropriate.

b. The umpire must strive to make the exercise as realistic as possible and to provide impressions similar to those actually experienced on the battlefield. For the duties and operations of the umpire, see FM 105-5.

4. CRITIQUE. For a discussion of the critique, which is always a part of each exercise, see FM 21-5. Critiques may be held at any stage of the exercise. The chief umpire and his assistants should make notes for use at the critique held on the ground at the conclusion of the exercise.

5. GENERAL PRINCIPLES. Ample time should be given each unit to solve its problems logically. Reconnaissance must be made and orders issued. Full use must be made of such concealment and cover as the terrain provides. If troops are permitted to rush through preparatory measures and to move freely over terrain under hostile observation, they will acquire unnatural impressions which later may be disastrous.

6. DIRECTIVES—CANNON COMPANY (see FM 7-20, 7-35, 7-40, and 100-5).

a. Route march.

Scope

A problem involving the employment of the cannon company during a route march by a regiment in one column. The regimental march order attaches one platoon to the advance guard and one to a motorized flank guard. One platoon marches with the motor echelon.

Situation to be drawn so as to require:

(1) Disposition of cannon platoon elements in relation to other elements of the regiment participating in the march.

(2) Employment and conduct of the platoon attached to the advance guard.

(3) Employment and conduct of the platoon attached to the flank guard.

(4) Employment and conduct of the platoon with the motor echelon when attacked by hostile aircraft and armored elements.

(5) Communication and liaison.

Standard

The company commander should immediately designate the personnel and vehicles to be employed for reconnaissance and liaison missions.

The platoon attached to the advance guard advances by bounds in the interval between the rear of the advance guard and the head of the main body. Its movement is supervised by the platoon sergeant. who maintains communication with the platoon leader by radiotelephone or motor messenger. The platoon leader, together with the agent corporal, radiotelephone operator. and messenger, should accompany the advance guard commander. The platoon leader is responsible for continuous reconnaissance for the selection of firing position areas, observation posts, and routes thereto, and should be assisted by a reconnaissance detail from company headquarters. His orders to the chiefs of section should be clear and concise. He should enforce march discipline. designate air-antitank

Standard

guards, and institute protective measures against air and mechanized attack. He should maintain contact with the company commander by radiotelephone or motor messenger.

Howitzers of the platoon attached to the flank guard should occupy successive positions when required to support rifle elements of the flank guard, displacing by sections, and should move in rear of trucks carrying rifle personnel during movement from one position to another. The platoon leader's duties are similar to those described for support of the advance guard.

Howitzers of the platoon with the motor element of the regiment should move near the head of the motor echelon. The platoon leader's duties are similar to those described for support of the advance guard.

Air-antitank guards should be designated by unit leaders for each vehicle. When halted on warning of an attack vehicles so equipped should promptly place caliber .50 machine guns in readiness for action. Passive measures should be effected by all personnel to include utilization of all available cover.

Scope

Standard

Fire should be delivered only on order or signal of the unit leader.

Antimechanized protection for vehicles and personnel should include use of rocket teams.

The company commander should maintain contact with the regimental commander and platoon leaders. He should utilize radio and messengers to insure continual liaison.

b. Approach march.

Scope

The regiment is assumed to be an interior unit in the advance of a larger force. Covering forces are inadequate to prevent delaying action by small hostile elements. An oral regimental order prescribes an immediate development for the approach march and assigns one cannon platoon to support the leading battalion, which is to advance on a broad front. and one platoon to furnish protection of each exterior flank of the other battalions. which are to advance respectively to the right and left rear of the leading battalion.

Standard

By clear and concise oral orders the company commander should prescribe initial positions and missions with respect to supported battalions and should inform the platoon leaders of the plan of forward movement; such plan should provide maximum coordination with regimental and battalion antitank means.

The platoon supporting the leading battalion should move forward by bounds in rear of the foot elements of the battalion, prepared for prompt employment by the battalion commander as the

Situation to be drawn so as to require:

(1) Issuance of company commander's orders to the platoons.

(2) Employment of the platoons during the approach march.

(3) Reconnaissance of the zone of advance.

(4) Communication and liaison.

Standard

situation develops. The platoons supporting each of the other battalions should advance by bounds to successive position areas, prepared to provide protection to vulnerable flanks of the rear battalions, with particular attention to supplementing their antimechanized defense.

The company commander and the platoon leaders should effect continuous reconnaissance for suitable firing positions which will permit observed fire in front or to the flanks of the most advanced foot elements for as long a period as possible.

Communication between the company commander and the platoon leaders should be regularly maintained; messengers (and radio, if radio silence is not prescribed) should be employed. The company commander should. maintain personal liaison with the regimental and battalion commanders.

c. Defense of a regimental assembly area.

Scope

A problem involving the employment of the cannon company in a daylight de-

Standard

Reconnaissance and coordination with antitank elements and supporting fires;

fense of a regimental assembly area. (This problem is a continuation of the preceding directive.)

Situation to be drawn so as to require:

(1) Recommendations of the company commander for the employment of his company in the defense of the assembly area.

(2) Movement to and ocupation of position areas.

(3) Action and orders of platoon leaders upon receipt of company order.

(4) Inspection by the company commander.

Standard

of other units should be executed by the company commander immediately upon receipt of the regimental order. His recommendations should include position areas for any cannon company elements to be employed to support the outpost, as well as for those which are to supplement the antimechanized defense of the assembly area.

The company commander should initiate movement to and occupation of position areas by messages to platoon leaders assigning approximate position areas and directing them to conduct individual reconnaissance while platoons are moving into position.

Platoon leaders should issue clear and concise orders the platoon sergeants. to chiefs of section, and personnel of the command group, and insure prompt and orderly occupation of positions. concealment of howitzers, posting of observers, replenishment of ammunition from platoon and section trucks if required, and movement of ammunition trucks and trailers to a centrally located position in a designated area, properly dispersed and concealed.

Standard

Upon arrival of the sections, the platoon leader initiates the occupation and organization of firing positions, digging of foxholes, posting of air - antitank guards, and coordination with nearby rifle elements to provide local security.

The company commander should inspect the area occupied by his units to insure complete protection to the assembly area as well as readiness to support the initial attack by the regiment.

d. Protection of night advance to line of departure, preparatory to daylight attack.

Scope

A problem involving the cannon company in protecting the advance of the regiment, at night, from an assembly area to the line of departure, preparatory to a daylight attack; the attack to be made by the regiment, as part of a larger force, against a hastily intrenched enemy. The cannon company is disposed for defense of the regimental assembly area.

Situation to be drawn so as to require:

(1) Rapid reconnaissance by the company commander

Standard

The company commander, assisted by his reconnaissance detail, should make a hasty map study, followed by a ground reconnaissance. He should select position areas which permit the occupation of defiladed and concealed firing positions and which can be reached by defiladed and concealed routes. Recommendations should be submitted promptly to the regimental commander.

Upon receipt of the regimental attack order, the company commander should com-

during daylight and submission of recommendations, prior to issuance of the regimental attack order, for the employment of the cannon company.

(2) Orders of the company commander.

(3) Movement to and occupation of position areas by platoons prior to attack, and preparation of initial firing data.

(4) Communication and liaison.

Standard

plete his plan and, from point(s) affording observation over the zone of action, promptly issue clear and concise orders assigning position areas and definite fire missions to the platoons. The company order should be issued in time to permit platoon leaders to complete their reconnaissance and obtain firing data prior to darkness.

Platoon leaders should insure: quiet and orderly movement of their platoons to the assigned position areas prior to the advance of the attacking echelon to the line of departure; concealment **a** n d camouflage; posting of observers; and establishment of telephone communication between observation posts and the platoon firing position area.

Prior to the attack, the company commander should maintain contact with his platoons by messengers. He should maintain liaison with the regimental commander, and should arrange for coordination with supporting artillery fires through S-3.

e. Daylight attack.

Scope

A problem involving the cannon company in support of the daylight attack of an interior regiment.

Situation to be based on the receipt by the regimental commander of a division order requiring the regiment at a given hour to attack a hastily intrenched enemy. Situation to begin with the. cannon company in an assem-The regimental bly area. commander has informed the officer that he howitzer employ two batplans to talions in the attacking eche-Ion.

Situation to be drawn so as to require:

(1) Rapid reconnaissance by the company commander and the submission of his recommendations prior to the issuance of the regimental attack order.

(2) Orders of the company commander to carry out the missions assigned by the regimental attack order.

(3) Execution of orders to include:

(a) Reconnaiss an c e by platoon leaders for the employment of their platoons.

(b) Orders of platoon leaders to execute missions

Standard

The company commander, by reconnaissance assisted personnel from company headquarters, should reconnoiter the regimental zone of During this reconaction. naissance, the general disposition and missions of the platoons of the cannon company should be determined. Upon the basis of his own reconnaissance and the reports of his assistants, the company commander should submit recommendations for the employment of his company at the time and place prescribed by the regimental commander.

The company commander's attack order should assign definite missions to each platoon. Platoons supporting frontline battalions may be assigned mission-type orders.

Platoon leaders should reconnoiter their zones of action and select primary, alternate, and (where necessary) supplementary positions for their platoons or sections. Observation posts and locations for platoon vehicles should also be selected.

The orders of each platoon leader should be clear and concise and should assign a

assigned in the company order.

(c) Movement of platoons from assembly area to initial firing positions.

(d) Reconnaissance to facilitate displacement to new positions.

(e) Displacement of platoons to provide continuous fire support upon capture of an objective.

(4) Ammunition supply.

(5) Communication and liaison.

Standard

firing position, a sector of fire, and a definite mission for the platoon or for each section.

Each platoon should move from the assembly area to its assigned position area under control of the platoon sergeant. Firing positions should be occupied quickly, and vehicles disposed nearby in dispersed, covered, and concealed positions.

When the attack progresses to such an extent that forward displacement becomes necessary, platoon leaders should issue tentative instructions to subordinates and precede their units to reconnoiter routes, positions, and observation posts or to meet the reconnaissance officer (or other member of a reconnaissance detail from the company command group) in order that their positions may be pointed out to them.

Platoons operating under mission-type orders should displace at the earliest practicable moment after the mission can no longer be accomplished from the positions occupied. Such displacement may be made on the initiative of platoon leaders; however, the company commander may

Standard

direct and control displacement by platoon echelon. In any case, the company commander should issue timely orders for displacement of the platoon(s) held under his immediate control.

The company commander should provide for an adequate initial supply of ammunition and for replenishment during the attack. Platoon ammunition vehicles should operate under the control of the platoon leaders. For purposes of re-supply, they should be dispatched through the company ammunition supply point to the regimental ammunition supply point. During the attack. they should displace with the rear echelon of the platoon under control of the platoon sergeant.

Contact between the company commander and his platoon leaders should be maintained by radio. Liaison between the platoons in support of infantry units and the commanders of those units should be maintained by the agent corporal of each platoon. Communication between platoon firing positions and observation posts should be effected by the use of sound-powered telephones.

f. Reorganization and continuation of the attack.

Scope

A problem involving the cannon company during a reorganization of the regiment and continuation of the attack.

Situation to be drawn so as to require:

(1) Selection and occupation of firing positions to protect the reorganization of the regiment.

(2) Reorganization of the company.

(3) Reconnaissance, orders, and occupation of firing positions to protect the regiment when the attack is resumed.

(4) Ammunition supply.

(5) Communication.

Standard

The company commander should promptly dispose his platoons to protect the reorganization of the regiment.

The company commander replace casualties should among his command group and platoon leaders, make any necessary adjustments of strength among platoons, and insure that ammunition is promptly replenished. Platoon leaders should direct the necessary reorganization of platoons, replace leaders or key men who have become casualties, and equalize the strength of sections, where necessary, by transfer among sections.

The company commander should initiate early reconnaissance for new firing position areas to protect the regiment during reorganization and to support it when the attack is resumed. After securing the regimental commander's approval, he should issue the necessary orders and insure that displacement to subsequent positions is so conducted as to maintain continuous protection for the regiment. He should make the necessary provisions for

Standard

ammunition supply during continuation of the attack. He should maintain communication with the platoons by radio-telephone and any other available means.

Platoon leaders should promptly displace their sections so as to carry out their. assigned missions. Thev should initiate an early reconnaissance for new firing positions from which to support the attacking echelon when the attack is resumed. and should issue appropriate orders. Displacement to subsequent positions is made as directed by the company commander. Platoon leaders are responsible that a sufficient amount of ammunition is available at howitzer positions for completion of fire missions.

g. Occupation of a regimental sector of a battle position in daylight.

Scope

A problem involving the cannon company during the occupation of the regimental sector of a battle position, in daylight, by a regiment which is part of a larger force.

Situation to be drawn so as to require:

Standard

Following a reconnaissance of the regimental sector of the battle position, either independently, or in company with the regimental commander as the latter may direct, and after consultation with the artillery offi-

(1) The company commander's reconnaissance and his recommendations for the employment of the cannon company in the occupation and defense of the regimental sector of the battle position; the employment to include coordination with supporting artillery, and support of the combat outpost and of counterattacks.

(2) Issuance of orders by the company commander.

(3) Reconnaissance and issuance of orders by platoon. leaders.

(4) Preparation and occupation of firing positions.

(5) Establishment of antiair-antimechanized warning system.

(6) Preparation of firing data and overlays.

(7) Installation of communication net.

(8) Ammunition supply and disposition of platoon and section vehicles.

Standard

cer, the company commander should submit recommendations to the regimental commander covering the employment of the cannon company, in support of the battle position, combat outpost and withdrawal therefrom, and in support of counterattacks.

The company commander should issue clear and concise orders, frequently 'in fragmentary form to platoon leaders in time to enable them to reconnoiter assigned position areas, issue orders, make dispositions, and prepare and occupy their firing positions.

Platoon leaders should initiate forward movement of their platoons, effect a prompt reconnaissance of position areas, issue orders, and commence the work of preparing and occupying the firing positions. Emplacements, foxholes, and ammunition pits should be dug and camouflaged.

Provision should be made to insure prompt relay of any antiair-antimechanized warning to all elements of the company by proper utilization of available means of communication.

Standard

Platoon leaders should begin the preparation of firing data immediately. They should check this data as soon as time permits. Platoon leaders should also prepare overlays for their platoons. These overlays should be combined by the company commander to show the fire plan of the company.

The company commander should establish a communication net connecting the three platoons with the company command and observation posts. He should maintain contact with the regimental commander and artillery commander.

The company commander should select and establish a company ammunition supplypoint, and provide personnel for its operation. After the delivery of the prescribed amount of ammunition on the position, platoon ammunition vehicles should be released to regimental control. Section prime movers should remain near the position area and be concealed and camouflaged.

h. Occupation of a regimental sector of a battle position at night.

Scope

A problem involving the cannon company during the occupation of the regimental sector of a battle position, at night, by a regiment which is part of a larger force.

Situation to be drawn so as to require:

(1) Daylight reconnaissance by the company commander, and his recommendations for the employment of the cannon company coordinated with the artillery fire plan, in the occupation and defense of the regimental sector of the battle position, all to be accomplished during darkness.

(2) Orders of the company commander issued prior to darkness, and before contact with the enemy has become imminent.

(3) Daylight reconnaissance, and preparation of firing data by platoon leaders.

(4) Platoon leader's orders. Daylight reconnaissance by chiefs of section. Marking of routes and primary, supplementary, and alternate positions for quick recognition at night.

Standard

The company commander should make a thorough daylight reconnaissance of the regimental sector of the battle position, either independently or in company with the regimental commander 88 the latter may direct. He should employ personnel from his command group to assist in this reconnaissance. He also consults with the artillery commander. Upon completion of the reconnaissance, he should submit recommendations as outlined in the preceding directive.

The company commander should issue clear, concise orders to platoon leaders at the earliest practicable moment following the issuance of the regimental order. Orders should be fragmentary whenever essential to permit platoon leaders time for daylight reconnaissance and other necessary preparations.

Platoon leaders should reconnoiter assigned position areas, and select firing positions and observation posts. They should issue orders in time to permit chiefs of section to reconnoiter and mark

(5) Movement to and preparation and occupation of positions during hours of darkness.

(6) Establishment of antiair-antimechanized warning system.

(7) Security against local attack.

(8) Installation of communication net.

(9) Ammunition supply and disposition of platoon and section vehicles.

(10) Readiness to meet an attack by daylight.

Standard

the exact positions to be occupied. Necessary firing data should be prepared during the hours of daylight.

All routes and firing positions should be marked and guides familiarized there-. with prior to darkness.

The movement to and preparation and occupation of positions should be conducted quietly and without lights and in strict compliance with any other measures for secrecy prescribed by the regimental commander. All positions should he reached without confusion or loss of time. Work on observation posts. emplacements, ammunition pits, and foxholes should be so organized as to accomplish the maximum development the position in the time available. Provision should be made to insure prompt relay of antiair - antimechanized warning to all elements by proper utilization of available means of communication.

Plans should be made to secure weapons, vehicles, and installations against local attack by hostile elements.

A communication net connecting the three platoons with the company command

Standard

and observation posts should be installed. Radio silence, if prescribed, should be enforced. Communication should be maintained with the regimental commander and the artillery commander.

Provisions for ammunition supply and disposition of platoon and section vehicles should be similar to those prescribed in the preceding directive.

By personal inspection, the company commander should supervise the carrying out of his orders and insure that all elements of the company are ready to meet an attack by daylight.

i. Conduct of the defense.

Scope

Scone

A problem involving the conduct of a cannon company in the defense by the regiment of an interior sector of the battle position.

Situation to be drawn so as to require:

(1) Action during air attack.

(2) Action during artillery bombardment.

(3) Action against tank attack.

Standard

Each cannon unit should rely chiefly on passive antiaircraft measures for its own security. Concealment and camouflage should be used extensively to prevent detection and attack by enemy aircraft. When a cannon unit is actually attacked from the air, the hostile aircraft should be met by the controlled fires of all available small caliber weapons.

(4) Action against attack by foot troops.

(5) Action in defense of the main line of resistance.

(6) Action in support of counterattack by-

(a) Front-line battalión.

(b) Regimental reserve.

Standard

During an artillery bombardment, personnel should take cover, but should be prepared to resume their activities upon cessation of the hostile artillery fire.

During an enemy tank attack, cannon units should be employed to destroy or neutralize any weapons which are supporting the advancing tanks. When tanks are disabled or temporarily halted, or when they threaten to overrun howitzer positions, they become suitable targets for cannon units. Antimechanized defense of firing positions should be supplemented by the use of rifle grenades and antitank rockets.

During an attack of the defensive position by foot troops, cannon units should engage targets of opportunity which are not being effectively engaged by other supporting weapons. They should also be prepared to deliver concentrations of fire, on call, from prepared data on predetermined localities.

In case the enemy makes a close approach or threatens to break through the main line of resistance, cannon units should be prepared to deliver concentrations of fire in any gaps which may exist

Standard

or occur in the prepared close defensive fires of 81-mm mortars and supporting artillery.

At least one platoon should support a counterattack by the reserve company of a battalion, and all three platoons should support a counterattack by the reserve battalion of a regiment.

j. Night withdrawal.

Scope

A problem involving the cannon company in a night withdrawal by an interior regiment of a larger force, from a defensive position to a new defensive position located several miles to the rear.

The regimental warning order prescribes the location of the company assembly area. During the withdrawal one cannon platoon is attached to the battalion acting as a covering force. The other two platoons are attached to the withdrawing battalions. Platoons are to revert to company control when they reach the vicinity of the company assembly area.

Standard

Upon receipt of the regimental warning order. the company commander should promptly dispatch the reconnaissance officer and other selected personnel to reconnoiter the routes of withdrawal, the company assembly area and position areas within the rear defensive position. Platoon leaders should also dispatch personnel to reconnoiter routes to the company assembly area. Rearward reconnaissance should be delegated, since the company commander and platoon leaders must remain within their units during the defensive battle.

Situation to be drawn so as to require:

(1) Daylight reconnaissance of routes of withdrawal, the company assembly area, and position areas within the rear defensive position.

(2) Recommendations by the company commander for the employment of the company in support of the regiment in the rear defensive position.

(3) Issuance of the company order.

(4) Execution of the withdrawal by the company, less elements attached to the covering force.

(5) Execution of the withdrawal by cannon elements attached to the covering force.

(6) Resumption of control by company commander.

(7) Preparation and occupation of firing positions in the rear position areas before daylight.

Standard

The company commander should be prepared to make tentative recommendations, as a result of a map study or of his familiarity with the terrain, for the employment of the company in the rear defensive position, without waiting for reports from reconnaissance personnel.

The order of the company commander should be issued in time to permit daylight reconnaissance for the night withdrawal.

Elements of the company attached to battalions for withdrawal should withdraw as directed by the commanders of those battalions.

Elements of the company attached to the covering force should withdraw as directed by the commander of that force.

The company commander should regain control of all elements of his company in the company assembly area.

Further movement to the rear should be executed as directed by the regimental commander. In the rear area, the company should be met by reconnaissance personnel and guided to previously reconnoitered and marked position areas. Firing positions selected by the reconnaissance

Standard

officer are indicated to the company commander for his approval.

Firing positions should be prepared and occupied as prescribed in the directive covering the occupation of a battle position at night.

Provisión should be made for replenishment of ammunition for all elements of the company.

k. Daylight withdrawal.

Scope

A problem involving the cannon company in a daylight withdrawal by an interior regiment.

The entire battle position is under severe hostile pressure, and a counterattack by the reserve battalion has been unsuccessful. The regiment has been ordered to withdraw to a new defensive position several miles to the rear under the protection of a regimental covering force.

One battalion has been designated as the regimental covering force and two cannon platoons have been attached thereto. The third cannon platoon has been attached during the withdrawal to the battalion which it was

Standard

Prior to the withdrawal, reconnaissance should be made of zones of withdrawal, phase lines. and position areas within the regimental sector of the new defensive posi-This reconnaissance tion. should be delegated, since the company commanders and platoon leaders must remain with their units during the defensive battle.

The cannon platoons attached to the covering force should withdraw as directed by the commander of that force. During the withdrawal they should be constantly prepared to go into action. In the withdrawal, advantageous intermediate firing positions should be occupied to

supporting prior to the withdrawal.

Situation to be drawn so as to require:

(1) Reconnaissance of zones of withdrawal, phase hnes, and position areas within the regimental sector of the new defensive position.

(2) Execution of the withdrawal by cannon elements attached to a unit (battalion) of the withdrawing force.

(3) Execution of the withdrawal by cannon elements attached to the regimental covering force.

(4) Preparation and occupation of new firing positions.

(5) Ammunition supply.

Standard

slow down the hostile advance by maximum effective fires and to cover barriers and demolitions. Further withdrawals should be initiated before howitzers become closely engaged.

The third cannon platoon withdraws as directed by the commander of the battalion to which attached.

Upon arrival at the new defensive position, all cannon elements should revert to company control. They should be met and guided to the new position areas selected by the reconnaissance detail. Firing positions should be prepared and occupied without delay.

An adequate supply of ammunition should be insured for the cannon platoons attached to the covering force. Surplus stocks from other elements should be transferred to such platoons. An amount of ammunition sufficient for estimated needs should be placed on the rear position for the use of the withdrawing platoons when they reach this position.

l. Delaying action.

Scope

A problem involving the cannon company of a reinforced infantry regiment engaged in delaying action on successive positions. The situation to be drawn with the regiment conducting an independent delaying action as a general covering force for a larger unit, and required to arrive at the first delaying position approximately one hour before the enemy can make contact.

Situation to be drawn so as to require:

(1) Reconnaissance by the company commander and his recommendations for the employment of the company on the first delaying position.

(2) Reconnaissance for covered routes of withdrawal and intermediate delaying positions.

(3) Employment of cannon company elements, protected by riflemen, on the first delaying position and on intermediate and successive delaying positions.

(4) Ammunition supply.

Standard

The company commander should make a hasty reconnaissance and submit to the regimental commander a plan for the employment of the cannon company.

This plan should provide for the attachment of cannon elements (platoons or sections) to designated rifle units. Primary position areas affording the possibility of long rang fire and supplementary position areas providing protection of the flanks, and covered routes of withdrawal should be selected.

Both company and platoon reconnaissance personnel should initiate early reconnaissance for routes of withdrawal and intermediate delaying positions.

Elements of the company attached to subordinate units of the regiment should operate as directed by the commanders of those units. They should open fire at maximum effective ranges.

In the withdrawal to successive firing positions, cannon company weapons, protected by riflemen, should be left at advantageous intermediate firing positions to

Standard

slow down the hostile advance and to cover barriers and demolitions. They should initiate withdrawal before becoming closely engaged. During movement between firing positions, cannon elements should be constantly prepared to go into action.

Ammunition should be kept mobile; a sufficient amount for estimated needs only should be placed at firing positions. Platoon sergeants should supervise the resupply of ammunition if resupply is required. The platoon ammunition truck should be used to effect replenishment to the sections, and the chiefs of section notified of its location.

m. Attack in woods.

Scope

A problem involving the cannon company of an interior regiment in an attack in woods. Two battalions are to be employed in the attacking echelon.

Situation to be drawn so as to require:

(1) Reconnaissance and recommendations for the disposition and employment of

Standard

The company commander, assisted by reconnaissance personnel, should reconnoiter the zone of action and submit recommendations for the disposition and employment of elements of the company during the initial stage of the attack. Depending upon the difficulties of control, cannon elements may be

the cannon company during the initial stage of the attack.

(2) Selection and occupation of firing positions.

(3) Forward reconnaissance during attack through woods.

(4) Displacement to forward positions.

Standard

placed in support of, or attached to, designated rifle units.

Firing positions which afford mask clearance or permit firing across clearings or along roads or trails should be selected and occupied. Observers may be posted in forward observers. trees: equipped with radiotelephones (if available), may move with leading rifle units. The company commander should request that rifle units furnish necessary local security. both during movement and when in firing positions.

During the course of the attack, forward reconnaissance by selected personnel should be continuous in order to select new firing positions for cannon elements.

Firing positions to cover reorganization and exit from the woods should be as far within the woods as the requirements for firing positions permit. Elements should be prepared for rapid displacement to new firing positions outside of the woods as soon as such positions become available.

n. Attack of a town.

Scope

A problem involving the cannon company of a regiment in an attack of a town of considerable size extending across most of the regimental zone of action.

Situation to be drawn so as to require:

(1) Reconnaissance and recommendations for the employment of the cannon company during the attack of the near edge of the town.

(2) Occupation of initial firing positions and execution of fires against hostile weapons emplaced in the near outskirts of the town.

(3) Conduct of the attack during the advance through the town.

(4) Reconnaissance and selection of positions supporting the exit of the attacking echelon from the town and for protection of the flanks of the regiment against counterattack.

Standard

The company commander. assisted by reconnaissance personnel, should reconnoiter the zone of action and submit recommendations for the employment of the cannon company during the initial and subsequent phases of the attack. Platoons should either be attached to battalions of the attacking echelon or maximum control delegated to platoon leaders through the issuance of mission-type orders.

Initial firing positions should be occupied as in any attack situation. During the initial phase of the attack, cannon elements should closely support the attacking echelon by fires against the edge of the built-up area of the town, predetermined key points of the enemy defenses within the area, and targets of opportunity.

After the lifting of the initial fires, cannon elements should be prepared to displace promptly in order to furnish close support to the attacking echelon.

During the advance through the town, cannon elements should provide powerful fire support by the use

Standard

of direct fires against emplaced enemy weapons and strongly fortified buildings. Howitzers should take advantage of cover provided by buildings, side streets, and debris. Fields of fire and observation should be obtained along streets or across open a reas such as parks or squares. Local security should be furnished by rifle troops, both during movement and when in firing positions.

Reconnaissance personnel should closely follow the attacking echelon and select positions from which fire can be delivered to cover the exits from the town and to provide protection for the flanks of the regiment against counterattack.

o. Defense of a town.

Scope

A problem involving the cannon company in the defense of a town seized by a regiment which is unable to make further advance. An enemy counterattack, supported by tanks, is expected.

Situation to be drawn so as to require:

(1) Further reconnaissance and recommendations

615506 O-44---4

Standard

The reconnaissance by the company commander should be rapid but thorough. Recommendations for the employment of the company may include the attachment of one or more platoons to rifle battalions. The fire plan for platoons retained under company control should provide for the coordination of pre-

by the company commander to support the regiment in defense of the town.

(2) Timely orders to platoon leaders; orders of platoon leaders to chiefs of section.

(3) Occupation of cover positions which will permit rapid movement to firing positions from which assigned fire missions may be accomplished; preparation of firing data.

(4) Ammunition supply.

(5) Communication and liaison.

(6) Execution of fires in the conduct of the defense.

Standard

pared fires with those of supporting weapons.

The company commander's orders to leaders of platoons retained under company control should be detailed and complete but may be issued in fragmentary form. They should direct the selection of firing positions from which fires can be delivered to cover such likely avenues of approach toward the town as are not covered by fires of battalions or supporting artillerv: positions affording fields of fire covering thoroughfares and key points within the town; and supplementary positions covering the flanks and rear approaches to the town. Prime movers should be held in covered positions near the howitzers and routes between. positions reconnoitered and cleared.

Orders of platoon leaders to chiefs of section should be clear and concise and should include instructions for the delivery of prepared defensive fires; engagement of targets of opportunity, including enemy tanks; and close-in defense of weapons and vehicles.

The company commander and platoon leaders should supervise the preparation and

Standard

occupation of positions to insure proper use of cover and concealment.

Ammunition should be placed at firing positions and replenished as soon as necessary. Arrangements should be made for hand-carrying ammunition if streets are blocked.

The company commander should insure communication with all elements of the company. Platoon leaders should insure communication within platoons. Liaison between cannon units and supported infantry units should be established and maintained by platoon and company command group personnel.

Observers and unit leaders should exercise the highest degree of initiative in fire control and the prompt delivery of fires against hostile supporting weapons. Thev should be prepared to deliver concentrations of fire, on call. to supplement the close-defensive fires of other supporting weapons. If the enemy succeeds in penetrating the town, the howitzers should deliver direct fire against hostile supporting weapons from openings firing in buildings or from behind

Standard

piles of debris. Upon completion of such a mission, a howitzer is moved into a cover position or to another firing position.

Particular attention should also be devoted to the flanks to interdict enemy attempts to envelop or by-pass the town.

p. Attack of a river line.

Scope

A problem involving the cannon company of an interior regiment in a dawn attack of a river line, the far side of which is strongly held by the enemy. All preparations to be completed during daylight of the previous day.

Situation to be drawn so as to require:

(1) Initial preparations, including reconnaissance by the company commander and his recommendations for the employment of the company.

(2) Orders of the company commander.

(3) Movement to and occupation of selected positions.

(4) Delivery of supporting fires during the attack.

(5) Displacement across the river.

(6) Ammunition supply.

Standard

The company commander. accompanied by reconnaissance personnel and all platoon leaders, should make a detailed daylight reconnais-This reconnaissance sance. should include the selection of position areas from which all principal crossings can be covered: the determination of target areas for each platoon which is to support the initial crossing; the selection of favorable observation posts; selection of crossing points for platoons which must make the crossing by rafts: selection of assembly areas on both sides of the stream: and the reconnaissance and marking of routes from the rear area to the final assembly area or position areas. The company

120

Standard

commander should then submit to the regimental commander his recommendations for the employment of the company. The wide crossing front of a regiment will freeffective quently preclude control by the company commander; when this is the case platoons may be issued mission-type orders or attached to leading battalions. At least one platoon should be placed in support of the regiment as a whole throughout the crossing.

Upon receipt of the regimental order, the company commander should issue his detailed attack order. He should make an inspection to determine that all necessary preparations have been completed.

Howitzers should be moved into firing positions immediately prior to the hour of attack, but should not fire until the attack is discovered, and then only upon appropriate targets. The necessity for complete secrecy and the wide front which must be covered usually require that the howitzers be fired initially by indirect laying.

During the attack, cannon elements should be prepared to engage any enemy heavy

Standard

weapons which are firing on friendly troops crossing the river.

Reconnaisance elements should cross with the attack-Howitzers. ing echelon. whether the platoons are supporting or attached to leading battalions, should he transported across the stream as soon as the attacking echelon has seized the first objective. Cannon elements should be crossed by platoon or section echelon in order that one or more howitzers may be able to cover the advance at all times. The platoon(s) furnishing support to the regiment as a whole should be the last to cross.

Cannon elements should provide close support to the advancing infantry units during the advance to the second objective. If attached to infantry units, they should remain attached until the second objective is captured.

Howitzers should have full organic loads of ammunition on the prime movers. Provision for early replenishment should be made.

q. Defense of a river line.

Scope

A problem involving the cannon company of an interior regiment on a wide frontage in defense of a river line. The situation to be drawn with the near bank of the river lightly held by outguards. The bulk of each front-line battalion is held mobile, prepared to occupy previously prepared positions to block the most likely crossing points or to counterattack in order to deny the enemy a foothold on the near bank. The regimental reserve is held mobile, prepared to counterattack promptly eiect to hostile forces which succeed in establishing themselves on the near bank.

Situation to be drawn so as to require:

(1) Reconnaissance by company commander and platoon leaders.

(2) Disposition of cannon platoons.

(3) Execution of fires in support of the defense.

(4) Communication.

Standard

The company commander and platoon leaders should. make a detailed reconnaissance of fords or other likely points for enemy crossings in order to determine suitahle firing positions from which to cover these points. The reconnaissance should include supplementary positions and routes thereto, in order that all elements of the company may promptly deliver concentrations of fire on any points where enemy crossings may be attempted.

One cannon platoon should be placed in support of each front-line battalion, and one in support of the regimental reserve. Wherever possible, fire support by cannon elements should be delivered from initial primary firing positions; however, all elements should be prepared for immediate displacement to supplementary firing positions.

If a counterattack is launched by the reserve of a battalion, it should be supported by the cannon platoon furnishing close support for that battalion.

If the enemy threatens to gain a foothold on the near

Standard

bank, and a counterattack by the regimental reserve is executed, the cannon platoon supporting the regimental reserve should provide fire support for the counterattack; other cannon elements should assist in such support when possible.

Telephone and radiotelephone communication should be provided. The communication system should insure the rapid dissemination of information and transmission of orders in order to permit the greatest possible flexibility of fires in the defense.

r. Attack of a fortified position.

Scope

A problem involving the cannon company in an attack of a fortified position. The company commander has been informed of the enemy dispositions and installations, and of the fire plan of supporting artillery. Large scale photomaps are available.

Situation to be drawn so as to require:

(1) Reconnaissance by the company commander and recommendations for the employment of the cannon company.

Standard

The company commander should make a thorough ground reconnaissance supplemented by a careful study and interpretation of available photomaps. His recommendations should provide for coordination of howitzer fires with those of other supporting weapons within the regiment and with the supporting artillery. One or more platoons may either furnish close support or be attached to assault battalions. ~

Orders to platoon leaders should be clear and detailed.

(2) Orders of the company commander.

(3) Occupation of firing positions and execution of initial fires against designated targets.

(4) Communication and liaison.

Standard

Definite missions should be assigned to those platoons. employed in close support of assault battalions. Orders. should be issued in time to permit platoon leaders to reconnoiter prior to the selection and occupation of initial firing positions.

Platoon leaders should assign specific initial missions to each section and should provide for a maximum of control of the fires of their platoons. Initial firing positions should be sufficiently distant from the nearest enemy position to prevent discovery during preparation and occupation of the positions.

Movements to firing positions should be made under cover of darkness, smoke, fog, or artillery fires; the positions should be prepared before occupation, if possible.

Direct fire should be employed against specifically designated defensive works, and lifted as soon as the attacking infantry is ready to assault the target upon which a howitzer is firing. Howitzers should be displaced forward as needed and as the situation permits.

All means of communication should be employed to

¢,

Standard

insure effective coordination and the prompt opening or lifting of fires on signal or request. Cannon unit leaders should be continually prepared to engage unexpected targets which endanger the success of the attack.

INDEX

Paragraphs	Page
Action in case of air attack	21, 58
A 4 4 4 4 1 1 4	21, 58
Administration group	41
Agent corporal	7. 41
Aid men, company	38-40
Aid station	38-40
Air attack, action in case of	21. 58
Airborne operations, defense against	21, 08 74
Ammunition:	/4
Handler 2	7
Supply1, 5, 18, 19, 21, 34, 38, 40, 44, 45	1, 13, 30,
	31, 46,
	50, 54 ,
	60, 61
Supply point. (See Supply Point.)	
Antiaircraft-antimechanized warning system	20
Antimechanized defense	14, 22,
	23, 46,
	64
Antitank guns, enemy, destruction of. (See also	
Targets.)	46
Antitank officer	14, 64
Approach march	45
Armament	10
Armorer-artificer 1	1
Army ammunition supply point	31
Artillery:	
Commander	14, 65
Fires	14, 16,
	46, 55,
	57, 60, ·
	64, 65
Liaison officer	50

Parag	raphs	Page
Mechanic	1	1
Assault battalion, reinforcing	41, 44	55, 60
Assembly area	33	46
Assignment of missions	8,9	16, 17
Attachment of cannon elements	41, 45 1	6, 41, 46,
		50-55,
		61
Attack:		
Conduct of	37	49
Employment in the	34-37	46-49
Fires	36	47
In establishing a beachhead	44	60
In woods	38	50
Of a fortified position	41	55
Of a river line	40	54
Of towns	39	52
Raids	42	57
Battalion, front line or leading,		
support of	48, 57	45, 49 ,
		52-55,
		60, 65,
		73
Beachhead, employment in establishment of.		
(See Attack.)		
Bivouac outpost, attachment to	31	44
Bugler	1	1
Camouflage	17	.28
Cannoneers	2	7
Capabilities of weapons	6	14
Carbine	3	10
Characteristics of weapons	6	14
Class I, II, III, and IV supply	20	31
Class V supply	21	31

Parag	rap hs	Page
Close support	56, 57	14, 17, 46, 49, 52-55, 61-64, 72, 73
Command group	1	1
Command post1,	11, 21	1, 18, 31
Communication, maintenance of	41, 49	1, 41, 47,
1		55,65
Means of2, 3, 5, 12, 27, 28,	36, 37	7, 10, 13,
		20, 41,
		47, 49
Sergeant	1, 27	1, 41
Company aid men	24	39
Company ammunition supply point. (See Ammunition.)		
Company clerk	1	1
Company commander, duties of	1	1
Company headquarters	1	1
Concealment. (See Cover and concealment.)		
Conduct of the defense	49	65
Concentrations	36, 47	47,64
Cooks	1	1
Counterattack	49	65
Cover and concealment16,	17, 36	23, 28 ,
		4 7
Covering force	51-53	69-70
Support of	83	46
Daylight withdrawal	52	69
Defense:		
Air-borne operations		•-
Ammunition supply		31
Antiaircraft		21, 23
Antimechanized		22, 23
Attachment of cannon elements		16
Bivouac		44
Camouflage	17	28

129

Parag	raphs	Page
Close-in defense	, 55, 58	10, 50, 52, 70, 72, 74
Close support	. 56. 57	14, 17,
	,,	61-64.
		72, 73
Combat outpost, support of	49	65
Conduct of	49	65
Counterattack, support of	. 49	65
Delaying action	54	70
Distribution of cannon elements	48	65
Fire control	9,48	17,65
Fires	. 46-49	63-65
Front-line battalion, support of	47, 48	64, 65
Missions	47	64
Retrograde movements	50-53	68-70
River line	57	73
Tactics	46-60	63-75
Targets	49	65
Towns and villages	56	72
Withdrawal	51, 52	69
Woods	. 55	72
Delaying action	54	70
Desert operations	. 43	58
Directives, training	ndix II	88
Displacement	, 37-39	1, 49-52
Distributing point, ammunition. (See Ammunition.)		
Distribution of cannon elements	48	65
Emplacements	16	23
Equipment	4	13
Evacuation	22-26	38-40
Expedients, stream crossingApp	endix I	76
Fire(s):		
Defensive	, 46-49	22,
		63-65
Offensive	34-45	46-61

130

Paragraphs	Page
Sector of	17. 65
Supporting	49, 64
Fire control	17, 50
Fire position areas	1, 18, 42,
	47, 50,
·	57, 61
First sergeant1	1
Flank guard	42
Food. (See Class I Supply.)	
Fortified position, attack of 41	55
Grenade, antitank	10
Guard:	
Advance	41
Flank	42
Rear	43
Individual protection	23
Instrument operator	7
Kitchen and baggage train	13
Liaison. (See also Communication.)	1, 49,
	60, 65
Litter bearers	89
Machine gun, caliber .50, antiaircraft	10
Marches: (See also advance, flank, and rear guards.)	
Approach	45.
Route	41
Mechanics:	
Automobile 1	1
Artillery	7
Medical service	38-40
Mess. (See Class I Supply.)	_
Mess sergeant 1	1
Message center 1	1
Messengers. (See also communication.)	1, 7, 41
Missions	14-17,
No. And Annual and Annual A	55, 64
Mission-type orders 10,40	17, 54

Parag	raphs	Page
Motor vehicles	5	13
Mountain operations	45	61
Night withdrawal	51	69
Offensive combat	32-45	45-61
Observation posts1.	36-45	1, 47-61
Orders	25,40	17, 40,
		54
Organic vehicles	5	13
Outposts, support of	49	65
Platoon:		
Ammunition point. (See ammunition.)		
Composition	2	7
Leader	37, 44	17-18,
		41, 49,
		6 0
Location of position areas. (See also fire po-		
sition areas.)	38, 45	47, 50,
		61
Missions	9,44	17, 60
Sergeant	2	7
Positions, firing. (See fire position areas.)	•	
Preparatory fires	34	46
Protective fires	46	63
Radiotelephone operators	1, 28	1, 41
Raids	42	57
Rations. (See Class I Supply.)		
Rear guard	30	43
Reconnaissance1, 11, 28, 35, 37, 40,	44, 45	1, 18,
		41, 47,
		49, 54,
•		60, 61
Reconnaissance officer1,	27, 37	1, 41, 49
Reconnaissance sergeant	1	1
Retirement	53	70
Retrograde movements	50-54	
Rifle, U.S., caliber .30, M1	3	10

Paragraphs	Page
Rifle grenades	10
River line:	
Attack	54
Defense	73
Rocket, antitank 2.36 inch	10, 23
Route march	41
Sanitation	40
Second-in-command. (See reconnaissance officer.)	,
Section, chief of	7
Sectors of fire	17,65
Security. (See antiaircraft-antimechanized warning	
system and close-in defense.)	
Signal communication:	
Communication sergeant	1
Equipment and agencies2-5, 12, 27, 28	7-13
	20, 41
Message center 1	1
Messenger. (See messengers.)	
Pyrotechnic devices (signals)	10
Signals, warning	20
Stream crossing expedients	76
Supporting fire. (See also close support.)	49, 64
Supply:	,
Ammunition	31
Class I, II, III, and IV	31
Class V	31
Means	30
Point. ammunition.	•••
Army	31
Company	1, 18, 31
Regimental	1. 31
Pyrotechnics. (See Class V Supply.)	.,
Rations. (See Class I Supply.)	
Responsibility for	30
Supply sergeant	1
Tactical employment of cannon company	14-17

133

Parage	raphs	Page
Attack	32-45	45-61
Defense	46-60	63-75
Tanks, defense against. (See antimechanized de- fense.)		
Targets. (See also missions.)	42, 47	14, 22,
		46, 49,
		52, 57,
· · ·		64
Towns (villages):		
Attack	39	52
Defense	56	72
Train bivouac	5	13
Training directivesAppen	dix II	88
Transportation sergeant	1	1
Transport. (See motor vehicles.)		
Truck driver	1	1
Warning system	12	20
Weapons. (See armament.)		
Withdrawal:		
. Day	52	69
Night	51	69
Woods:		
Attack	38	50
Defense	55	72